


# Performance Parameters

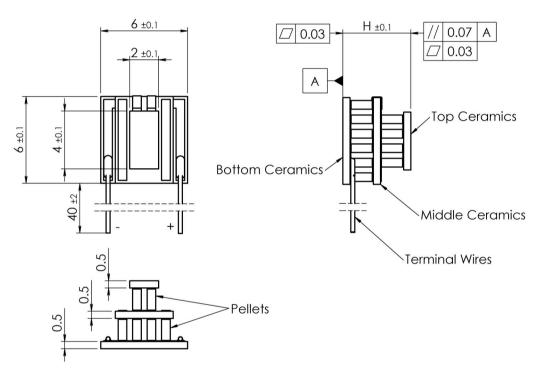
#### 2MC06-015-XX

Туре	ΔT <sub>max</sub> K	Q <sub>max</sub> W	I <sub>max</sub> A	U <sub>max</sub> V	AC R Ohm	H mm
2MC06-015-xx (N=15)						
2MC06-015-03	93	1.63	4.2	1.4	0.27	2.3
2MC06-015-05	95	1.05	2.7		0.42	2.7
2MC06-015-08	97	0.68	1.7		0.66	3.3
2MC06-015-10	97	0.55	1.4		0.82	3.7
2MC06-015-12	97	0.46	1.2		0.98	4.1
2MC06-015-15	97	0.37	1.0		1.22	4.7



Performance data are given for 300K, vacuum

#### Dimensions



# Manufacturing options

#### A. TEC Assembly:

- \* 1. Solder SnSb (T<sub>melt</sub>=230°C)
  2. Solder AuSn (T<sub>melt</sub>=280°C)
- **B. Ceramics:**
- \* 1.Pure Al<sub>2</sub>O<sub>3</sub>(100%)
  2.Alumina (Al<sub>2</sub>O<sub>3</sub>- 96%)
  3.Aluminum Nitride (AlN)
- \* used by default

#### C. Ceramics Surface Options:

- 1. Blank ceramics (not metallized)
- 2. Metallized (Au plating)
- 3. Metallized and pre-tinned with:
  - 3.1 Solder 117 (In-Sn, T<sub>melt</sub> =117°C)
  - 3.2 Solder 138 (Sn-Bi, T<sub>melt</sub> = 138°C)
  - 3.3 Solder 143 (In-Ag, T<sub>melt</sub> = 143°C)
  - 3.4 Solder 157 (In, T<sub>melt</sub> = 157°C)
  - 3.5 Solder 183 (Pb-Sn, T<sub>melt</sub> =183°C)
- 3.6 Optional (specified by Customer)

#### D. Thermistor (optional)

Can be mounted to cold side ceramics edge. Calibration is available by request.

#### E. Terminal contacts

- 1. Blank, tinned Copper
- 2. Insulated Wires
- 3. Insulated, color coded

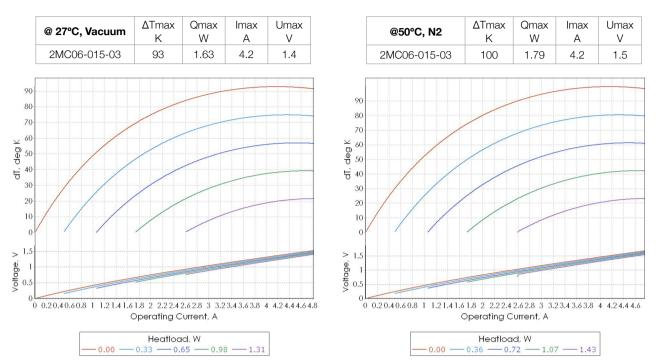
46 Warshavskoe shosse. Moscow 115230 Russia, ph: +7-499-678-2082, fax: +7-499-678-2083, web: www.rmtltd.ru

Copyright 2012. RMT Ltd. The design and specifications of products can be changed by RMT Ltd without notice.

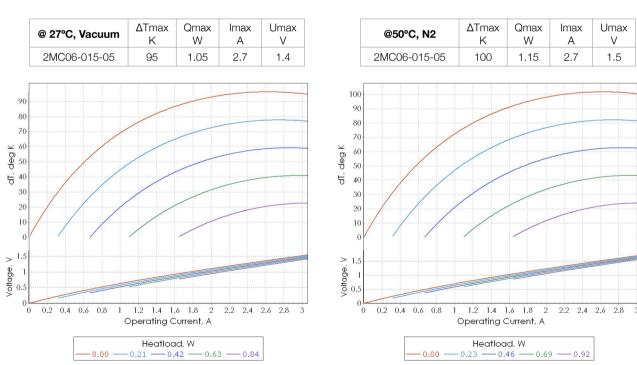


Performance Data

2MC06-015-03



**Note**: Performance data is specified for optimal optimal conditions (TEC hot side is stabilized at ambient temperature). Heatsink thermal resistance is not included into estimations. Use TECCad Software for estimations under different conditions.



Performance Data

- 2MC06-015-<u>05</u>

**Note**: Performance data is specified at optimal optimal conditions (TEC hot side is stabilized at ambient temperature). Any heatsink thermal resistance is not included into estimations. Use TECCad Software for estimations under different conditions.

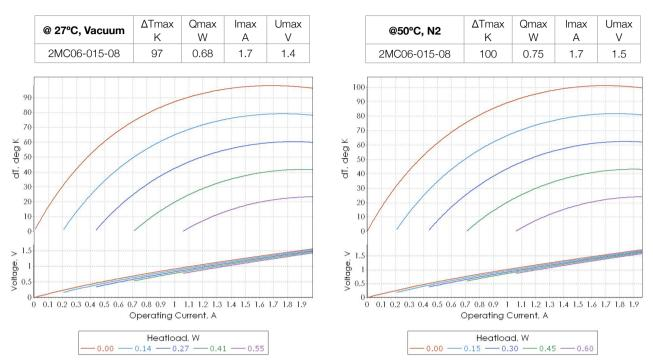
46 Warshavskoe shosse. Moscow 115230 Russia, ph: +7-499-678-2082, fax: +7-499-678-2083, web: www.rmtltd.ru

Copyright 2012. RMT Ltd. The design and specifications of products can be changed by RMT Ltd without notice.

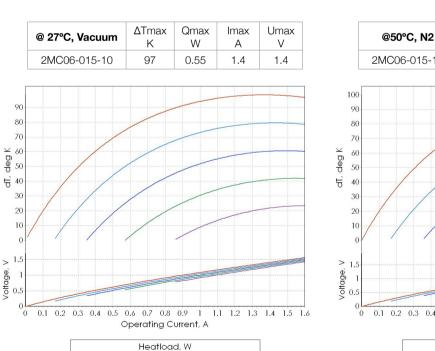


Performance Data

2MC06-015-08



**Note**: Performance data is specified for optimal optimal conditions (TEC hot side is stabilized at ambient temperature). Heatsink thermal resistance is not included into estimations. Use TECCad Software for estimations under different conditions.



- 0.33 -

0.44

#### Performance Data

0.00

0.11

- 0.22 -

#### - 2MC06-015-<u>10</u>

Imax

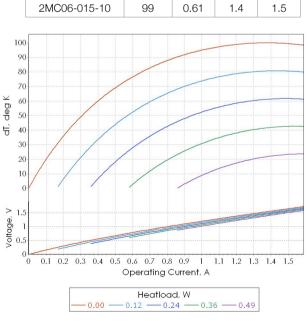
А

Umax

V

Qmax

W



ΔTmax

Κ

**Note**: Performance data is specified for optimal optimal conditions (TEC hot side is stabilized at ambient temperature). Heatsink thermal resistance is not included into estimations. Use TECCad Software for estimations under different conditions.

46 Warshavskoe shosse. Moscow 115230 Russia, ph: +7-499-678-2082, fax: +7-499-678-2083, web: www.rmtltd.ru

Copyright 2012. RMT Ltd. The design and specifications of products can be changed by RMT Ltd without notice.

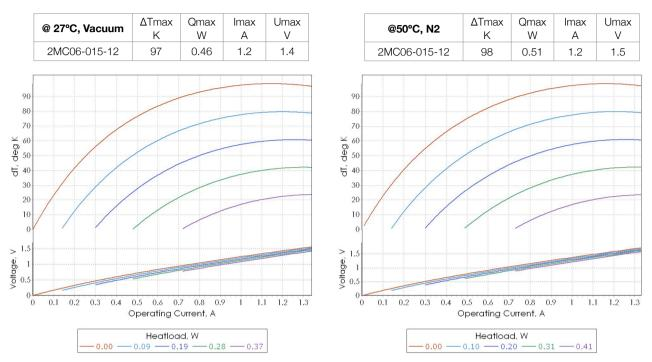


Performance Data

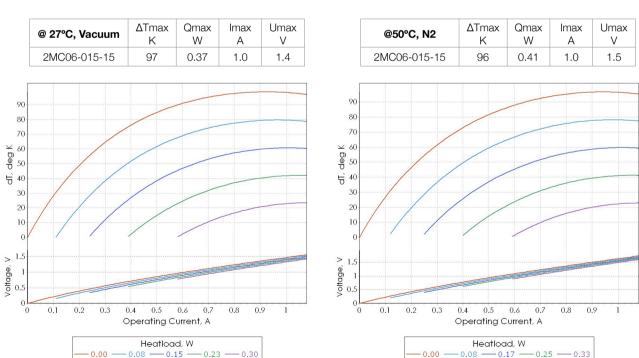
Performance Data

RM1

2MC06-015-12



**Note**: Performance data is specified for optimal optimal conditions (TEC hot side is stabilized at ambient temperature). Heatsink thermal resistance is not included into estimations. Use TECCad Software for estimations under different conditions.



**Note**: Performance data is specified for optimal optimal conditions (TEC hot side is stabilized at ambient temperature). Heatsink thermal resistance is not included into estimations. Use TECCad Software for estimations under different conditions.

46 Warshavskoe shosse. Moscow 115230 Russia, ph: +7-499-678-2082, fax: +7-499-678-2083, web: www.rmtltd.ru

Copyright 2012. RMT Ltd. The design and specifications of products can be changed by RMT Ltd without notice.

# - 2MC06-015-<u>15</u>

RMT

## Additional Options

#### **TEC Polarity**

TEC Polarity can be modified by request. The specified polarity in this datasheet is typical. It can be reversed in accordance to Customer application requirements.

# Standard polarity Reversed polarity Standard wires, Isolated wires tinned Copper Customized Au pattern Selective pre-tinning on cold side over pattern Standard shape Round-shaped cold side Standard height Modified height.

another ceramics thickness

The wires are of tinned Copper, blank (not isolated)

**Terminal Wires Options** 

by default. Various options for isolated wires are available by request. The available solutions include isolated wires, isolated color-coded wires, flexible multicore wires and more.

#### **Customized Au Patterns**

Customized Au patterns on thermoelectric cooler cold side are available by request. Selective Pretinning over pattern is also available. Please, contact RMT Ltd for additional information about customized Au patterns requirements.

#### **Cold Side modification**

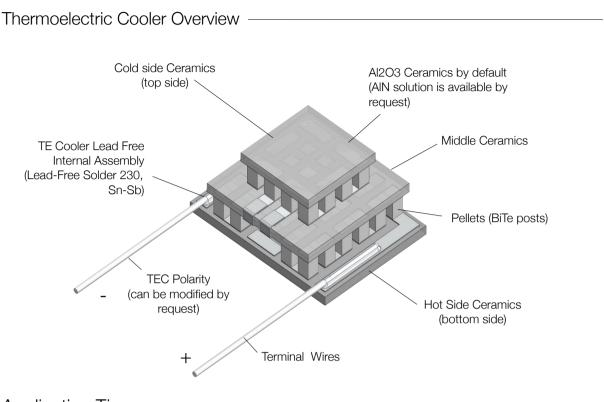
TEC Cold Side can be modified by request. The dimensions and shape of 2-stage thermoelectric cooler can be revised to Customer application. RMT Ltd has full-featured flexibility in TEC design and modification.

#### **TEC Height modification**

Standard 2-stage TEC height can be modified without performance changes by using ceramics of different thickness. Standard 2-stage thermoelectric cooler height (specified in this datasheet) may be modified in a range -0.75..+1.5mm by request.

46 Warshavskoe shosse. Moscow 115230 Russia, ph: +7-499-678-2082, fax: +7-499-678-2083, web: www.rmtltd.ru Copyright 2012. RMT Ltd. The design and specifications of products can be changed by RMT Ltd without notice.



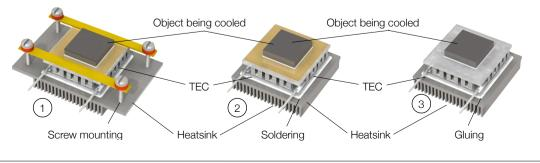


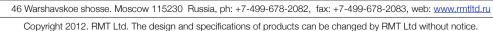
# Application Tips

- 1. Never heat TE module more than 200°C (TEC assembled at 230°C).
- 1. Connect TE module to DC power supply according to polarity.
- 2. Never use TE module without an attached heat sink at hot (bottom) side.
- 2. Do not apply DC current higher than Imax.

# Installation

- 1. <u>Mechanical Mounting</u>. TEC is placed between two heat exchangers. This construction is fixed by screws or in another mechanical way. It is suitable for large modules (with dimensions 30x30mm and larger). Miniature types require other assembling methods in most cases.
- 1. <u>Soldering</u>. This method is suitable for a TE module with metallized outside surfaces. RMT provides this option and also makes pre-tinning for TE modules.
- 2. <u>Glueing</u>. It is an up-to-date method that is used by many customers due to availability of glues with good thermoconductive properties. A glue is usually based on some epoxy compound filled with some thermoconductive material such as graphite or diamond powders, silver, SiN and others. The application of a specific type depends on application features and the type of a TE module.







# Contacts

#### **RMT Ltd. Headquarters**

Warshavskoe sh. 46, 115230, Moscow Russia Phone: +7-499-678-2082 Fax: +7-499-678-2083 Web: www.rmtltd.ru Email: info@rmtltd.ru

# EUROPE/USA - TEC Microsystems GmbH

Schwarzschildstrasse 3, 12489 Berlin Germany Tel. +49 30 6789 3314 Fax+49 30 6789 3315 Web: www.tec-microsystems.com Email: info@tec-microsystems.com

## CHINA - ProTEC Ltd.

深圳市南山区登良路恒裕中心B座207

电话:+86-755-61596066

- 传真:+86-755-61596036
- 邮编:518054

Web: www.protecltd.com

Email: info@protecltd.com