

June 2015

Multilayer Low Pass Filter

For 824-960MHz

DEA160960LT-1169AA

1.6x0.8mm [EIA 0603]*

* Dimensions Code JIS[EIA]

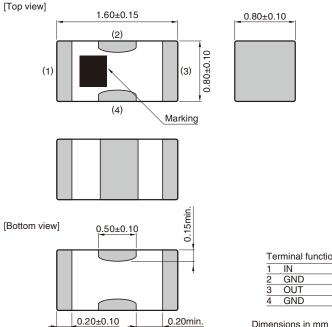
Multilayer Low Pass Filter

公TDK

For 824-960MHz

DEA160960LT-1169AA

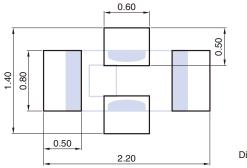
SHAPES AND DIMENSIONS



Terminal functions			
1	IN		
2	GND		
3	OUT		
4	GND		

Dimensions in mm

RECOMMENDED LAND PATTERN



Dimensions in mm

O RoHS Directive Compliant Product: See the following for more details related to RoHS Directive compliant products. http://product.tdk.com/en/environment/rohs/

[•] All specifications are subject to change without notice.

[•] Before using these products, be sure to request the delivery specifications.

DEA160960LT-1169AA

ELECTRICAL CHARACTERISTICS

Item	Frequency Range (MHz)	Min.	Тур.	Max.	
Insertion Loop (dP)	824 to 915	—	—	0.40	
Insertion Loss (dB)	915 to 960	_	0.33	0.73	
Return Loss (dB)	824 to 960	10	19.1	—	
	1648 to 1760	20	34.5	—	
Attenuation (dB)	1760 to 1920	31	—	—	
	2472 to 2880	25	32.7	—	
Characteristic Impedance (Ω)			50 (Nominal)		

• Ta: +25±5°C

TEMPERATURE RANGE

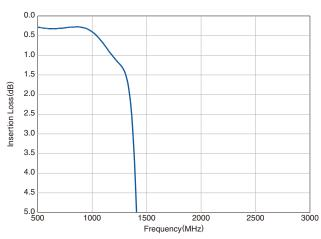
Operating temperature	Storage temperature		
(° C)	(°C)		
-40 to +85	-40 to +85		

All specifications are subject to change without notice. Before using these products, be sure to request the delivery specifications.

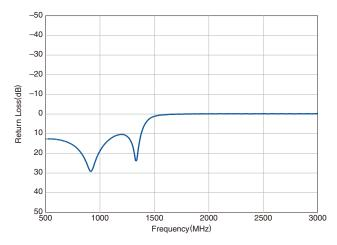
DEA160960LT-1169AA

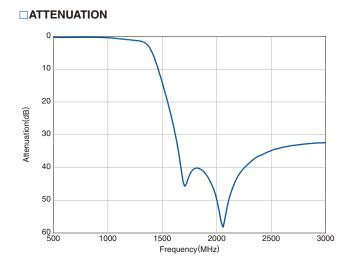
FREQUENCY CHARACTERISTICS





RETURN LOSS



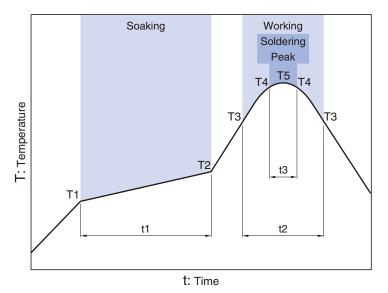


• All specifications are subject to change without notice.

• Before using these products, be sure to request the delivery specifications.

DEA160960LT-1169AA

RECOMMENDED REFLOW PROFILE



Soaking			Working		Soldering Peak	Soldering Peak	
Temp.		Time	Temp.	Time	Temp.	Time	Temp.
T1	T2	t1	Т3	t2	T4	t3	T5
150°C	180°C	60 to 120s	230°C	more than 30s	247 to 253°C	within 10s	260°C max.

All specifications are subject to change without notice. Before using these products, be sure to request the delivery specifications.

REMINDERS FOR USING THESE PRODUCTS

Before using these products, be sure to request the delivery specifications.

SAFETY REMINDERS

Please pay sufficient attention to the warnings for safe designing when using these products.

▲ REMINDERS

The products listed on this catalog are intended for use in general electronic equipment (AV equipment, telecommunications equipment, home appliances, amusement equipment, computer equipment, personal equipment, office equipment, measurement equipment, industrial robots) under a normal operation and use condition.

The products are not designed or warranted to meet the requirements of the applications listed below, whose performance and/or quality require a more stringent level of safety or reliability, or whose failure, malfunction or trouble could cause serious damage to society, person or property.

Please understand that we are not responsible for any damage or liability caused by use of the products in any of the applications below or for any other use exceeding the range or conditions set forth in this catalog.

- (1) Aerospace/Aviation equipment
- (2) Transportation equipment (cars, electric trains, ships, etc.)
- (3) Medical equipment
- (4) Power-generation control equipment
- (5) Atomic energy-related equipment
- (6) Seabed equipment
- (7) Transportation control equipment

- (8) Public information-processing equipment
- (9) Military equipment
- (10) Electric heating apparatus, burning equipment
- (11) Disaster prevention/crime prevention equipment
- (12) Safety equipment
- (13) Other applications that are not considered general-purpose applications

When using this product in general-purpose applications, you are kindly requested to take into consideration securing protection circuit/ equipment or providing backup circuits, etc., to ensure higher safety.

• All specifications are subject to change without notice.

[·] Before using these products, be sure to request the delivery specifications.