Honeywell


Fiber Optic LAN Components PIN Plus Preamplifier

Preliminary HFD6X80-001

FEATURES

- LC ROSA HFD6180-001
- SC ROSA HFD6380-001
- High performance GaAs PIN photodiode with separate transimpedance amplifier
- Microwave Ceramic package capable of 20GHz
- Data rates from DC to 12.5Gbps
- Receive signal strength indicator (RSSI)
- Low bias currents and voltages

The HFD6X80-001 is a high-performance GaAs PIN



photodector packaged with a transimpedance amplifier designed to meet performance requirements for 10Gbps data communication over multimode optical fiber. Applications include Ethernet, Fibre Channel and ATM protocols. The optical assembly is designed to interface either 50µm or 62.5µm multimode fiber.

To achieve the full operational bandwidth, it is recommended that the products component leads be attached to within 0.010" of the ceramic package with a controlled impedance path.

The HFD6X80-001 incorporates a received signal strength indicator to facilitate optical link health monitoring.

ABSOLUTE MAXIMUM RATINGS

Parameter	Rating
Storage Temperature	-40 to +85°C
Case Operating Temperature	0 to +85°C
Lead Solder Temperature	260°C, 10 sec.
Power Supply Voltage	-0.3V to 5V
Incident Optical Power	0 dBm average, +4 dBm peak

NOTICE

Stresses greater than those listed under "Absolute Maximum Ratings" may cause permanent damage to the device. This is a stress rating only and functional operation of the device at these or any other conditions above those indicated in the operations section for extended periods of time may affect reliability.

Preliminary

HFD6X80-001

$ELECTRO-OPTICAL\ CHARACTERISTICS\ (Vcc=3.3V,\ AC\ coupled\ to\ 50 \Omega,\ 0^{\circ}C < T < 70^{\circ}C\ unless\ otherwise$

specified)							
Parameters	Test Condition	Symbol	Min.	Тур.	Max.	Units	Notes
Active Area				40		μm	
Input Optical Wavelength	0° C to 70° C	λ_{P}	800	850	870	nm	
Responsivity	$P_R = -12 dBm.$	R	200	300	350	mV/mW	1,2
Differential Output Voltage Swing	$P_R = -7dBm$, AC Coupled to $R_L = 50\Omega$	$V_{o(pk\text{-}pk)}$	350	600	750	V	
Supply Voltage	_		3.0	3.3	3.6	V	
Supply Current	$P_R = 0\mu W$ peak, $R_L = 50\Omega$	ICC		45	65	mA	1
-3dB Optical/Electrical	$P_R = -12 dBm$	BW	7	9	13.2	GHz	1,3
Bandwidth	$Temp = 25^{\circ}C$						
Low Frequency –3dB	$P_R = -12 dBm$	BW_{LF}		70	150	KHz	1,3
Cutoff							
RMS Input Referred Noise Equivalent Power	7500 MHz, 4-pole BT Filter, $P_R=0uW$ (Dark), BER 10^-12	NEP			20	μW	4
Power Supply Rejection	$P_R = 0\mu W$ (Dark), Freq =	PSRR		30		dB	1,8
Ratio	1000MHz						
Pulse Width Distortion	$P_R = -12 dBm$	PWD			TBD	ps	1,5
Rise/Fall Time	$P_{R} = -12 dBm, (20\% - 80\%)$	T_R/T_F			50	ps	1,6
RSSI Gain	$P_{IN} < 200 \mu W$		900	1200	1500	Ω	
	$P_{IN} > 200 \mu W$		1200	1800	3000		
RSSI Bandwidth	$P_R = -12 dBm$		10	70		kHz	

Notes:

1. P_R is the average optical power at the fiber face.

- Responsivity measured with source wavelength of 850nm, with light source modulated at 1000MHz.
- Bandwidth is measured with a small signal sinusoidal light source with -12dBm average power
- RMS input referred optical noise equivalent power is obtained by measuring the RMS output noise into an 7500 MHz, 4-pole Bessel-Thompson filter then dividing by the responsivity.
- 5. Measured at the 50% level of output pulses.
- 6. Rise/Fall times are corrected for optical source Rise/Fall times. The corrected value is calculated as the square root of the difference of the squares of the measured differential detector output and the source.
- 7. Value shown is with no external power supply filtering. Improved performance can be obtained by using external filtering close to the power supply leads.

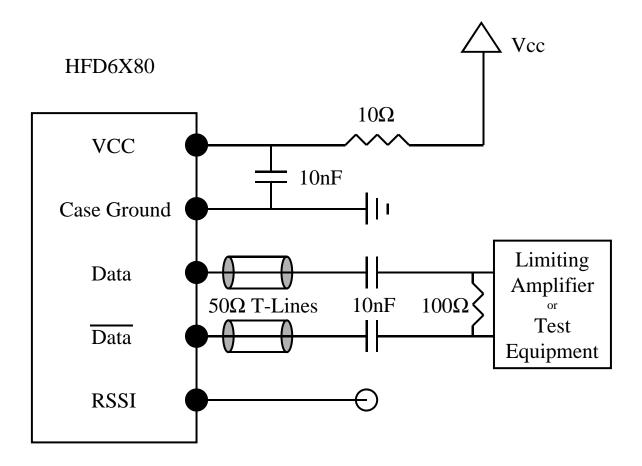
8. Typical values represent measured data at 25°C.

NOTICE

The inherent design of this component causes it to be sensitive to electrostatic discharge (ESD). To prevent ESD-induced damage and/or degradation to equipment, take normal ESD precautions when handling this product

Preliminary HFD6X80-001

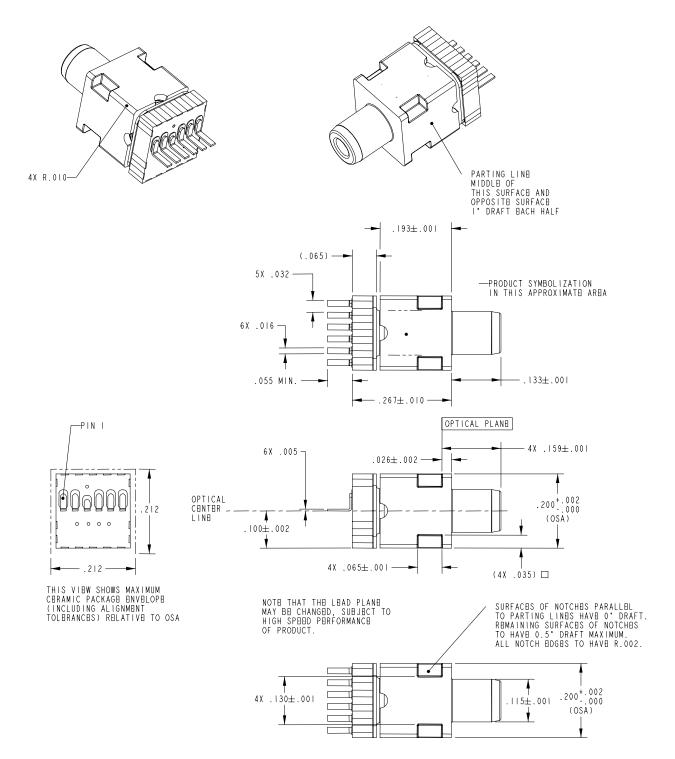
RECOMMENDED INTERFACE CIRCUIT FOR THE HFD6X80-001



The 100 Ω resistor prior to the limiting amplifier is needed only when the input impedance of the amplifier is not 50 Ω DC blocking capacitors must also be present at the TIA outputs to avoid a large DC current which may damage the chip.

Preliminary HFD6X80-001

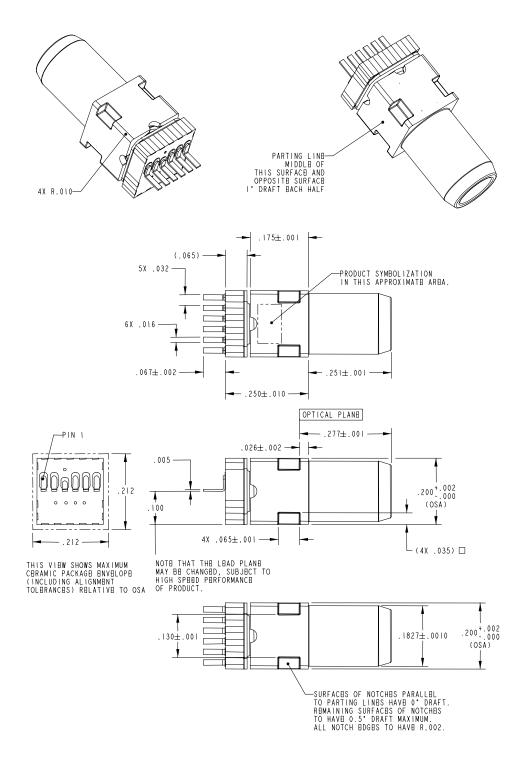
HFD6180-001



Dimension in Inches [mm]

Preliminary HFD6X80-001

HFD6380-001



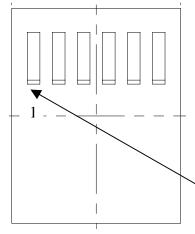
Dimension in Inches [mm]

Honeywell

Fiber Optic LAN Components PIN Plus Preamplifier

ORDER GUIDE

Catalog Listing	Description
HFD6180-001	LC Receptacle, 850nm PIN Plus Preamplifier
HFD6380-001	SC Receptacle, 850nm PIN Plus Preamplifier



PINOUT Number	Function
1	Vcc
2	GND
3	DataN
4	DataP
5	GND
6	RSSI
PIN 1	

WARRANTY/REMEDY

Honeywell warrants goods of its manufacture as being free of defective materials and faulty workmanship. Commencing with the date of shipment, Honeywell's warranty runs for 18 months. If warranted goods are returned to Honeywell during that period of coverage, Honeywell will repair or replace without charge those items it finds defective. The foregoing is Buyer's sole remedy and is **in lieu of all other warranties, expressed or implied, including those of merchantability and fitness for a particular purpose**.

While we provide application assistance, personally and through our literature, it is up to the customer to determine the suitability of the product in the application.

Specifications may change at any time without notice. The information we supply is believed to be accurate and reliable as of this printing. However, we assume no responsibility for its use.

Preliminary HFD6X80-001

SALES AND SERVICE

Honeywell VCSEL Optical Products serves its customers through a worldwide network of sales offices and distributors. For application assistance, current specifications, pricing or name of the nearest Authorized Distributor, contact a nearby sales office or call:

TELEPHONE

1-800-367-6786 (USA) 1-800-737-3360 (Canada) +49 (0) 89 35813310 (Germany) +65-580-3312 (Singapore) +44 (0) 118 981 9511 (UK)

FAX

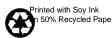
1-972-470-4326 (Customer Response Center) 1-972-470-4549 (Fax on demand) +49 (0) 89 3599971 (Germany) +65 445 3033 (Singapore) +44 (0) 118 981 7513 (UK)

INTERNET

http://www.honeywell.com/VCSEL vcsel@honeywell.com

Preliminary





VCSEL Products Honeywell Inc. Optoelectronics Facility 830 East Arapaho Road Richardson, Texas 75081



Helping You Control Your World