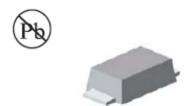


# **Surface Mount Ultra Fast Rectifiers**

### **Features**

- Low profile package
- Ideal for automated placement
- Glass passivated chip junctions
- Ultrafast reverse recovery time
- Low switching losses, high efficiency
- · High forward surge capability
- High temperature soldering:
   260°C/10 seconds at terminals
- Component in accordance to RoHS 2002/95/1 and WEEE 2002/96/EC



# **Mechanical Date**

 Case: JEDEC MSMA molded plastic body over glass passivated chip

• **Terminals:** Solder plated, solderable per J-STD-002B and JESD22-B102D

• Polarity: Laser band denotes cathode end

## **Major Ratings and Characteristics**

I <sub>F(AV)</sub>	2.0 A
V <sub>RRM</sub>	50 V to 1000 V
I <sub>FSM</sub>	50 A
t <sub>rr</sub>	50nS, 75nS
V <sub>F</sub>	1.0 V, 1.3 V, 1.7 V
T <sub>j</sub> max.	150 °C

# Maximum Ratings & Thermal Characteristics

(T<sub>A</sub> = 25 °C unless otherwise noted)

Items	Symbol	MAHE 2A	MAHE 2B	MAHE 2D	MAHE 2G	MAHE 2J	MAHE 2K	MAHE 2M	UNIT
Maximum repetitive peak reverse voltage	$V_{RRM}$	50	100	200	400	600	800	1000	V
Maximum RMS voltage	$V_{RMS}$	35	70	140	280	420	560	700	V
Maximum DC blocking voltage	$V_{DC}$	50	100	200	400	600	800	1000	V
Maximum average forward rectified current	I <sub>F(AV)</sub>	2.0						Α	
Peak forward surge current 8.3 ms single half sine-wave superimposed on rated load	I <sub>FSM</sub>	50					Α		
Thermal resistance from junction to lead <sup>(1)</sup>	$R_{\theta JL}$	35						°C/W	
Operating junction and storage temperature range	T <sub>J</sub> , T <sub>STG</sub>	-55 to +150					$^{\circ}$ C		

Note 1: Mounted on P.C.B. with 0.2 x 0.2" (5.0 x 5.0mm) copper pad areas.

### **Electrical Characteristics** (T<sub>A</sub> = 25 °C unless otherwise noted)

Items	Test conditions		Symbol	MAHE2A~ MAHE2D	MAHE2G	MAHE2J~ MAHE2M	UNIT
Instantaneous forward voltage	I <sub>F</sub> =2.0A <sup>(2)</sup>		$V_{F}$	1.0	1.3	1.7	V
Reverse current	V <sub>R</sub> =V <sub>DC</sub>	T <sub>j</sub> =25℃ T <sub>j</sub> =125℃	I <sub>R</sub>			μA	
Reverse recovery time	$I_F = 0.5 \text{ A}$ , $I_R = 1.0 \text{ A}$ , $I_{rr} = 0.25 \text{ A}$		t <sub>rr</sub>	50		75	nS
Typical junction capacitance	4.0V,1.0MHz		CJ	20		15	pF

Note 2: Pulse test:300µs pulse width,1% duty cycle.





# **Surface Mount Ultra Fast Rectifiers**

# Characteristic Curves (T<sub>A</sub>=25 <sup>°</sup>C unless otherwise noted)

Fig.1 Forward Current Derating Curve 2.0 Average Forward Current (A) 1.6 1.2 0.8 0.4 0 30 0 60 90 120 150 Lead Temperature (℃)

Fig.2 Maximum Non-Repetitive Peak Forward Surge Current 50 Peak Forward Surge Current (A) 40 30 20 10 0 10 100 200 Number of Cycles at 60 Hz

Fig.3 Typical Instantaneous Forward Characteristics 100

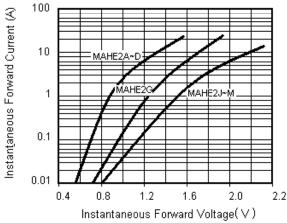


Fig.4 Typical Reverse Leakage Characteristics Instantaneous Reverse Current(µA)

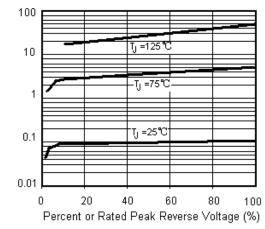
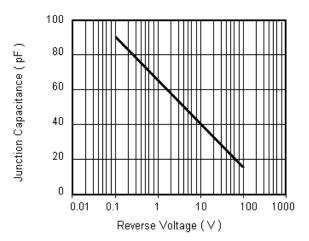


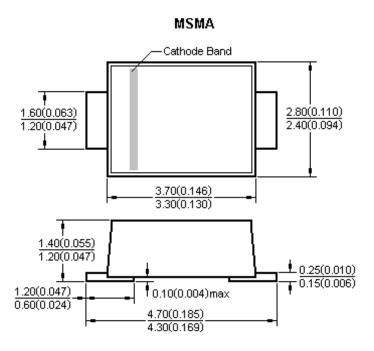
Fig.5 Typical Junction Capacitance





# **Surface Mount Ultra Fast Rectifiers**

### **Package Outline**



Dimentsions in millimeters and (inches)

#### **Notice**

- Product is intended for use in general electronics applications.
- Product should be worked less than the ratings; if exceeded, may cause permanent damage.or introduce latent failure mechanisms.
- The absolute maximum ratings are rated values and must not be exceeded during operation. The following are the general derating methods you design a circuit with a device.
  - $I_{\text{F(AV)}}\!:\!\text{We recommend}$  that the worst case current be no greater than 80% .
  - I<sub>FSM</sub>: This rating specifies the non-repetitive peak current. This is only applied for an abnormal operation, which the general during the lifespan of the device.
  - $T_J$ : Derate this rating when using a device in order to ensure high reliability. We recommend that the device be used at a  $T_J$  of below 125°C.
- TRR is registered trademark of Rising-sun Technology. Rising-sun Technology reserves the right to make changes to any product in this
  specification to improve reliability, functional characteristics, or design without notice.
- Rising-sun Technology does not assure any liability arising out of the applications or any product described in this specification.
- Rising-sun Technology advises customers to obtain the latest version of the device information before placing orders to verify that the
  required information is current.

