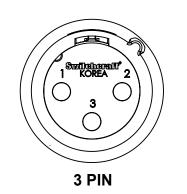
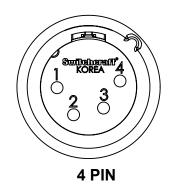
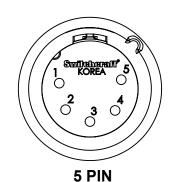
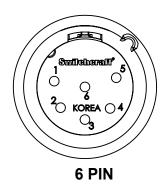
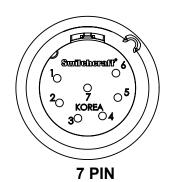
	CONTACT PINS				
PART NUMBER	QTY	FINISH	HOUSING FINISH	INSULATOR COLOR	
QT3MZ	3	SILVER	NICKEL	GREEN	
QT3MAUZ	3	GOLD	NICKEL	GREEN	
QT3MBZ	3	SILVER	BLACK CHROME	BLACK	
QT3MBAUZ	3	GOLD	BLACK CHROME	BLACK	
QT4MZ	4	SILVER	NICKEL	GREEN	
QT4MAUZ	4	GOLD	NICKEL	GREEN	
QT4MBZ	4	SILVER	BLACK CHROME	BLACK	
QT4MBAUZ	4	GOLD	BLACK CHROME	BLACK	
QT5MZ	5	SILVER	NICKEL	GREEN	
QT5MAUZ	5	GOLD	NICKEL	GREEN	
QT5MBZ	5	SILVER	BLACK CHROME	BLACK	
QT5MBAUZ	5	GOLD	BLACK CHROME	BLACK	
QT6MZ	6	SILVER	NICKEL	GREEN	
QT6MAUZ	6	GOLD	NICKEL	GREEN	
QT6MBZ	6	SILVER	BLACK CHROME	BLACK	
QT6MBAUZ	6	GOLD	BLACK CHROME	BLACK	
QT7MZ	7	SILVER	NICKEL	GREEN	
QT7MAUZ	7	GOLD	NICKEL	GREEN	
QT7MBZ	7	SILVER	BLACK CHROME	BLACK	
QT7MBAUZ	7	GOLD	BLACK CHROME	BLACK	



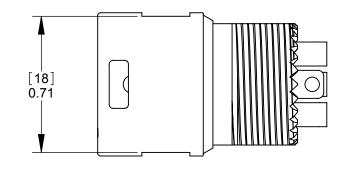


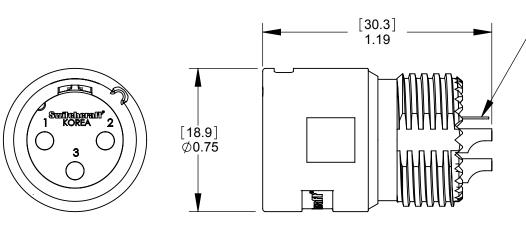


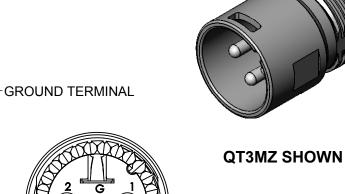




CONTACT PINS AS VIEWED FACING MALE CONNECTOR







THIS DRAWING DESCRIBES A DESIGN CONSIDERED PROPRIETARY IN NATURE, DEVELOPED AND MANUFACTURED

BY SWITCHCRAFT INC. AND IS RELEASED ON A CONFIDENTIAL BASIS FOR IDENTIFICATION PURPOSES ONLY.

(CUSTOMER DRAWING)

TEMPER

of 1

REV

С	24940	12-1-04	RS	TJK
В	24552	10-10-03	JL	BRH
Α	24446	8-11-03	JL	BRH
REV	ECO NUMBER	DATE	BY	APVD

REVISIONS

STAR SYMBOL DENOTES CRITICAL DIMENSION **UNLESS OTHERWISE SPECIFIED** 1. ALL DIMENSIONS IN INCHES

- TWO PLACE DECIMALS ±0.01

- THREE PLACE DECIMALS ±0.005

- ANGLES ±1°

- ALL DIA. CONCENTRIC WITHIN 0.005 T.I.R. 2. FEATURES ON THE SAME CENTERLINE MUST BE ALIGNED WITHIN ±0.002 3. REMOVE ALL BURRS

SIZE MULT MATERIAL **FINISH** FIRST USED ON AAA3MZ SCALE 2:1 DATE DRAWN APVD CHKD BRH BRH 3-10-03 BRH 8-11-03 8-11-03 SHEET 1 PART No. QT_MZ SERIES MALE QT CONNECTOR, RoHS

NOTES:

 \rightarrow

- MATERIALS:
 - **HOUSING ZINC ALLOY** INSULATOR - THERMOPLASTIC GROUND TERMINAL - SPECIAL COPPER ALLOY CONTACT PINS - COPPER ALLOY
- 2. THESE PRODUCTS ARE RoHS COMPLIANT.

DO NOT SCALE DRAWING