Vishay Sfernice

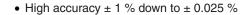


Precision Linear Transducers, Conductive Plastic, up to 300 mm

FEATURES









- Long life
- · Sealed on request



The 50 L is a compact, accurate and adaptable motion transducer for both industrial and military markets.

ELECTRICAL SPECIFICATIONS	
Theoretical Electrical Travel (TET = E) in Increments of 25 mm	25 mm 300 mm
Independent Linearity (over TET) On Request	\leq ± 1 % - \leq ± 0.1 % \leq ± 0.05 % for E \geq 100 mm \leq ± 0.025 % for E \geq 200 mm
Actual Electrical Travel (AET)	AET = E + 1 mm ± 0.5 mm
Ohmic Values (R _T)	400 Ω /cm to 2 k Ω /cm
Resistance Tolerance at 20 °C	± 20 %
Repeatability	≤ 0.01 %
Maximum Power Rating	0.05 W/cm at 70 °C, 0 W at 125 °C
Wiper Current	Recommended: a few µA - 1 mA max. (continuous)
Load Resistance	Minimum 10 ³ x R _T
Number of Tracks	1; on request 2
Insulation Resistance	≥ 1000 MΩ, 500 V _{DC}
Dielectric Strength	≥ 500 V _{RMS} , 50 Hz

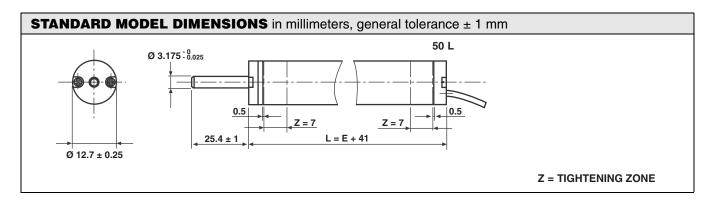
MECHANICAL SPECIFICA	TIONS			
Mechanical Rravel	TET + 2 mm min.			
Housing	Anodized aluminum			
Operating Force On Request	0.35 N typical (standard model)	2.50 N typical (sealed model)		
Shaft (Free Rotation)	Stainless steel			
Termination On Request	3 wires PTFE AWG-30 L = 300 mm cable or connector			
Wiper	Precious metal multifinger			
Sealing	IP65 on request			

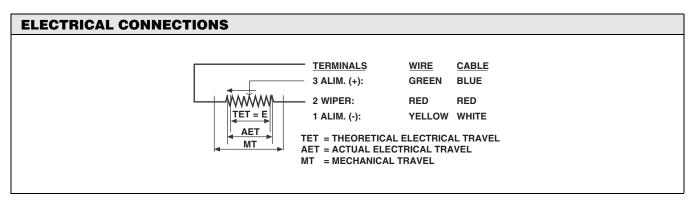
PERFORMANCE				
Operating Life	25 million cycles typical/1 Hz/T $^{\circ}$ = 20 $^{\circ}$ C ± 5 $^{\circ}$ C/80 $^{\circ}$ TET			
Temperature Range	- 55 °C to + 125 °C			
Sine Vibration on 3 Axes	1.5 mm peak to peak or 15 g - 10 Hz - 2000 Hz			
Mechanical Shocks on 3 Axes	50 g -11 ms - half sine			

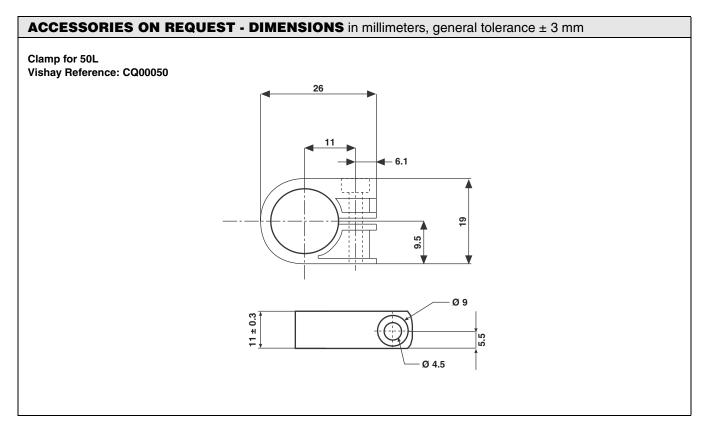


Precision Linear Transducers, Conductive Plastic, up to 300 mm

Vishay Sfernice







Series REC 50 L

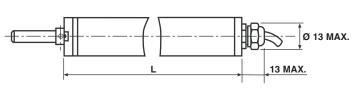
Vishay Sfernice

Precision Linear Transducers, Conductive Plastic, up to 300 mm



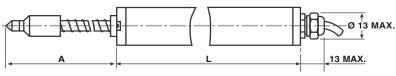
OPTIONS - DIMENSIONS in millimeters

OPTION 1: SEALED (IP65): W03242



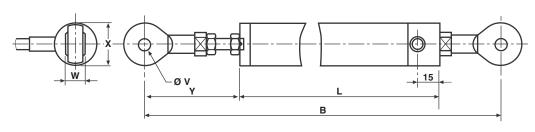
MODEL	CODE	L
50 L	W03242	TET + 70.5

OPTION 2: SPRING LOADED SHAFT; OUTPUT BY SHIELDED CABLE: W01743



MODEL	CODE	Α	L
50 L1	W01743	70	
50 L2	W01743	116	TET + 97.8
50 L3	W01743	162	161 + 97.0
50 L4	W01743	208	

OPTION 3: DOUBLE BALL JOINT: W01565



MODEL CODE		В	L	ø۷	W	Х	Υ	TET
50 L W01565	L1 to L3	TET + 108.5	TET + 57.5	3	6	12	30 ± 2	25 to 75
	L4 to L6	TET + 133.5	TET + 82.5	3	6	12	30 ± 2	100 to 150

ORDERING INFORMATION/DESCRIPTION REC 50 3 D 103 W... е1 **SERIES** MODEL NUMBER THEORETICAL LINEARITY OHMIC VALUE **MODIFICATIONS** LEAD FINISH **ELECTRICAL** OF TRACKS L = 1 track Times 25 mm A: ± 1 % First 2 digits are Special feature Sn Ag Cu code number LL = 2 tracks D: \pm 0.1 % significant numbers 3rd digit indicates E: \pm 0.05 % $F: \pm 0.025 \%$ number of zeros

SAP PART NUMBERING GUIDELINES						
RE	50 L	3	D	103	W	
SERIES	MODEL	TET	LINEARITY	OHMIC VALUE	SPECIAL FEATURES	

For technical questions, contact: sfer@vishay.com Document Number: 54011
Revision: 01-Feb-08





Vishay

Disclaimer

ALL PRODUCT, PRODUCT SPECIFICATIONS AND DATA ARE SUBJECT TO CHANGE WITHOUT NOTICE TO IMPROVE RELIABILITY, FUNCTION OR DESIGN OR OTHERWISE.

Vishay Intertechnology, Inc., its affiliates, agents, and employees, and all persons acting on its or their behalf (collectively, "Vishay"), disclaim any and all liability for any errors, inaccuracies or incompleteness contained in any datasheet or in any other disclosure relating to any product.

Vishay makes no warranty, representation or guarantee regarding the suitability of the products for any particular purpose or the continuing production of any product. To the maximum extent permitted by applicable law, Vishay disclaims (i) any and all liability arising out of the application or use of any product, (ii) any and all liability, including without limitation special, consequential or incidental damages, and (iii) any and all implied warranties, including warranties of fitness for particular purpose, non-infringement and merchantability.

Statements regarding the suitability of products for certain types of applications are based on Vishay's knowledge of typical requirements that are often placed on Vishay products in generic applications. Such statements are not binding statements about the suitability of products for a particular application. It is the customer's responsibility to validate that a particular product with the properties described in the product specification is suitable for use in a particular application. Parameters provided in datasheets and/or specifications may vary in different applications and performance may vary over time. All operating parameters, including typical parameters, must be validated for each customer application by the customer's technical experts. Product specifications do not expand or otherwise modify Vishay's terms and conditions of purchase, including but not limited to the warranty expressed therein.

Except as expressly indicated in writing, Vishay products are not designed for use in medical, life-saving, or life-sustaining applications or for any other application in which the failure of the Vishay product could result in personal injury or death. Customers using or selling Vishay products not expressly indicated for use in such applications do so at their own risk and agree to fully indemnify and hold Vishay and its distributors harmless from and against any and all claims, liabilities, expenses and damages arising or resulting in connection with such use or sale, including attorneys fees, even if such claim alleges that Vishay or its distributor was negligent regarding the design or manufacture of the part. Please contact authorized Vishay personnel to obtain written terms and conditions regarding products designed for such applications.

No license, express or implied, by estoppel or otherwise, to any intellectual property rights is granted by this document or by any conduct of Vishay. Product names and markings noted herein may be trademarks of their respective owners.

Document Number: 91000 www.vishay.com Revision: 11-Mar-11