# rBOX104

Robust Din-rail Fanless Embedded System with Intel® Atom™ Processor Z510PT/ Z520PT up to 1.33 GHz, Intel® US15WPT Chipset and 4-port PoE



















# **Features**

- Fanless and cableless design
- Supports Intel<sup>®</sup> Atom<sup>™</sup> processor Z510PT 1.1 GHz or Z520PT
- Wide temperature operation of -40°C ~ +70°C
- 4-port IEEE802.3af Power over Ethernet (PoE) Power Sourcing Equipment (PSE)
- 1 isolated 10/100/1000Mbps Ethernet
- 2 watchdog timer
- LED indicators
- SNMP V1/V2c Supports one CompactFlash™, one SD card (optional)
- 2 power paths with terminal block and 48VDC
- Supports AXView monitoring software package



Din-rail kit ▲ Rear view

#### Introduction

rBOX104 din-rail fanless embedded field controller supports extra low power Intel® Atom™ processors Z510PT and Z520PT with extended temperature range of -40°C to 70°C for use in extreme operating environments.

The fanless design increases reliability, extends MTTR, and ultimately reduces maintenance efforts. Front accessible I/O cabling is very convenient for wiring and maintenance. The rBOX104 Din-rail computer features a redundant Ethernet LAN connection for greater availability and reliability. Supporting Power-over-Ethernet on ports 1 to 4, the rBOX104 Din-rail computer can power IEEE802.3af compliant devices and transmit data simultaneously, which helps save wiring costs and makes it ideally suited for outdoor applications such as PoE IP camera, PoE Access Point and intercoms. Two power paths input minimize the risk of data loss in the event of a single power failure. The rBOX104 Din-rail computer meets Safety Agency requirements and has passed heavy industrial EMI/EMS testing.

The ready-to-run rBOX104 equipped with AXView monitoring software is a total solution for intelligent transportation systems, power plant automation, intelligent transportation systems, facility monitoring systems, IP video surveillance, APs, intercoms, and more.

#### **Specifications**

Standard Color	Sliver-Black	
Construction	Extruded alumi	num and heary-duty steel, IP30
CPU	Intel® Atom™ p	processor Z510PT 1.1 GHz or Z520PT 1.33 GHz
System Memory	1 x 200-pin DD	R2 SO-DIMM max. up to 2 GB
System I/O Outlet	Serial Port	2 x RS-232/422/485 (COM 1/2) (isolated COM as option) Interface select by software or BIOS Supports Auto Flow Control in RS-485 mode ESD protection 15 KV Serial port speed up to 115.2kbps
	LAN	1 x 10/100/1000Mbps Ethernet Magnetic isolation protection 1.5 KV
	PoE	4 x PoE (IEEE802.3af) Magnetic isolation protection 1.5 KV

System I/O Outlet	USB	2 x USB2.0	
		USB power distribution control by	
		software	
	VGA	1 x DB15 connector	
	Power Input	2 x DC power input with terminal block	
	Alarm Contact	One relay output with current 0.5A @30VDC	
Watchdog Timer	2 WDT		
	WDT 1: one step is 1 sec, 255 levels		
	WDT 2: one step is 250ms, 255 levels		
LEDs	System	Power, Alarm, Ready/Active, COM(TXD,RXD)	
	Alarm	DC PWR1 or PWR2 is lost (default) User define event	
Storage	Supports 1 x CompactFlash™		
-	Supports 1 x SD card up to 32 GB (optional)		
Installation	Din-rail, wall mount		
Power Supply	2 power paths		
	Power Input Range	48VDC	
	Power Protection	DC Version:	
		OVP (over voltage protection)	
		UVP (under voltage protection)	
		Reverse protection	
		With no load on 2 USB ports:	
	(PoE port link up)	1.70A @ 48V, 81.6W	
		With full load on 2 USB ports:	
O T	1000 7000 / 100	1.81A @ 48V, 86.88W	
Operating Temperature	-40°C ~ +70°C (-40°	· · · · · · · · · · · · · · · · · · ·	
Storage Temperature	-45°C ~ +85°C (-49°F ~ +185°F)		
Humidity	5% ~ 95%		
Weight (net/gross)	1.38 kg (3 lb)/1.72 kg (3.78 lb)		
Dimensions	81 mm (3.18") (W) x 110 mm (4.33") (D) x 135 mm (5.31") (H)		
EOS Support	XPE, WinCE, Linux, Windows® 7 Embedded		
ISO	Manufactured in an ISO9001 facility		

<sup>\*</sup> All specifications and photos are subject to change without notice.

### **Specifications**

оросинация	
Safety	UL508, UL60950-1
Compliance	Heavy Industrial CE, including:
	EN60950-1, IEC60950-1
EMI Compliance	FCC Part 18
	Heavy Industrial CE, including:
	EN61000-6-4, EN61000-3-2, EN61000-3-3
EMS Compliance	Heavy Industrial CE, including:
	EN61000-6-2
	EN61000-4-2 (ESD standards)
	* Contact: +/- 6 KV; criteria B
	* Air: +/- 8 KV; criteria B
	EN61000-4-3 (radiated RFI standards)
	* 10V/m, 80 to 1000 MHz; 80% AM criteria A
	EN61000-4-4 (burst standards)
	* Signal ports: +/- 2 KV; criteria B
	* DC power ports: +/- 2 KV; criteria B
	EN61000-4-5 (surge standards)
	* Signal ports: +/- 1 KV; line-to-line; criteria B
	* DC power ports: +/- 0.5 KV; line-to-earth; criteria B
	EN61000-4-6 (induced RFI standards)
	* Signal ports: 10 Vrms @ 0.15 ~ 80 MHz; 80% AM criteria A
	* DC power ports: 10 Vrms @ 0.15 ~ 80 MHz; 80% AM criteria A
	EN61000-4-8 (magnetic field standards)
	* 30 A/m @ 50, 60 Hz; criteria A

Environmental Test	IEC60068-2-6 Fc (vibration resistance)
Compliance	5 g @ 10 ~ 150 Hz, amplitude 0.35 mm (operation/storage/ transport)
	IEC60068-2-27 Ea (shock) 25 g @ 11 ms (half-sine shock pulse; operation); 50 g @ 11 ms (half-sine shock pulse; storage/transport)
	IEC60068-2-32 Ed (free fall) 1 M (3.281ft.)

## **Ordering Information**

Standard	
rBOX104-FL 1.1G	Robust Din-rail fanless embedded system with Intel® Atom™ processor Z510PT 1.1 GHz and 4 PoE (-40°C ~ +70°C)
rB0X104-FL 1.33G	Robust Din-rail fanless embedded system with Intel® Atom™ processor Z520PT 1.33 GHz and 4 PoE (-40°C ~ +70°C)
Optional	
DDR2 SODIMM	1 GB ~ 2 GB (with W.T. memory)
DDR2 SODIMM	1 GB ~ 2 GB (with 0°C ~ +85°C memory; operating temperature: 0°C ~ +70°C)
CompactFlash™	2 GB or above (with W.T. CF)
Wall mount kit	
*Specifications and cer	rtifications are based on options and may vary.

Overview

Embedded

Embedded Systems for Transportation

ransportation Embedded

Field Controllers

Embedded MicroBoxes

> Industrial Barebone Systems

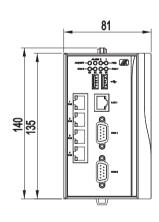
Industrial Chassis

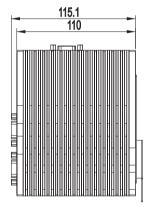
Backplanes

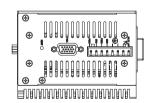
Power Supplies

Peripherals & Accessories

## **Dimensions**







<sup>\*</sup> All specifications and photos are subject to change without notice. © 2013 Axiomtek Co., Ltd. All rights reserved.