



Zero Height "Ultra-Mini" SiSonic[™] Microphone Specification With Enhanced RF Protection - *Halogen Free*





Knowles Acoustics 1151 Maplewood Drive Itasca, IL 60143





1. DESCRIPTION AND APPLICATION

- 1.1 DESCRIPTION

 Zero Height "Ultra-mini" Surface Mount Silicon

 Microphone with Enhanced RF Protection Halogen Free
- 1.2 APPLICATION

Hand held consumer electronic devices

2. PART MARKING

Identification Number Convention

S 1 2 3

4 5 6 7

S: Manufacturing Location
"S" - Knowles Electronics Suzhou
Suzhou, China

"No Alpha Character" - Knowles Electronics Itasca, IL USA

"E" - Engineering Samples

Digits 1-7: Job Identification Number

3. TEMPERATURE RANGE

- 3.1 Operating Temperature Range: -40°C to +100°C
- 3.2 Storage Temperature Range: -40°C to +100°C



Release Level: ACTIVE

Sheet 2 of 10

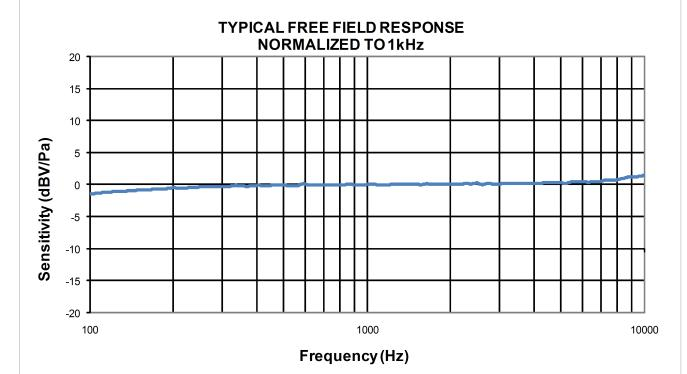


4. ACOUSTIC & ELECTRICAL SPECIFICATIONS

TEST CONDITIONS: +20°C, 60-70% R.H.

	Symbol	Condition	Limits		Unit	
	Syrribor	Condition	Min.	Nom.	Max.	Offili
Directivity		Omni-directional				
Sensitivity	S	@ 1kHz (0dB-1V/Pa)	-41	-38	-35	dB
Output Impedance	Zout	@ 1kHz (0dB-1V/Pa)			300	Ω
Current Consumption	Idds	Across 1.5 to 3.6 volts			250	μA
Signal to Noise Ratio	S/N	@ 1kHz (0dB-1V/Pa)		62	_	dB
Supply Voltage	Vs		1.5		3.6	V
Sensitivity Loss Across		Change in sensitivity	No Change Across Voltage		dB	
Voltage		over 3.6V to 1.5V	Range		uв	
Total Harmonic	THD	At 100dB	SPL, THD < 1%			
Distortion	At 115dB SPL, THD < 10%					

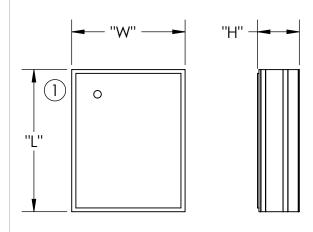
5. FREQUENCY RESPONSE CURVE

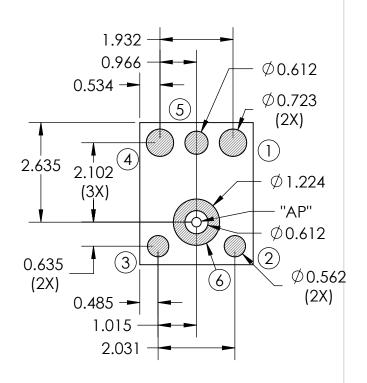






6. MECHANICAL SPECIFICATIONS





ITEM	DIMENSION	TOLERANCE	UNITS
LENGTH (L)	3.760	±0.100	mm
WIDTH (W)	3.000	±0.100	mm
HEIGHT (H)	1.100	±0.100	mm
ACOUSTIC	Ø0.250	+0.076	mm
PORT (AP)	Ø0.230	10.076	mm

	PIN OUTPUT
PIN#	FUNCTION
1	OUTPUT
2	GROUND
3	GROUND
4	POWER (Vdd)
5	GROUND
6	GROUND

Note:

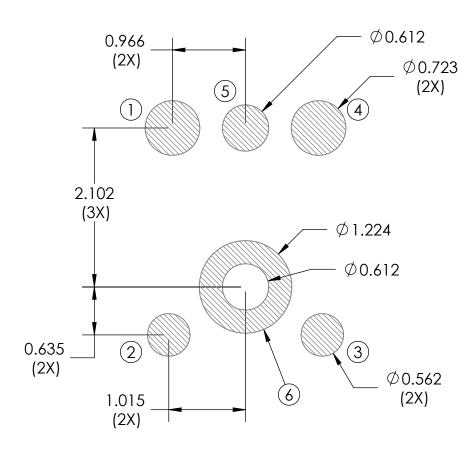


Dimensions are in milimeters unless otherwise specified. Tolerance ± 0.15 mm unless otherwise specified.

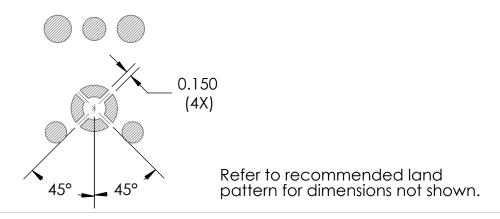




7. RECOMMENDED CUSTOMER LAND PATTERN



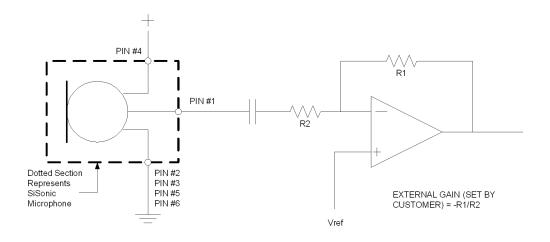
8. RECOMMENDED SOLDER STENCIL PATTERN







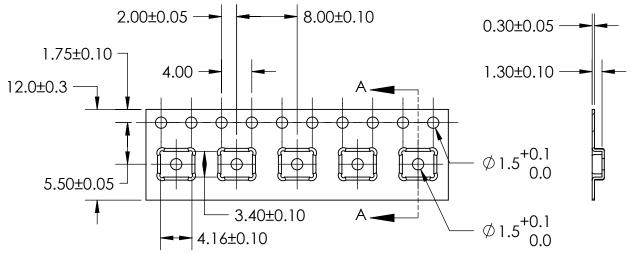
9. RECOMMENDED INTERFACE CIRCUIT

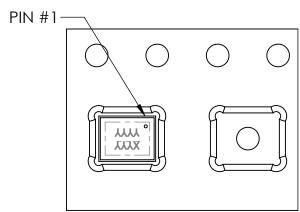






10. PACKAGING DETAIL





COMPONENT ORIENTATION

MODEL NUMBER	SUFFIX	REEL DIAMETER	QUANTITY PER REEL
SPU0409LE5H-QB	-2	7"	1,200
31 00407EE311-QD	-7	13"	5,700

TAPE & REEL	PER EIA-481
II ABFI	LABEL APPLIED TO EXTERNAL PACKAGE & DIRECT TO REEL.

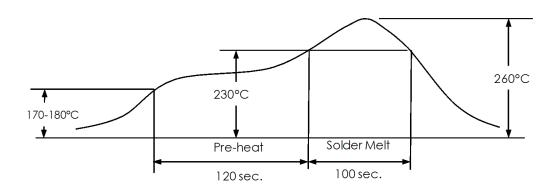
Note:

Dimensions are in milimeters unless otherwise specified.





11. SOLDER FLOW PROFILE



Stage	Temperature Profile	Time (maximim)
Pre-heat	170 ~ 180°C	120 sec.
Solder Melt	Above 230°C	100 sec.
Peak	260°C maximum	30 sec.

12. ADDITIONAL NOTES

- (A) Shelf life: Twelve (12) months when devices are to be stored in factory supplied, unopened ESD moisture sensitive bag under maximum environmental conditions of 30°C, 70% R.H.
- (B) MSL (moisture sensitivity level) Class 2a.
- (C) Do not pull a vacuum over port hole of the microphone. Pulling a vacum over the port hole can damage the device.
- (D) Do not board wash after the reflow process. Board washing and cleaning agents can damage the device. Do not expose to ultrasonic processing or cleaning.
- (E) <u>Do not brush board</u> after the reflow process. Brushing the board with/without solvents can damage the device.
- (F) <u>Do not insert any object in port hole</u> of device at any time as this can damage the device.
- (G) Number of reflow Recommend no more than 3 cycles.



Knowles Acoustics, a division of Knowles Electronics, LLC.

Release Level: ACTIVE Sheet 8 of 10

Revision: H



13. RELIABILITY SPECIFICATIONS

Note: After test conditions are performed, the sensitivity of the microphone shall not deviate more than 3dB from its initial value.

Test	Description	
Thermal Shock	100 cycles of air-air thermal shock from -40°C to	
	+125°C with 15 minute soaks. (ICE 68-2-4)	
High Temperature	+105°C environment for 1,000 hours. (ICE 68-2-2 Test	
Storage	Ba)	
Low Temperature Storage	-40°C environment for 1,000 hours. (ICE 68-2-2 Test Aa)	
High Temperature Bias	+105°C environment while under bias for 1,000 hours. (ICE 68-2-2 Test Ba)	
Low Temperature Bias	-40°C environment while under bias for 1,000 hours. (ICE 68-2-2 Test Aa)	
Temperature / Humidity	+85°C/85% R.H. environment while under bias for 1,000	
Bias	hours. (JESD22-A101A-B)	
Vibration	4 cycles lasting 12 minutes from 20 TO 2,000 Hz in X, Y and Z direction with peak acceleration of 20g. (MIL 883E, Method 2007.2, A)	
Electrostatic Discharge	3 discharges at +/-8kV direct contact to lid when unit is grounded (IEC 61000-4-2) and 3 discharges at +/-2kV direct contact to I/O pins. (MIL 883E, Method 3015.7)	
Reflow	5 reflow cycles with peak temperature of +260°C.	
Mechanical Shock	3 pulses of 10,000g in the X, Y and Z direction. (IEC 68-2-	
	27, Test Ea)	





14. SPECIFICATION REVISIONS

Preliminary Specification Release	6/25/2009
Updated to standard format. (DMS, C10109829)	7/9/2009
Update response curve (section 5). (DMS, C10110083)	7/20/2009
_	

The information contained in this literature is based on our experience to date and is believed to be reliable and it is subject to change without notice. It is intended as a guide for use by persons having technical skill at their own discretion and risk. We do not guarantee favorable results or assume any liability in connection with its use. Dimensions contained herein are for reference purposes only. For specific dimensional requirements consult factory. This publication is not to be taken as a license to operate under, or recommendation to infringe any existing patents. This supersedes and voids all previous literature.

