SLD342YT

2W High Power Laser Diode

Description

The SLD342YT has a compatible package, and allows independent thermal and electric design.

It is a high power laser diode that affords easy optical design.

Features

- High-optical power output
 Recommended optical power output: Po = 2.0W
- High-optical power density: 2W/100µm

(Emitting line width)

Applications

- · Solid state laser excitation
- Medical use
- · Material processing
- Measurement

Structure

AlGaAs quantum well structure laser diode

Operating Lifetime

MTTF 10,000H (effective value) at Po = 2.0W, Tth = 25°C

Absolute Maximum Ratings (Tth = 25°C)

 Optical power output 	Pon	nax	2.2	W
 Reverse voltage 	V_{R}	LD	2	V
		PD	15	V

- Operating temperature (Tth) Topr −10 to +30 °C
- Storage temperature Tstg -40 to +85 °C

Warranty

This warranty period shall be 90 days after receipt of the product or 1,000 hours operation time whichever is shorter.

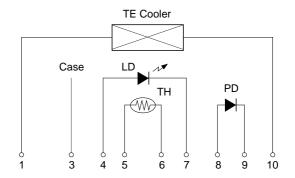
Sony Quality Assurance Department shall analyze any product that fails during said warranty period, and if the analysis results show that the product failed due to material or manufacturing defects on the part of Sony, the product shall be replaced free of charge.

Laser diodes naturally have differing lifetimes which follow a Weibull distribution.

Special warranties are also available.

M-288

Equivalent Circuit



Pin Configuration (Top View)

No.	Function
1	TE cooler (negative)
2	_
3	Case
4	Laser diode (anode)
5	Thermistor
6	Thermistor
7	Laser diode (cathode)
8	Photo diode (anode)
9	Photo diode (cathode)
10	TE cooler (positive)

Sony reserves the right to change products and specifications without prior notice. This information does not convey any license by any implication or otherwise under any patents or other right. Application circuits shown, if any, are typical examples illustrating the operation of the devices. Sony cannot assume responsibility for any problems arising out of the use of these circuits.

Electrical and Optical Characteristics

(Tth = Thermistor temperature, Tth = 25°C)

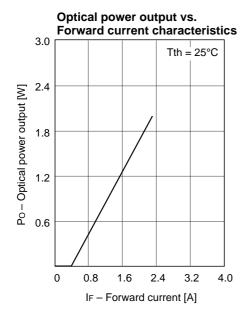
Item		Symbol	Conditions	Min.	Тур.	Max.	Unit
Threshold current		lth			0.4	1.0	Α
Operating current		lop	Po = 2.0W		2.2	3.5	Α
Operating voltage		Vop	Po = 2.0W		2.0	3.0	V
Wavelength*		λΡ	Po = 2.0W	790		840	nm
Radiation angle	Perpendicular	θΤ	Po = 2.0W	10	23	35	degree
	Parallel	θ//		5	10	15	degree
Positional accuracy	Position	ΔΧ, ΔΥ	Po = 2.0W			±100	μm
	Angle -	Δφ⊥				±3	degree
	Aligie	Δφ//				±4	degree
Differential efficiency		ηο	Po = 2.0W	0.5	1.1	1.5	W/A
Monitor current		Imon	Po = 2.0W VR = 10V	0.2	0.8	4.0	mA
Thermistor resistance)	Rth	Tth = 25°C		10		kΩ

* Wavelength Selection Classification

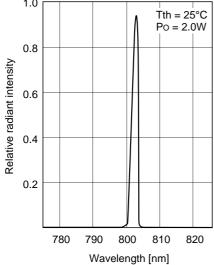
Туре	Wavelength (nm)
SLD342YT-1	795 ± 5
SLD342YT-2	810 ± 10
SLD342YT-3	830 ± 10

Туре	Wavelength (nm)
SLD342YT-21	798 ± 3
SLD342YT-24	807 ± 3
SLD342YT-25	810 ± 3

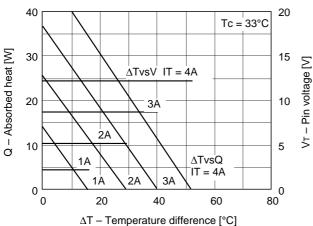
Example of Representative Characteristics





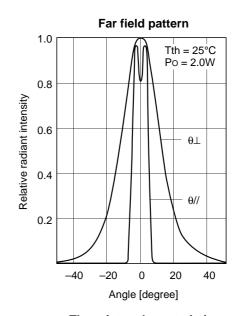


TE cooler characteristics

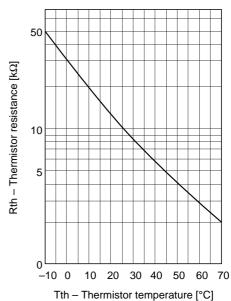


 $\Delta T \; : Tc - Tth$

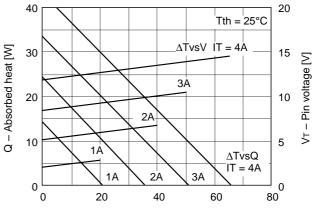
Tth: Thermistor temperature Tc: Case temperature



Thermistor characteristics



TE cooler characteristics



∆T – Temperature difference [°C]


 $\begin{array}{lll} \Delta T & : Tc - Tth \\ Tth & : Thermistor\ temperature \end{array}$ Tc : Case temperature

Notes on Operation

Care should be taken for the following points when using this product.

(1) This product corresponds to a Class 4 product under IEC60825-1 and JIS standard C6802 "Laser Product Emission Safety Standards".







(2) Eye protection against laser beams

Take care not to allow laser beams to enter your eyes under any circumstances.

For observing laser beams, ALWAYS use safety goggles that block laser beams. Usage of IR scopes, IR cameras and fluorescent plates is also recommended for monitoring laser beams safely.

(3) Gallium Arsenide

This product uses gallium arsenide (GaAs). This is not a problem for normal use, but GaAs vapors may be potentially hazardous to the human body. Therefore, never crush, heat to the maximum storage temperature or higher, or place the product in your mouth.

In addition, the following disposal methods are recommended when disposing of this product.

- 1. Engaging the services of a contractor certified in the collection, transport and intermediate treatment of items containing arsenic.
- 2. Managing the product through to final disposal as specially managed industrial waste which is handled separately from general industrial waste and household waste.
- (4) Prevention of surge current and electrostatic discharge

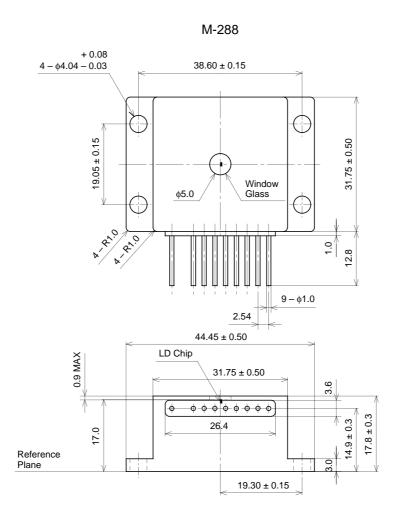
Laser diodes are most sensitive to electrostatic discharge among semiconductors. When a large current is passed through the laser diode for even an extremely short time, the strong light emitted from the laser diode promotes deterioration and then destruction of the laser diode. Therefore, note that surge current should not flow to the laser diode driving circuit from switches and others. Also, if the laser diode is handled carelessly, it may be destroyed instantly because electrostatic discharge is easily applied by a human body. Therefore, be extremely careful about overcurrent and electrostatic discharge.

(5) Use for special applications

This product is not designed or manufactured for use in equipment used under circumstances where failure may pose a risk to life and limb, or result in significant material damage, etc.

Consult your Sony sales representative when investigating use for medical, vehicle, nuclear power control or other special applications. Also, use the power supply that was designed not to exceed the optical power output specified at the absolute maximum ratings.

Package Outline Unit: mm



SONY CODE	M-288
EIAJ CODE	
JEDEC CODE	

PACKAGE MASS	150g
--------------	------