

#### Features/Benefits

Illuminated versions available

**Materials** 

- Double pole switching in
- miniature package
- Snap-in mounting
- RoHS compliant

### **Typical Applications**

- Small appliances
- Computers and peripherals
- Medical instrumentation



#### Specifications

CONTACT RATING:

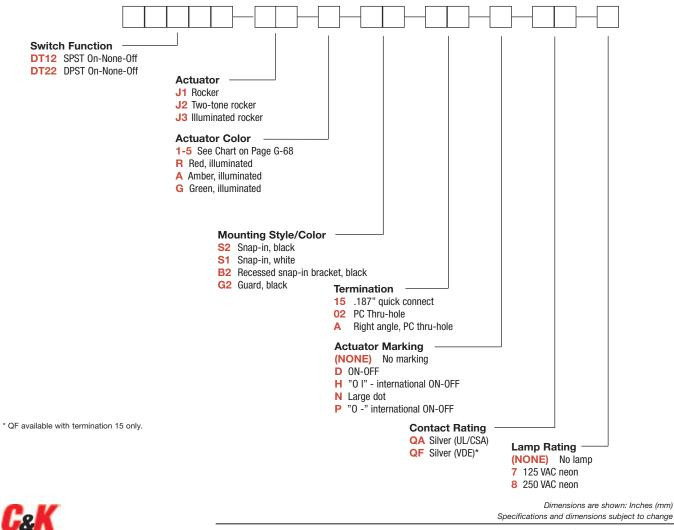
UL/CSA: 8 AMPS @ 125 VAC, 4 AMPS @ 250 VAC VDE: 10 AMPS @ 125 VAC, 6 AMPS @ 250 VAC. ELECTRICAL LIFE: 10,000 make and break cycles at full load. INSULATION RESISTANCE: 10<sup>s</sup> Ω min. DIELECTRIC STRENGTH: 1,500 VRMS @ sea level. OPERATING TEMTERATURE: -20°C to +85°C HOUSING AND ACTUATOR: 6/6 nylon (UL94V-2), black, matte finish. ILLUMINATED ACTUATOR: Polycarbonate, matte finish. CENTER CONTACTS: Silver plated, copper alloy. END CONTACTS: Silver plated AgCdo. ALL TERMINALS: Silver plated, copper alloy.

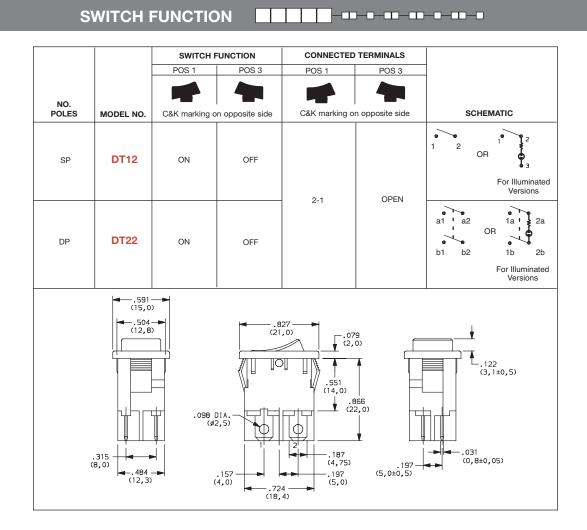
**NOTE:** Specifications and materials listed above are for switches with standard options. For information on specific and custom switches, consult Customer Service Center.

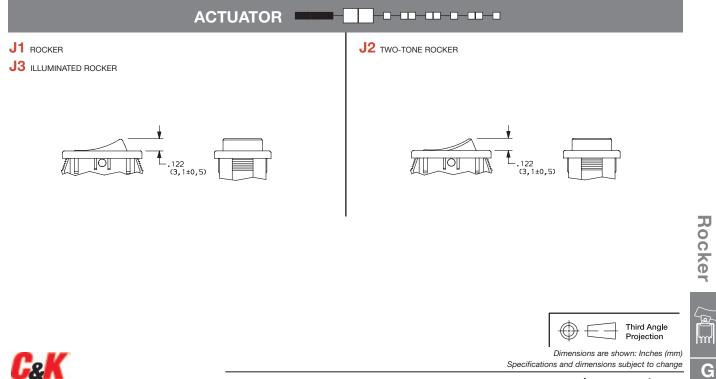
#### **Build-A-Switch**

Rocker

To order, simply select desired option from each category and place in the appropriate box. Available options are shown and described on pages G–67 through G–69. For additional options not shown in catalog, consult Customer Service Center.







ACTUATOR COLOR				
	OPTION CODE	ACTUATOR COLOR		
	2	BLACK		
For J1 only	1	WHITE		
	3	RED		
For J3 only	R	RED, ILLUMINATED		
For 55 only	Α	AMBER, ILLUMINATED		
	G	GREEN, ILLUMINATED		

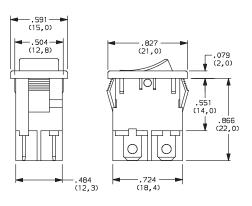
OPTION CODE	ACTUATOR COLOR TOP BOTTOM		
1	WHITE	RED	
2	WHITE	BLACK	
3	RED	WHITE	
4	BLACK	WHTE	
5	BLACK	RED	

-

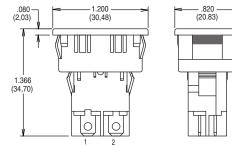
J2 actuator only

# MOUNTING STYLE/COLOR

- S2 SNAP-IN, BLACK
- S1 SNAP-IN, WHITE

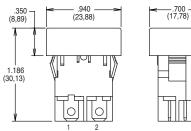


B2 RECESSED SNAP-IN BRACKET, BLACK



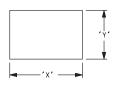
NOTE: Available with DT102 switch functions only.

G2 GUARD, BLACK





PANEL MOUNTING



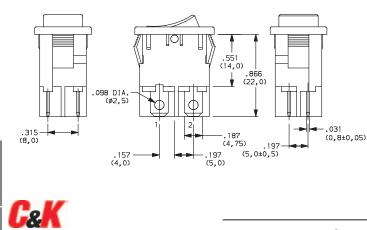
PANEL THICKNESS	ESS "X" "Y"	
0.030-0.049 (0,75-1,25)	0.756004 (19,2-0,1)	0.512+.004 (13,0+0,1)
0.049-0.079 (1,25-2,0)	0.764004 (19,4-0,1)	0.512+.004 (13,0+0,1)
0.079-0.118 (2,0-3,0)	0.780004 (19,8-0,1)	0.512+.004 (13,0+0,1)

-0-00-0

15 .187" QUICK CONNECT

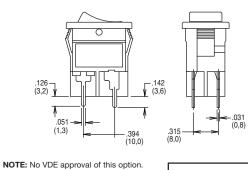
Rocker

G



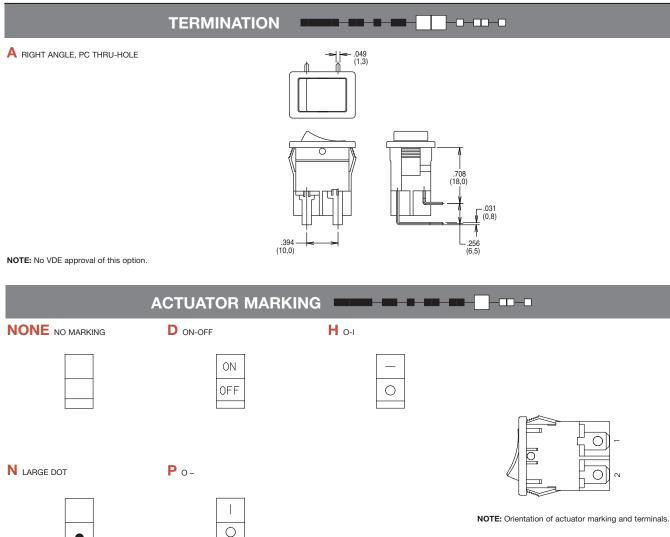
TERMINATION

### 02 PC THRU-HOLE



Third Angle Projection Dimensions are shown: Inches (mm)

Specifications and dimensions subject to change



### CONTACT MATERIAL

OPTION CODE	CONTACT AND TERMINAL MATERIAL	RATINGS	
QA	SILVER	POWER	8 AMPS @ 125 VAC; 4 AMPS @ 250 VAC (UL/CSA)
QF	SILVER	POWER	10 AMPS @ 125 VAC; 6 AMPS @ 250 VAC (VDE)

\*1 QF available with termination 15 only.

### LAMP RATING

### (NONE) NO LAMP

7 125 VAC 33kΩ NEON

8 250 VAC 150kΩ NEON

C&K

<u>@</u>\_\_\_

TIT

G





Dimensions are shown: Inches (mm) Specifications and dimensions subject to change

1-0