

TAI-SAW TECHNOLOGY CO., LTD.

No. 3, Industrial 2nd Rd., Ping-Chen Industrial District, Taoyuan, 324, Taiwan, R.O.C.

TEL: 886-3-4690038 E-mail: tstsales@mail.taisaw.com

FAX: 886-3-4697532

Web: www.taisaw.com

Approval Sheet For Product Specification

Product Name: VCTCXO SMD 3.2x2.5 2	6.000MHz
ΓST Parts No.: TX0161A	
Customer Parts No.:	
Company:	
Division:	
Approved by:	· ·
Date:	
Checked by: <u>CC Hsu</u> Cu(4
Approved by: Robert Chang	Det Chap
Date: 1/19/2010	<u> </u>

- 1. Customer signed back is required before TST can proceed with sample build and receive orders.
- 2. Orders received without customer signed back will be regarded as agreement on the specifications.
- 3. Any specifications changes must be approved upon by both parties and a new revision of specifications shall be released to reflect the changes.



TAI-SAW TECHNOLOGY CO., LTD. VCTCXO SMD 3.2x2.5 26.000MHz

MODEL NO.: TX0161A REV. NO.: 6

Revise:

Rev.	Rev. Page	Rev. Account	Date	Ref. No.	Revised by
6	N/A	Change marking	1/19/10'		C.C. Hsu



TAI-SAW TECHNOLOGY CO., LTD.

No. 3, Industrial 2nd Rd., Ping-Chen Industrial District,
Taoyuan, 324, Taiwan, R.O.C.
TEL: 886-3-4690038 FAX: 886-3-4697532
E-mail: tstsales@mail.taisaw.com Web: www.taisaw.com

VCTCXO SMD 3.2x2.5 26.000MHz

MODEL NO.: TX0161A REV. NO.: 6

Features:

Ultra Miniature SMD Package

Good Frequency Stability

Good Phase Noise Response

RoHS Compliant Lead free Lead-free soldering

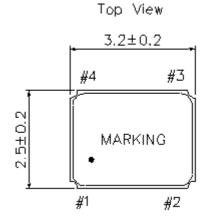
Description and Applications:

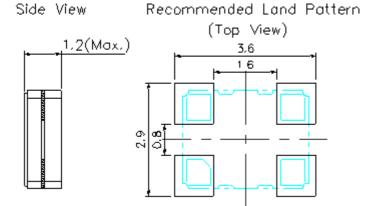
Surface mount 3.2mmx2.5mm VCTCXO for for use in wireless communications devices

Electrical Specifications:

TX0161A	Specifications
Nominal Frequency, Fo	26.000000 MHz
Storage Temperature Range	-40°C to +85°C
Operating Temperature Range	-20°C to +75°C
Power Supply Voltage, Vcc	2.8 V
Output Voltage with Load 10pF//10KΩ, Vout	0.8 Vp-p min
Power Supply Current, Icc	2.0 mA max
Control Voltage, Vcon	1.4 +/- 1.0 V
Frequency Tolerance (Vcon=1.4V) after Reflow	+/- 1.5 ppm max @ 25°C +/- 3°C
Frequency Stability a. Vs. Temperature (-20~75°C) b. Vs. Supply Voltage varied 2.8V+/-10% c. Vs. Load varied +/-10%	+/- 2.5 ppm +/- 0.2 ppm +/- 0.2 ppm
Vcon Frequency Control Range (1.4+/-1.0 V)	+/-8 ~ +/-14 ppm/V
Start Up Time (90% of final RF level in Vp-p)	2.0 msec max.
Harmonics	-5.0 dBc max
SSB Phase Noise (@1KHz Carrier Offset)	-130 dBc/Hz max
Aging	+/-1.0 ppm/year @25°C

Mechanical Dimensions (mm):





3.08 TYP. 1.80 TYP. #1 #2

Bottom View

Unit:mm

Pin Out for VCTCXO						
Pin#	Pin Connections					
1	Vc					
2	Ground					
3	Output					
4	Vec					

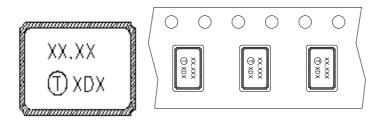
Marking:

2.38 TYP.

Line 1: Customer Frequency (26.00)

#4

Line 2: TST Logo + Crystal Product Code + Date Code



0.60

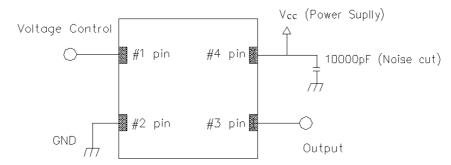
Product Code Table

	2009 2010		2011	2012	
Year	2013	2014	2015	2016	
	2017	2018	2019	2020	
product code	X	X	<u>X</u>	<u>X</u>	

Date Code Table

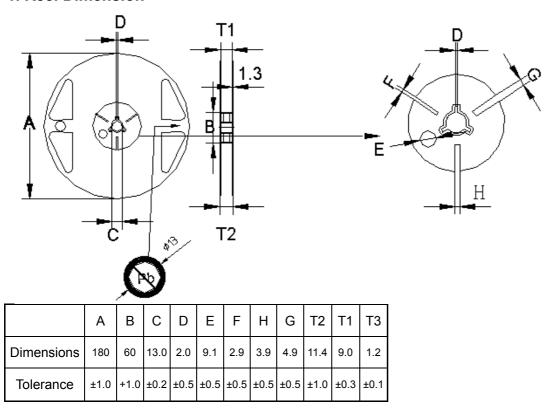
WK01	WK02	WK03	WK04	WK05	WK06	WK07	WK08	WK09	WK10	WK11	WK12	WK13
Α	В	С	D	E	F	G	Н	I	J	K	L	М
WK14	WK15	WK16	WK17	WK18	WK19	WK20	WK21	WK22	WK23	WK24	WK25	WK26
N	0	Р	Q	R	S	Т	U	V	W	Х	Υ	Z
WK27	WK28	WK29	WK30	WK31	WK32	WK33	WK34	WK35	WK36	WK37	WK38	WK39
а	b	С	d	е	f	g	h	i	j	k	I	m
WK40	WK41	WK42	WK43	WK44	WK45	WK46	WK47	WK48	WK49	WK50	WK51	WK52
n	0	р	q	r	s	t	u	٧	w	х	V	z

Recommended Circuit

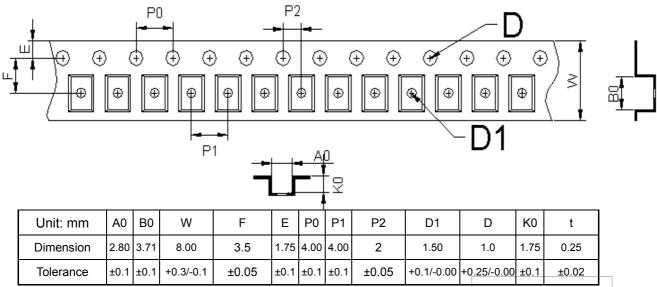


Packing (mm):

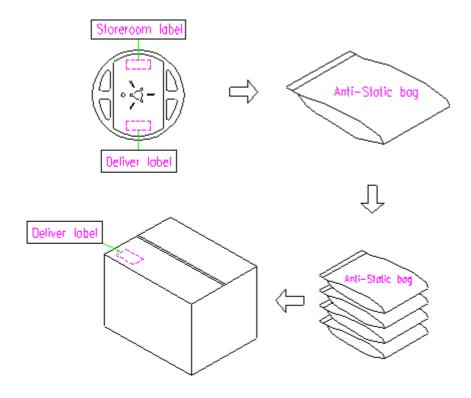
1. Reel Dimension



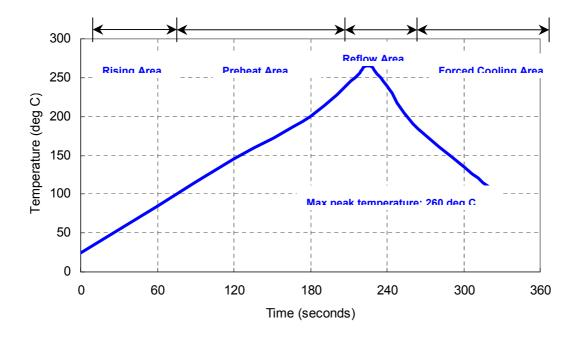
2. Tape Dimension



Packing Quantity/Packing:



Reflow Profile:



Notes of the Usage:

- 1. Touch the solder iron at 260+/-5 deg C onto the leads for 10+/-2 sec max or touch the solder at 350+/-5 deg C onto the leads for 3+/-0.5 sec.
- 2. In the customer's reflow process, if it will remain some mechanical stress at the soldering terminals, also make some cracks on the soldering termination. Some cracks will cause open or short circuit and cause of thermal increasing or smoking. Don't make any excess mechanical stress to soldering points.
- 3. In case of giving a heavy shock to the products, it may make an open or short circuit and cause of thermal increasing and smoking. To avoid heavy shock impact applying to products is strictly required.

Notes of the Storage:

- 1. To keep products under the condition at the room temperature (-5~35 deg C) with normal humidity (45~75%). Absorption of moisture and dewdrop may make inferiority of characteristics and a short circuit.
- Oxidization of terminals shall make the solderability more inferior. Dusts and corrosive gas will make a cause of the open or short circuit. Keep it in the clean place where is not in dusty and no corrosive gas.
- 3. Use the unti-static material to the storage package.
- 4. Don't put any excess weight to the VCTCXO in the storage process.
- 5. Don't move the product from the cold place to the hot place in the short time, otherwise it may make some dew-drop, then a short circuit may happen in case.
- 6. Storage periods should be maximum 6 months under condition of above item 1 after delivery from TST factory.
- 7. Once open the bag, there is possibility of electrical characteristics deterioration due to absorption of moisture. So, please use parts within 7 days after opening the bag.
- 8. If you have to keep parts without using after opening the bag, please put the drying agent in the bag, fold the bag and keep it in the place where temperature and humidity are controlled (nitrogen atmosphere box etc.)