TOSHIBA

TOSHIBA LED lamps

TL19W01-W(T32

\bigcirc Surface-mount devices

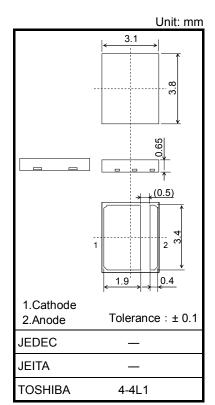
- 3.1 (L) mm \times 3.8 (W) mm \times 0.65 (H) mm size
- High luminous flux LED: 110 lm(typ.) @IF=300 mA
- Color: white (4000K)
- Reflow-soldering is available
- Applications : general lighting and etc.

Color and Material

Part Number	Color	Material
TL19W01-W	White (4000K)	InGaN

Absolute Maximum Ratings (Ta = 25°C) (Note.1)

Characteristics	Symbol	Rating	Unit
Forward Current (Note.2)	١ _F	350	mA
Pulse current (Note.3)	I _{FP}	400	mA
Power Dissipation	PD	1.33	W
Operating Temperature	T _{opr}	-40 to 100	°C
Storage Temperature	T _{stg}	-40 to 100	°C
Junction Temperature	Tj	120	°C



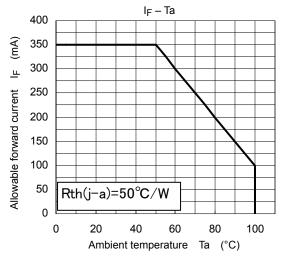
Weight: 0.017 g (typ.)

Note 1: Using continuously under heavy loads (e.g. the application of high temperature/current/voltage and the significant change in temperature, etc.) may cause this product to decrease in the

reliability significantly even if the operating conditions (i.e. operating temperature/current/voltage, etc.) are within the absolute maximum ratings.

Please design the appropriate reliability upon reviewing the Toshiba Semiconductor Reliability Handbook ("Handling Precautions"/"Derating Concept and Methods") and individual reliability data (i.e. reliability test report and estimated failure rate, etc).

Note 2: The junction-to-ambient thermal resistance, Rth(j-a), should be kept below 50°C/W so that the TL19W01-W(T32) is not exposed to a condition beyond the absolute maximum ratings. Rth(j-a): Thermal resistance from the LED junction to ambient temperature



Note 3: Pulse width 10ms, Duty 1/10

Electrical Characteristics (Ta = 25°C)

Characteristics	Symbol	Test condition	Min	Тур.	Max	Unit
Forward Voltage (Note 4)	VF	I _F =300 mA	2.9	3.3	3.8	V
Reverse Voltage	V _R	I _R = 1 mA	_	0.75	_	V
Thermal Resistance (Note 5)	Rth(j-s)	I _F = 300 mA	_	9	_	° C/W

Note 4: VF rank classification

The specification on the following table is used for V_F classification of LEDs in Toshiba facility. Each reel includes the same rank LEDs. Let the delivery ratio of each rank be unquestioned.

Part Number			Forward Vo	oltage V _F	
i alt ivun	Fait Number		Тур.	Max	١ _F
TL19W01-W(T32		2.9	3.3	3.8	
	1	2.9	_	3.2	300
	2	3.2	_	3.5	300
	3	3.5	_	3.8	
Unit			V		mA

Ta=25°C Tolerance: +/-0.1V

Note 5: Rth(j-s): Thermal resistance from the LED junction to solder point.

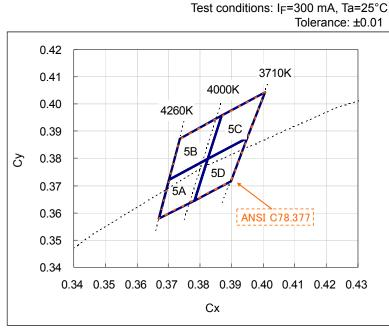
Optical Characteristics (Ta = 25°C)

Characteristics	Symbol	Test condition	Min	Тур.	Max	Unit
Chromaticity	C _x	I _F =300 mA (Note 6)			_	
Chromaticity	Cy	I _F =300 mA	(Note 6)		_	
Color temperature	CCT	I _F =300 mA	—	4000	—	К
Luminous flux (Note 7)	Φv	I _F = 300 mA	90	110	130	lm
Color rendering index	Ra	I _F = 300 mA		65		

Note 6: Chromaticity classification

The product is classified at the following chromaticity coordinate groups.

Each reel includes the same rank LEDs. Let the delivery ratio of each rank be unquestioned.



	Cx	Су
	0.3670	0.3578
5A	0.3702	0.3722
JA	0.3825	0.3798
	0.3783	0.3646
	0.3702	0.3722
5B	0.3736	0.3874
50	0.3869	0.3958
	0.3825	0.3798
	0.3825	0.3798
5C	0.3869	0.3958
50	0.4006	0.4044
	0.3950	0.3875
	0.3783	0.3646
5D	0.3825	0.3798
50	0.3950	0.3875
	0.3898	0.3716
		•

Note 7: Φ_V rank classification

The specification on the following table is used for F classification of LEDs in Toshiba facility. Each reel includes the same rank LEDs. Let the delivery ratio of each rank be unquestioned.

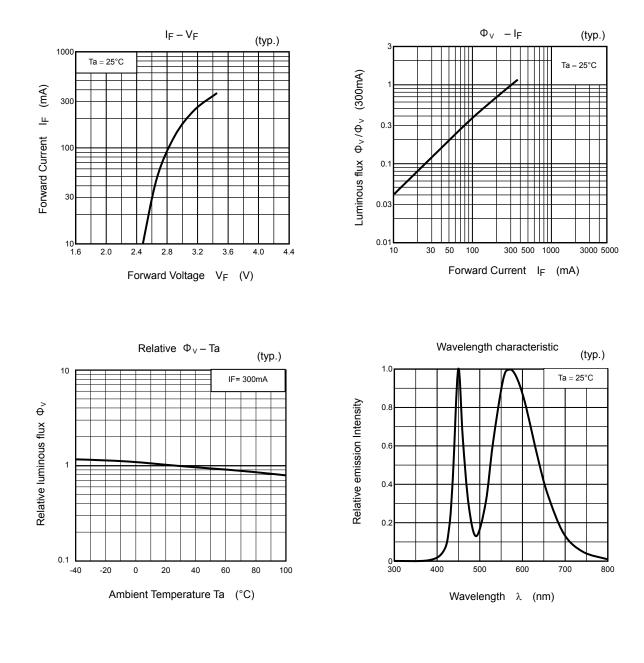
				Tolera	Ta=25°C nce: +/-10%
Part Number			Luminous	flux Φ_v	
Faithui		Min	Тур.	Max	١ _F
TL19W01-	TL19W01-W(T32		110	130	
	B09	90	_	100	
	B10	100	_	110	300
	B11	110	_	120	
	B12	120		130	
Unit			lm		mA

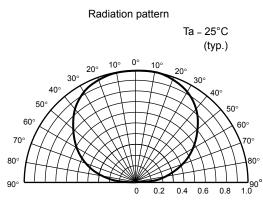
Cautions

- The product is sensitive to electrostatic and care must be fully taken when handling products. Particularly in the case that an over-voltage shall be applied, the overflowed energy may cause damage to or possibly result in destruction of the product. Users shall take absolutely secure countermeasures against electrostatic and surge when handling the product.
- This product is designed as a general display light source usage, and it has applied the measurement standard that matched with the sensitivity of human's eyes. Therefore, it is not intended for usage of functional application (ex. Light source for sensor, optical communication and etc) except general display light source.
- Please note the handling of products during evaluation.
- 1. Please do not apply pressure to the upper surface of the product with finger, tweezers, and others. Failure of product to light up may occur due to package deformation, wire deformation and/or disconnection.
- 2. Should tweezers be used in product handling, one with flat surfaces is recommended.
- 3. Please handle the product widthwise.
- 4. Please do not drop the product. There is a possibility for package transformation etc. to occur when the product is dropped.
- 5. Please do not stack the Printed Circuit Boards on which the product is mounted to prevent damages to product surface. Also, please note not to damage the surface of the product with cushioning material etc. Surface damage to the product may influence their optical characteristics.

TOSHIBA

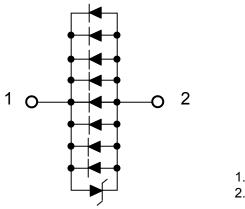
TL19W01-W







Pin connection



1. Cathode 2. Anode

TOSHIBA

Packaging

This LED device is packed in an aluminum envelope with a silica gel and a moisture indicator to avoid moisture absorption. The optical characteristics of the device may be affected by exposure to moisture in the air before soldering and the device should therefore be stored under the following conditions:

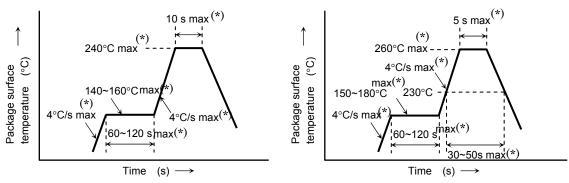
- This moisture proof bag may be stored unopened within 12 months at the following conditions. Temperature: 5°C~30°C Humidity: 90% (max)
- 2. After opening the moisture proof bag, the device should be assembled within 168 hours in an environment of 5°C to 30°C/60% RH or below.
- 3. If upon opening, the moisture indicator card shows humidity 30% or above (Color of indication changes to pink) or the expiration date has passed, the device should be baked in taping with reel. After baking, use the baked device within 72 hours, but perform baking only once. Baking conditions: 60±5°C, for 24 to 48 hours.
 Expiration date: 12 months from cooling date, which is imprinted on the label affived.
- Expiration date: 12 months from sealing date, which is imprinted on the label affixed.
- 4. Repeated baking can cause the peeling strength of the taping to change, then leads to trouble in mounting.
- 5. If the packing material of laminate would be broken, the hermeticity would deteriorate. Therefore, do not throw or drop the packed devices.

Mounting Method

Soldering

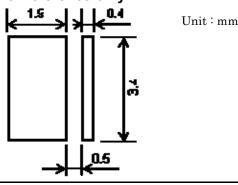
Reflow soldering (example)
 Temperature profile for Pb soldering (example)

Temperature profile for Pb-free soldering (example)



- The product is evaluated using above reflow soldering conditions. No additional test is performed exceed the condition (i.e. the condition more than (*)MAX values) as a evaluation. Please perform reflow soldering under the above conditions.
- Please perform the first reflow soldering with reference to the above temperature profile and within 168 h of opening the package.
- Second reflow soldering In case of second reflow soldering should be performed within 168 h of the first reflow under the above conditions. Storage conditions before the second reflow soldering: 30°C, 60% RH (max)
- When any soldering corrections are made manually, a hot-plate should be used and do not use soldering iron. (only once at each soldering point)
- Do not perform wave soldering.

Land pattern dimensions for reference only



Cleaning

TOSHIBA

When cleaning is required after soldering, Toshiba recommends the following cleaning solvents. It is confirmed that these solvents have no effect on semiconductor devices in our dipping test (under the recommended conditions). In selecting the one for your actual usage, please perform sufficient review on washing condition, using condition and etc.

ASAHI CLEAN AK-225AES	: (made by ASAHI GLASS)
KAO CLEAN TROUGH 750HS	: (made by KAO)
PINE ALPHA ST-100S	: (made by ARAKAWA CHEMICAL)

Precautions when Mounting

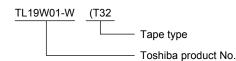
Do not apply force to the plastic part of the LED under high-temperature conditions. To avoid damaging the LED plastic, do not apply friction using a hard material. When installing the PCB in a product, ensure that the device does not come into contact with other components.

Tape Specifications

1. Product number format

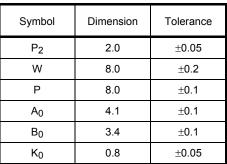
The type of package used for shipment is denoted by a symbol suffix after the product number. The method of classification is as below. (this method, however does not apply to products whose electrical characteristics differ from standard Toshiba specifications)

- Tape Type: T32 (8-mm pitch) (1)
- (2)Example

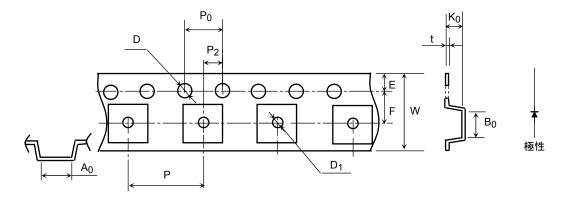


Tape dimensions 2.

Symbol	Dimension	Tolerance	Symbol	Dimension
D	1.5	+0.1/-0	P ₂	2.0
E	1.75	±0.1	W	8.0
P ₀	4.0	±0.1	Р	8.0
t	0.3	±0.05	A ₀	4.1
F	3.5	±0.05	B ₀	3.4
D ₁	1.1	±0.1	K ₀	0.8



Unit: mm

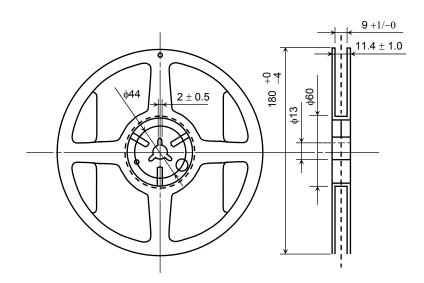


TL19W01-W(T32

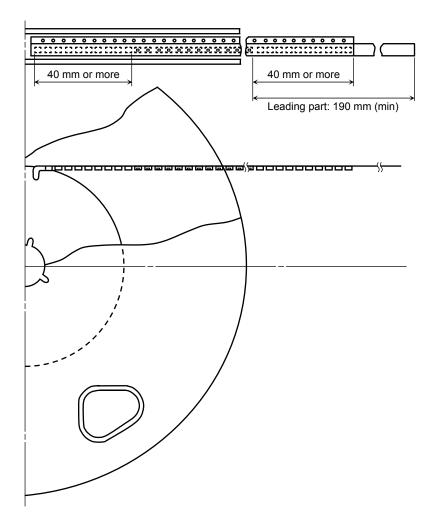
3. Reel dimensions

TOSHIBA

Unit: mm



4. Leader and trailer sections of tape





5. Packing form

(1) Packing quantity

Reel	1,000 pcs
Carton	5,000 pcs


(2) Packing form: Each reel is sealed in an aluminum pack with silica gel.

6. Label format

(1) Example : TL19W01-W(T32

P/N:					TOSHIBA
TYPE	TL19W01-W(T32				
ADDC	ххх		Q'TY	1,000 pcs	
1) _{XXXXXX} 3) _(XXXXX)	2) _{XXXXXXXX}	4) _X	_{KX} 5) _X	xxx	
6) xxxxxx	xxx				

 $^{7)} \rm Use$ under 5-30degC/60%RH within 168h



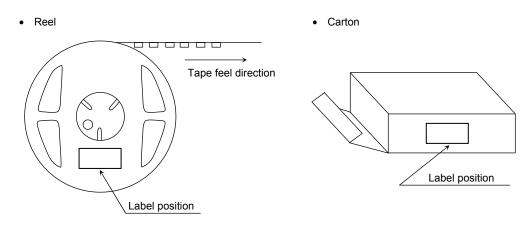
(1) 1 Contents about Note section (Each example means the contents are different for each lot.)

Information for customers use	Information for Toshiba use		
1) Lot code	4) Management code		
Example: 2707C2B	Example: 015 32G		
2) Key code	5) Packing quantity		
Example: 12345 Example: 1000			
3) Rank symbol	6) Product information (refer to section (1)-2)		
Example: 1AB102	E6SBN-0Wxxx-0B		
	7) Storage condition after opening		
	Use under 5-30 degC/60%RH within 168h		

(1)-2 Explanations for "ADDC" and "Product information"

	ADDC	Product information
Assembled in domestic :	(L1	A35
Assembled in overseas :	(L2	135

(2) Label location



• The aluminum package in which the reel is supplied also has the label attached to center of one side.

RESTRICTIONS ON PRODUCT USE

- Toshiba Corporation, and its subsidiaries and affiliates (collectively "TOSHIBA"), reserve the right to make changes to the information in this document, and related hardware, software and systems (collectively "Product") without notice.
- This document and any information herein may not be reproduced without prior written permission from TOSHIBA. Even with TOSHIBA's written permission, reproduction is permissible only if reproduction is without alteration/omission.
- Though TOSHIBA works continually to improve Product's quality and reliability, Product can malfunction or fail. Customers are responsible for complying with safety standards and for providing adequate designs and safeguards for their hardware, software and systems which minimize risk and avoid situations in which a malfunction or failure of Product could cause loss of human life, bodily injury or damage to property, including data loss or corruption. Before customers use the Product, create designs including the Product, or incorporate the Product into their own applications, customers must also refer to and comply with (a) the latest versions of all relevant TOSHIBA information, including without limitation, this document, the specifications, the data sheets and application notes for Product and the precautions and conditions set forth in the "TOSHIBA Semiconductor Reliability Handbook" and (b) the instructions for the application with which the Product will be used with or for. Customers are solely responsible for all aspects of their own product design or applications; (b) evaluating and determining the applicability of any information contained in this document, or in charts, diagrams, programs, algorithms, sample application circuits, or any other referenced documents; and (c) validating all operating parameters for such designs and applications. TOSHIBA ASSUMES NO LIABILITY FOR CUSTOMERS' PRODUCT DESIGN OR APPLICATIONS.
- Product is intended for use in general electronics applications (e.g., computers, personal equipment, office equipment, measuring equipment, industrial robots and home electronics appliances) or for specific applications as expressly stated in this document. Product is neither intended nor warranted for use in equipment or systems that require extraordinarily high levels of quality and/or reliability and/or a malfunction or failure of which may cause loss of human life, bodily injury, serious property damage or serious public impact ("Unintended Use"). Unintended Use includes, without limitation, equipment used in nuclear facilities, equipment used in the aerospace industry, medical equipment, equipment used for automobiles, trains, ships and other transportation, traffic signaling equipment, equipment used to control combustions or explosions, safety devices, elevators and escalators, devices related to electric power, and equipment used in finance-related fields. Do not use Product for Unintended Use unless specifically permitted in this document.
- Do not disassemble, analyze, reverse-engineer, alter, modify, translate or copy Product, whether in whole or in part.
- Product shall not be used for or incorporated into any products or systems whose manufacture, use, or sale is prohibited under any applicable laws or regulations.
- The information contained herein is presented only as guidance for Product use. No responsibility is assumed by TOSHIBA for any infringement of patents or any other intellectual property rights of third parties that may result from the use of Product. No license to any intellectual property right is granted by this document, whether express or implied, by estoppel or otherwise.
- ABSENT A WRITTEN SIGNED AGREEMENT, EXCEPT AS PROVIDED IN THE RELEVANT TERMS AND CONDITIONS OF SALE FOR PRODUCT, AND TO THE MAXIMUM EXTENT ALLOWABLE BY LAW, TOSHIBA (1) ASSUMES NO LIABILITY WHATSOEVER, INCLUDING WITHOUT LIMITATION, INDIRECT, CONSEQUENTIAL, SPECIAL, OR INCIDENTAL DAMAGES OR LOSS, INCLUDING WITHOUT LIMITATION, LOSS OF PROFITS, LOSS OF OPPORTUNITIES, BUSINESS INTERRUPTION AND LOSS OF DATA, AND (2) DISCLAIMS ANY AND ALL EXPRESS OR IMPLIED WARRANTIES AND CONDITIONS RELATED TO SALE, USE OF PRODUCT, OR INFORMATION, INCLUDING WARRANTIES OR CONDITIONS OF MERCHANTABILITY, FITNESS FOR A PARTICULAR PURPOSE, ACCURACY OF INFORMATION, OR NONINFRINGEMENT.
- Do not use or otherwise make available Product or related software or technology for any military purposes, including without limitation, for the design, development, use, stockpiling or manufacturing of nuclear, chemical, or biological weapons or missile technology products (mass destruction weapons). Product and related software and technology may be controlled under the Japanese Foreign Exchange and Foreign Trade Law and the U.S. Export Administration Regulations. Export and re-export of Product or related software or technology are strictly prohibited except in compliance with all applicable export laws and regulations.
- Please contact your TOSHIBA sales representative for details as to environmental matters such as the RoHS compatibility of Product. Please use Product in compliance with all applicable laws and regulations that regulate the inclusion or use of controlled substances, including without limitation, the EU RoHS Directive. TOSHIBA assumes no liability for damages or losses occurring as a result of noncompliance with applicable laws and regulations.