EVERLIGHT EVERLIGHT ELECTRONICS CO.,LTD.

Technical Data Sheet

0603 Package Chip LED(0.4mm Height)

19-217/Y5C-AQ2R2/3T

Features

- Package in 8mm tape on 7" diameter reel.
- Compatible with automatic placement equipment.
- Compatible with infrared and vapor phase reflow solder process.
- Mono-color type.
- Pb-free
- The product itself will remain with in RoHS compliant Version.

Descriptions

- The 19-217 SMD LED is much smaller than lead frame type components, thus enable smaller board size, higher packing density, reduced storage space and finally smaller equipment to be obtained.
- Besides, lightweight makes them ideal for miniature applications. etc.

Applications

- Backlighting in dashboard and switch.
- Telecommunication: indicator and backlighting in telephone and fax.
- Flat backlight for LCD, switch and symbol.
- General use.

Device Selection Guide

D. AN	Chip	E M. I C. I.	Resin Color	
Part No.	Material	Emitted Color		
19-217/Y5C-AQ2R2/3T	AlGaInP	Brilliant Yellow	Water Clear	



Everlight Electronics Co., Ltd. Device No:SZDSE-197-Y13

Prepared date:14-Aug-2007

Prepared by: Zhouhua

http://www.everlight.com

Release Date:2008-09-20 00:16:11.0

Page: 1 of 10

Expired Period: Forever

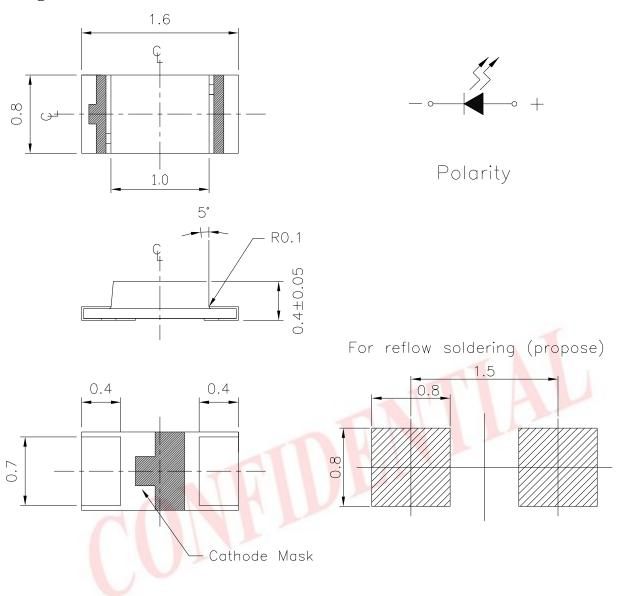
Rev 1

Revision : 1 LifecyclePhase:正式發行

EVERLIGHT ELECTRONICS CO.,LTD.

19-217/Y5C-AQ2R2/3T

Package Outline Dimensions



Note: The tolerances unless mentioned is ± 0.1 mm, Unit = mm

http://www.everlight.com

Absolute Maximum Ratings (Ta=25

Parameter	Symbol	Rating	Unit
Reverse Voltage	V_R	5	V
Forward Current	I_{F}	25	mA
Peak Forward Current (Duty 1/10 @1KHz)	$ m I_{FP}$	60	mA
Power Dissipation	P_d	60	mW
Electrostatic Discharge(HBM)	ESD	2000	V
Operating Temperature	Topr	-40 ~ +85	
Storage Temperature	Tstg	-40 ~ +90	
Soldering Temperature	Tsol	Reflow Soldering: Hand Soldering: 3	

Electro-Optical Characteristics (Ta=25)

Parameter	Symbol	Min.	Тур.	Max.	Unit	Condition
Luminous Intensity	I_{v}	90.0		180	mcd	
Viewing Angle	2 1/2	4	120	1-1-	deg	
Peak Wavelength	p	H	591		nm	1 20 4
Dominant Wavelength	d	585.5		594.5	nm	I _F =20mA
Spectrum Radiation Bandwidth			15		nm	
Forward Voltage	V_{F}	1.7	2.0	2.4	V	
Reverse Current	I_R			10	μA	V _R =5V

Notes:

- 1. Tolerance of Luminous Intensity ±11%
- 2. Tolerance of Dominant Wavelength ±1nm



Bin Range Of Dom. Wavelength

Group	Bin	Min	Max	Unit	Condition
	D3	585.5	588.5		I _F =20mA
A	D4	588.5	591.5	nm	
	D5	591.5	594.5		

Bin Range Of Luminous Intensity

Bin	Min	Max	Unit	Condition
Q2	90.0	112		
R1	112	140	mcd	I _F =20mA
R2	140	180		

Notes:

1.Tolerance of Luminous Intensity ±11%

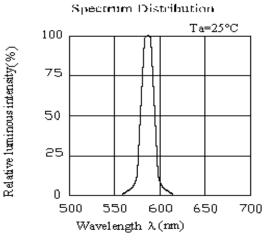
2.Tolerance of Dominant Wavelength ±1nm

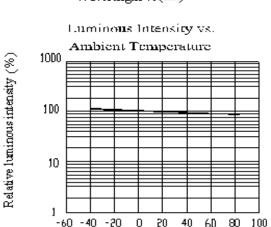
Rev 1 Page: 4 of 10 Release Date: 2008-09-20 00:16:11.0 Prepared by: Zhouhua Expired Period: Forever

EVERLIGHT EVERLIGHT ELECTRONICS CO.,LTD.

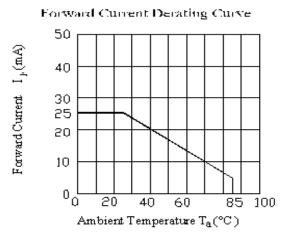
19-217/Y5C-AQ2R2/3T

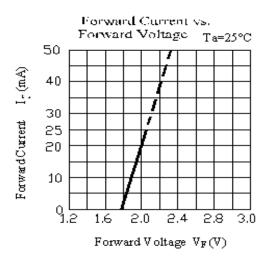
Typical Electro-Optical Characteristics Curves

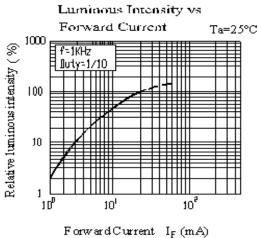


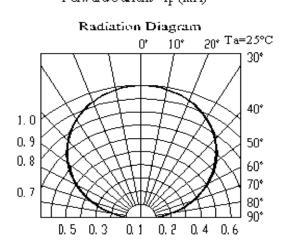


Ambient Temperature Ta(°C)









Label explanation

CAT: Luminous Intensity Rank

HUE: Dom. Wavelength Rank

REF: Forward Voltage Rank



Reel Dimensions 2.2±0.5 9.0±1.0 12.0±1.0

Note: The tolerances unless mentioned is ± 0.1 mm, Unit = mm

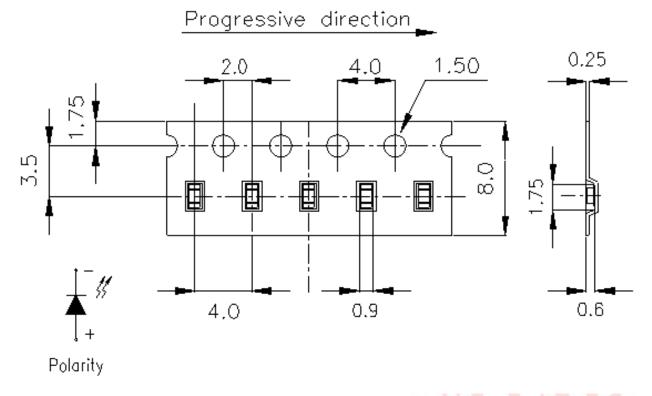
http://www.everlight.com



EVERLIGHT EVERLIGHT ELECTRONICS CO.,LTD.

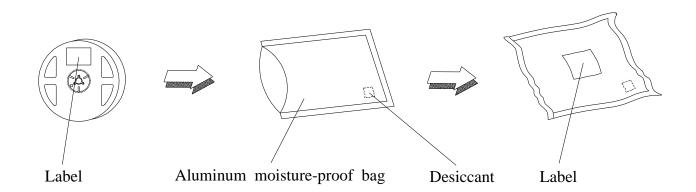
19-217/Y5C-AQ2R2/3T

Carrier Tape Dimensions: Loaded quantity 3000 PCS per reel



Note: The tolerances unless mentioned is ± 0.1 mm, Unit = mm

Moisture Resistant Packaging



Reliability Test Items And Conditions

The reliability of products shall be satisfied with items listed below.

Confidence level: 90%

LTPD: 10%

No.	Items	Test Condition	Test Hours/Cycles	Sample Size	Ac/Re
1	Reflow Soldering	Temp.: 260 ±5 Min. 5sec.	6 Min.	22 PCS.	0/1
2	Temperature Cycle	H: +100 15min 5 min L: -40 15min	300 Cycles	22 PCS.	0/1
3	Thermal Shock	H: +100 5min 10 sec L: -10 5min	300 Cycles	22 PCS.	0/1
4	High Temperature Storage	Temp.: 100	1000 Hrs.	22 PCS.	0/1
5	Low Temperature Storage	Temp. : -40	1000 Hrs.	22 PCS.	0/1
6	DC Operating Life	$I_F = 20 \text{ mA}$	1000 Hrs.	22 PCS.	0/1
7	High Temperature / High Humidity	85 / 85% RH	1000 Hrs.	22 PCS.	0/1

Rev 1 Page: 8 of 10 Release Date:2008-09-20 00:16:11.0 Prepared by:Zhouhua Expired Period: Forever

Precautions For Use

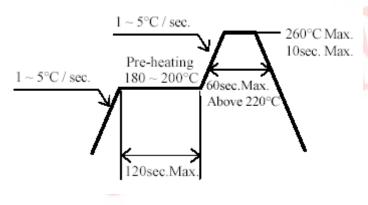
1. Over-current-proof

Customer must apply resistors for protection, otherwise slight voltage shift will cause big current change (Burn out will happen).

- 2. Storage
 - 2.1 Do not open moisture proof bag before the products are ready to use.
- 2.2 Before opening the package: The LEDs should be kept at 30 or less and 90%RH or less.
- 2.3 After opening the package: The LED's floor life is 1 year under 30 or less and 60% RH or less. If unused LEDs remain, it should be stored in moisture proof packages.
- 2.4 If the moisture absorbent material (silica gel) has faded away or the LEDs have exceeded the storage time, baking treatment should be performed using the following conditions.

Baking treatment: 60±5 for 24 hours.

- 3. Soldering Condition
- 3.1 Pb-free solder temperature profile



- 3.2 Reflow soldering should not be done more than two times.
- 3.3 When soldering, do not put stress on the LEDs during heating.
- 3.4 After soldering, do not warp the circuit board.

Rev 1 Page: 9 of 10 Release Date:2008-09-20 00:16:11.0 Prepared by:Zhouhua Expired Period: Forever

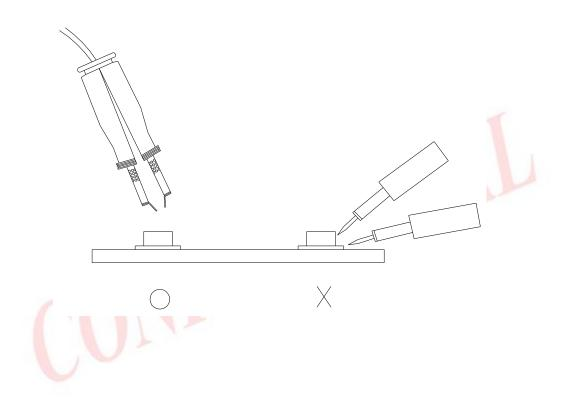


4. Soldering Iron

Each terminal is to go to the tip of soldering iron temperature less than 350 for 3 seconds within once in less than the soldering iron capacity 25W. Leave two seconds and more intervals, and do soldering of each terminal. Be careful because the damage of the product is often started at the time of the hand solder.

5.Repairing

Repair should not be done after the LEDs have been soldered. When repairing is unavoidable, a double-head soldering iron should be used (as below figure). It should be confirmed beforehand whether the characteristics of the LEDs will or will not be damaged by repairing.



EVERLIGHT ELECTRONICS CO., LTD.

Office: No 25, Lane 76, Sec 3, Chung Yang Rd, Tucheng, Taipei 236, Taiwan, R.O.C Tel: 886-2-2267-2000, 2267-9936

Fax: 886-2267-6244, 2267-6189, 2267-6306

http://www.everlight.com

http://www.everlight.com

Rev 1 Page: 10 of 10 Release Date:2008-09-20 00:16:11.0 Prepared by:Zhouhua Expired Period: Forever

LifecyclePhase:正式發行