

LASER DIODE

NX8346TB, NX8346TY

1 310 nm AlGainAs MQW-DFB LASER DIODE FOR 10 Gb/s APPLICATION

DESCRIPTION

The NX8346TB and NX8346TY are 1 310 nm Multiple Quantum Wells (MQW) structured Distributed Feed-Back (DFB) laser diode TOSA (transmitter optical subassembly) with InGaAs monitor PIN-PD in a receptacle type package designed for SFP+/XFP transceiver.

APPLICATIONS

- 10 G BASE-LW/LR
- 10 G Fibre Channel
- SONET OC-192

FEATURES

· Internal optical isolator

Optical output power

Low threshold current

 $P_f = -2 \text{ dBm}$ $I_{th} = 8 \text{ mA TYP. } @ \text{ Tc} = 25^{\circ}\text{C}$ $\text{nge} \qquad \text{Tc} = -20 \text{ to} +95^{\circ}\text{C}$

Wide operating temperature range

• InGaAs monitor PIN-PD

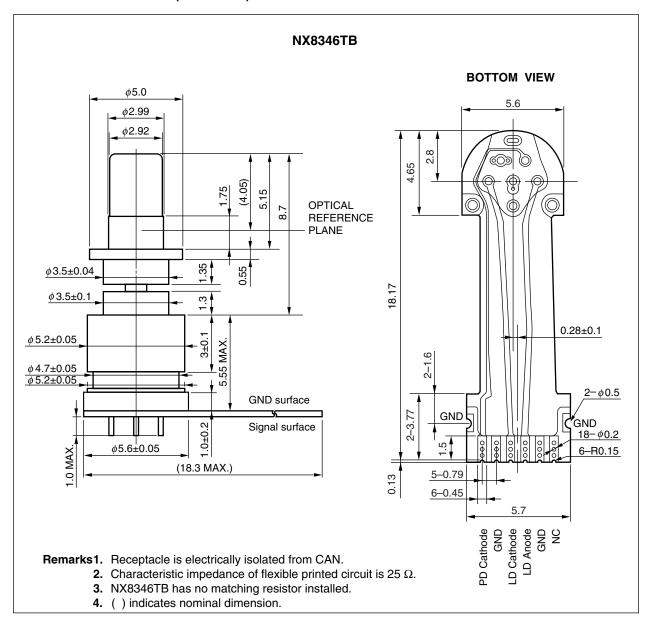


The information in this document is subject to change without notice. Before using this document, please confirm that this is the latest version.

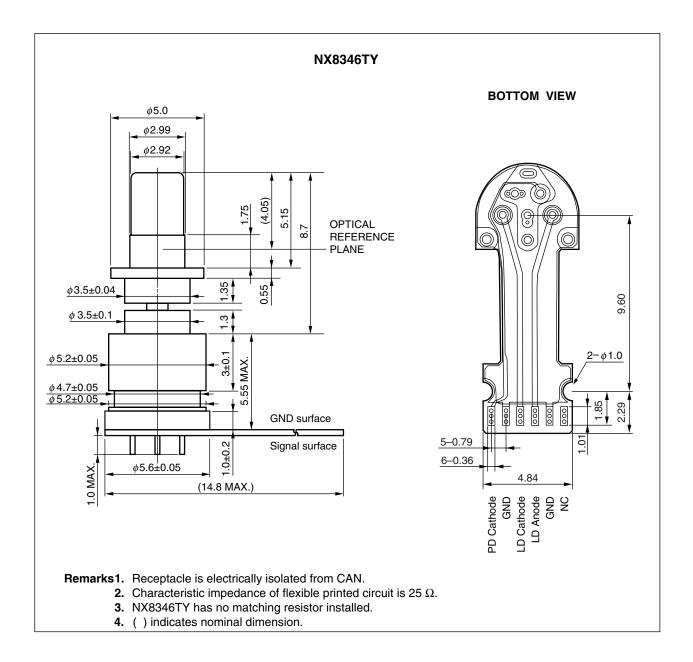
Not all products and/or types are available in every country. Please check with an NEC Electronics sales representative for availability and additional information.



PACKAGE DIMENSIONS (UNIT: mm)







ORDERING INFORMATION

Part Number	Receptacle Type	Note	
NX8346TB	LC, Electrically isolated	Differential input with flexible PCB, without matching resistor	
NX8346TY	LC, Electrically isolated	Differential input with short length flexible PCB, without matching resistor	



ABSOLUTE MAXIMUM RATINGS

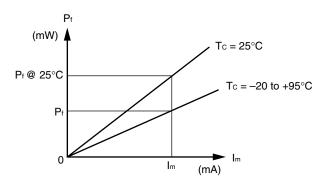
Parameter	Symbol	Ratings	Unit
Storage Temperature	T _{stg}	-40 to +95	°C
Operating Case Temperature	Tc	−20 to +95	°C
Forward Current of LD	IFLD	120	mA
Reverse Voltage of LD	V _{RLD}	2	V
Forward Current of PD	IFPD	10	mA
Reverse Voltage of PD	VRPD	20	V
Soldering Temperature (Flexible Printed Circuit)	Tsld	260 (10 sec.)	°C
Optical Output Power	Pf	5	mW



ELECTRO-OPTICAL CHARACTERISTICS (Tc = -20 to +95°C, BOL, unless otherwise specified)

Parameter	Symbol	Conditions		MIN.	TYP.	MAX.	Unit
Mean Optical Output Power	Pf				-2		dBm
Peak Emission Wavelength	λρ	CW, P _f = −2 dBm		1 290		1 330	nm
Side Mode Suppression Ratio	SMSR	CW, P _f = −2 dBm		35			dB
Threshold Current	Ith	CW, Tc = 25°C			8	15	mA
		CW		2		30	
Differential Efficiency	$\eta_{ extsf{d}}$	CW, P _f = −2 dBm, Tc = 25°C		0.020	0.025	0.040	W/A
		CW, P _f = −2 dBm		0.005		0.060	
Temperature Dependence of Differential Efficiency	$\varDelta\eta_{ ext{d}}$	$\Delta \eta_{\rm d} = 10 \log \frac{\eta_{\rm d}}{\eta_{\rm d} \left(@25^{\circ}\text{C}\right)}$		-3.5		1.5	dB
Operation Voltage	Vop	CW, Pf = -2 dBm		0.5		2.2	V
Monitor Current	Im	CW, P _f = −2 dBm		100		1 000	μΑ
Monitor Dark Current	ΙD	V _R = 3.3 V, T _C = 25°C				10	nA
		V _R = 3.3 V				500	
Rise Time	tr	20-80%	*1			50	ps
Fall Time	t _f	20-80%	*1			50	ps
Monitor PD Terminal Capacitance	Ct	V _R = 3.3 V, f = 1 MHz			6	20	pF
Relative Intensity Noise	RIN		*1			-128	dB/Hz
Tracking Error ²	γ			-1.0		1.0	dB

- *1 9.95/10.3/10.5 Gb/s, PRBS 2^{31} –1, NRZ, Duty Cycle = 50%
- *2 Tracking Error: γ



$$\gamma = \left| 10 \log \frac{P_f}{P_f @ 25^{\circ}C} \right| [dB]$$



REFERENCE

Document Name	Document No.	
Opto-Electronics Devices Pamphlet	PX10160E	

- The information in this document is current as of July, 2008. The information is subject to change
 without notice. For actual design-in, refer to the latest publications of NEC Electronics data sheets or
 data books, etc., for the most up-to-date specifications of NEC Electronics products. Not all
 products and/or types are available in every country. Please check with an NEC Electronics sales
 representative for availability and additional information.
- No part of this document may be copied or reproduced in any form or by any means without the prior
 written consent of NEC Electronics. NEC Electronics assumes no responsibility for any errors that may
 appear in this document.
- NEC Electronics does not assume any liability for infringement of patents, copyrights or other intellectual property rights of third parties by or arising from the use of NEC Electronics products listed in this document or any other liability arising from the use of such products. No license, express, implied or otherwise, is granted under any patents, copyrights or other intellectual property rights of NEC Electronics or others.
- Descriptions of circuits, software and other related information in this document are provided for illustrative purposes in semiconductor product operation and application examples. The incorporation of these circuits, software and information in the design of a customer's equipment shall be done under the full responsibility of the customer. NEC Electronics assumes no responsibility for any losses incurred by customers or third parties arising from the use of these circuits, software and information.
- While NEC Electronics endeavors to enhance the quality, reliability and safety of NEC Electronics products, customers agree and acknowledge that the possibility of defects thereof cannot be eliminated entirely. To minimize risks of damage to property or injury (including death) to persons arising from defects in NEC Electronics products, customers must incorporate sufficient safety measures in their design, such as redundancy, fire-containment and anti-failure features.
- NEC Electronics products are classified into the following three quality grades: "Standard", "Special" and "Specific".

The "Specific" quality grade applies only to NEC Electronics products developed based on a customer-designated "quality assurance program" for a specific application. The recommended applications of an NEC Electronics product depend on its quality grade, as indicated below. Customers must check the quality grade of each NEC Electronics product before using it in a particular application.

- "Standard": Computers, office equipment, communications equipment, test and measurement equipment, audio and visual equipment, home electronic appliances, machine tools, personal electronic equipment and industrial robots.
- "Special": Transportation equipment (automobiles, trains, ships, etc.), traffic control systems, anti-disaster systems, anti-crime systems, safety equipment and medical equipment (not specifically designed for life support).
- "Specific": Aircraft, aerospace equipment, submersible repeaters, nuclear reactor control systems, life support systems and medical equipment for life support, etc.

The quality grade of NEC Electronics products is "Standard" unless otherwise expressly specified in NEC Electronics data sheets or data books, etc. If customers wish to use NEC Electronics products in applications not intended by NEC Electronics, they must contact an NEC Electronics sales representative in advance to determine NEC Electronics' willingness to support a given application.

(Note)

- (1) "NEC Electronics" as used in this statement means NEC Electronics Corporation and also includes its majority-owned subsidiaries.
- (2) "NEC Electronics products" means any product developed or manufactured by or for NEC Electronics (as defined above).

M8E 02.11-1

SAFETY INFORMATION ON THIS PRODUCT



SEMICONDUCTOR LASER



AVOID EXPOSURE-Invisible Laser Radiation is emitted from this aperture

Warning Laser Beam	A laser beam is emitted from this diode during operation. The laser beam, visible or invisible, directly or indirectly, may cause injury to the eye or loss of eyesight.
	Do not look directly into the laser beam.
	Avoid exposure to the laser beam, any reflected or collimated beam.
Caution GaAs Products	This product uses gallium arsenide (GaAs). GaAs vapor and powder are hazardous to human health if inhaled or ingested, so please observe the following points.
	• Follow related laws and ordinances when disposing of the product. If there are no applicable laws and/or ordinances, dispose of the product as recommended below.
	Commission a disposal company able to (with a license to) collect, transport and dispose of materials that contain arsenic and other such industrial waste materials.
	Exclude the product from general industrial waste and household garbage, and ensure that the product is controlled (as industrial waste subject to special control) up until final disposal.
	Do not burn, destroy, cut, crush, or chemically dissolve the product.
	Do not lick the product or in any way allow it to enter the mouth.
Caution Optical Fiber	A glass-fiber is attached on the product. Handle with care. When the fiber is broken or damaged, handle carefully to avoid injury from the damaged part or fragments.