

Technical Data Sheet Top View LED With Lens

67-21BSYGC/S530-XX/TR8

Features

- P-LCC-2 package.
- High flux output.
- High current capability.
- White package.
- Optical indicator.
- Colorless clear window.
- Ideal for backlight and light pipe application.
- Inter reflector.
- Suitable for automatic placement equipment.
- Suitable for reflow and wave solder processes.
- Available on tape and reel (12mm Tape).
- Pb-free.

Descriptions

The 67-21B series is available in soft orange, red and yellow. Due to the package design, the LED has optimized light coupling by inter reflector.

This feature makes the 67-21B series LED ideal for light pipe application. The low current requirement makes this device ideal for portable equipment or any other application where power is at a premium.

Applications

- Indicator and backlight for audio and video equipment.
- Indicator and backlight in office and family equipment.
- Flat backlight for LCD's, switches and symbols.
- Light pipe application.
- General use.

Device Selection Guide

Chip	Emitted Color	Resin Color		
Material	Emitted Color	Resin Color		
AlGaInP	Brilliant Yellow Green	Water Clear		

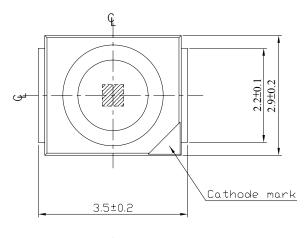


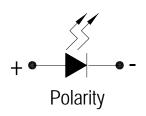


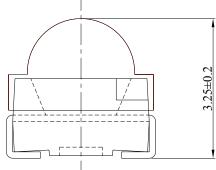
Technical Data Sheet Top View LED With Lens

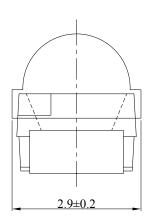
67-21BSYGC/S530-XX/TR8

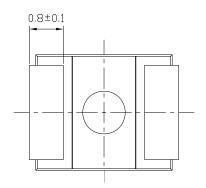
Package Dimensions



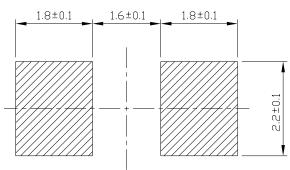








For reflow soldering (propose)



Note: The tolerances unless mentioned is ± 0.1 mm; Unit = mm



Technical Data Sheet Top View LED With Lens

67-21BSYGC/S530-XX/TR8

Absolute Maximum Ratings (Ta=25℃)

Parameter	Symbol	Rating	Unit
Reverse Voltage	V_R	5	V
Forward Current	I_{F}	25	mA
Peak Forward Current(Duty 1/10 @ 1KHz)	I_{FP}	60	mA
Power Dissipation	Pd	60	mW
Electrostatic Discharge	ESD	2000	V
Operating Temperature	Topr	-40 ~ +85	$^{\circ}\!\mathbb{C}$
Storage Temperature	Tstg	-40~ +90	$^{\circ}\!\mathbb{C}$
Soldering Temperature	Tsol	Reflow Soldering : 260 °C for 10 sec. Hand Soldering : 350 °C for 3 sec.	

Electronic Optical Characteristics ($T_a=25^{\circ}C$):

Electronic optical on		\ u			1		
Parameter	Symbol	Rank	Min.	Тур.	Max.	Unit	Condition
Luminous Intensity	Iv	Е3	105		285	mcd	IF=20mA
		E4	140		450		
		E5	175		565		
Viewing Angle	201/2			60		deg	I _F =20mA
Peak Wavelength	λρ			575		nm	I _F =20mA
Dominant Wavelength	λd		567.5		577.5	nm	IF=20mA
Spectrum Radiation Bandwidth	$ riangle \lambda$			20		nm	I _F =20mA
Forward Voltage	VF		1.7	2.0	2.4	V	I _F =20mA
Reverse Current	Ir				10	μΑ	V _R =5V

Everlight Electronics Co., Ltd.

http://www.everlight.com

Device No.: DSE-67B-013

prepared date:29-June-2007

Rev. 2

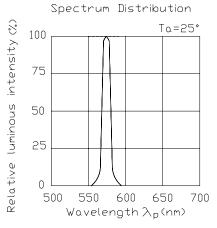
Page: 3 of 9

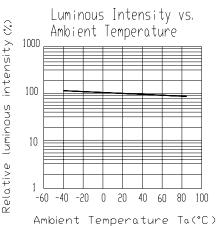
Prepared by: Ray Yuan

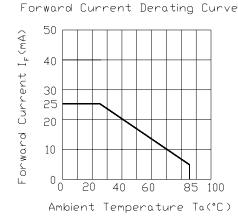
Technical Data Sheet Top View LED With Lens

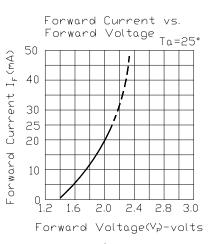
67-21BSYGC/S530-XX/TR8

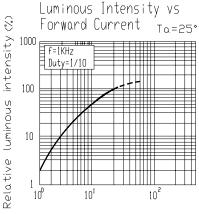
Typical Electro-Optical Characteristics Curves

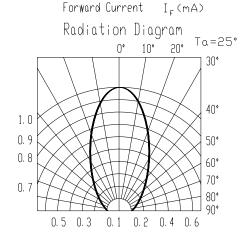














Technical Data Sheet Top View LED With Lens

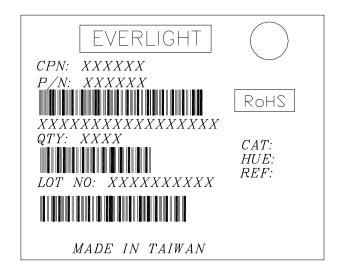
67-21BSYGC/S530-XX/TR8

Label explanation

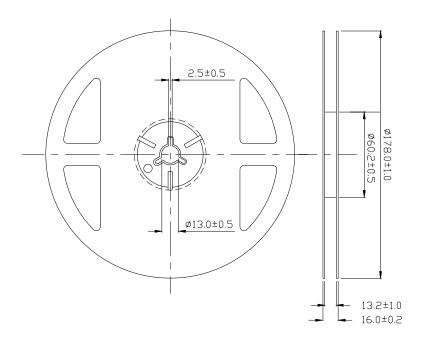
CAT: Luminous Intensity Rank

HUE: Dom. Wavelength Rank

REF: Forward Voltage Rank



Reel Dimensions



Note: The tolerances unless mentioned is ± 0.1 mm ,Unit = mm

Rev. 2

Page: 5 of 9

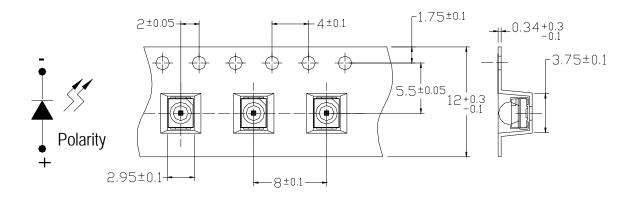
Prepared by: Ray Yuan



Technical Data Sheet Top View LED With Lens

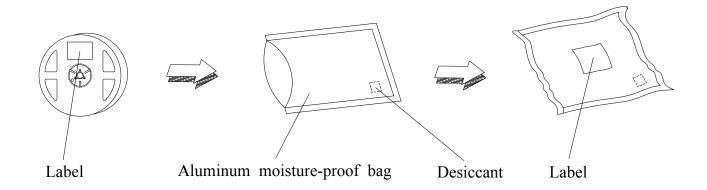
67-21BSYGC/S530-XX/TR8

Carrier Tape Dimensions: Loaded quantity 500 PCS per reel.



Note: The tolerances unless mentioned is ± 0.1 mm Unit = mm

Moisture Resistant Packaging





Technical Data Sheet Top View LED With Lens

67-21BSYGC/S530-XX/TR8

Reliability Test Items And Conditions

The reliability of products shall be satisfied with items listed below.

Confidence level: 90%

LTPD: 10%

No.	Items	Test Condition	Test Hours/Cycles	Sample Size	Ac/Re
1	Reflow Soldering	Temp. : 260°C±5°C Min. 5sec.	6 Min.	22 PCS.	0/1
2	Temperature Cycle	H:+100°C 15min ∫ 5 min L:-40°C 15min	300 Cycles	22 PCS.	0/1
3	Thermal Shock	H:+100°C 5min ∫ 10 sec L:-10°C 5min	300 Cycles	22 PCS.	0/1
4	High Temperature Storage	Temp. : 100°℃	1000 Hrs.	22 PCS.	0/1
5	Low Temperature Storage	Temp. : -40°C	1000 Hrs.	22 PCS.	0/1
6	DC Operating Life	I _F = 20 mA	1000 Hrs.	22 PCS.	0/1
7	High Temperature / High Humidity	85°C / 85%RH	1000 Hrs.	22 PCS.	0/1



Technical Data Sheet Top View LED With Lens

67-21BSYGC/S530-XX/TR8

Precautions For Use

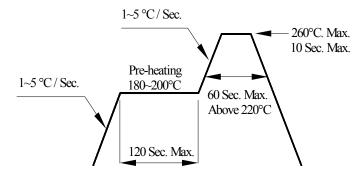
1. Over-current-proof

Customer must apply resistors for protection, otherwise slight voltage shift will cause big current change (Burn out will happen).

- 2. Storage
 - 2.1 Do not open moisture proof bag before the products are ready to use.
 - 2.2 Before opening the package: The LEDs should be kept at 30°C or less and 90%RH or less.
 - 2.3 After opening the package: The LED's floor life is 1 year under 30°C or less and 60% RH or less. If unused LEDs remain, it should be stored in moisture proof packages.
 - 2.4 If the moisture absorbent material (silica gel) has faded away or the LEDs have exceeded the storage time, baking treatment should be performed using the following conditions.

Baking treatment : $60\pm5^{\circ}$ C for 24 hours.

- 3. Soldering Condition
 - 3.1 Pb-free solder temperature profile



- 3.2 Reflow soldering should not be done more than two times.
- 3.3 When soldering, do not put stress on the LEDs during heating.
- 3.4 After soldering, do not warp the circuit board.

Prepared by: Ray Yuan



Technical Data Sheet Top View LED With Lens

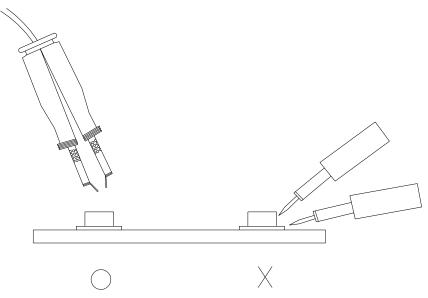
67-21BSYGC/S530-XX/TR8

4. Soldering Iron

Each terminal is to go to the tip of soldering iron temperature less than 350° C for 3 seconds within once in less than the soldering iron capacity 25W. Leave two seconds and more intervals, and do soldering of each terminal. Be careful because the damage of the product is often started at the time of the hand solder.

5.Repairing

Repair should not be done after the LEDs have been soldered. When repairing is unavoidable, a double-head soldering iron should be used (as below figure). It should be confirmed beforehand whether the characteristics of the LEDs will or will not be damaged by repairing.



EVERLIGHT ELECTRONICS CO., LTD.

Office: No 25, Lane 76, Sec 3, Chung Yang Rd, Tucheng, Taipei 236, Taiwan, R.O.C Tel: 886-2-2267-2000, 2267-9936

Fax: 886-2267-6244, 2267-6189, 2267-6306

Rev. 2

Page: 9 of 9

Prepared by: Ray Yuan

http://www.everlight.com