Rev.06.18.09\_104 NLP65 Medical 1 of 4

## NLP65 Medical Series

Single, dual and triple output

Total Power: Input Voltage: 85 - 264 VAC # of Outputs:

65W Single, dual, triple





# **Electrical Specifications**

Input		
Input voltage range:	Universal input (see Note 2)	85 - 264 Vac
Input frequency range:		47 - 63 Hz
Input current: (cold start)	120 Vac 230 Vac	17 A max. 32 A max
Safety ground leakage current:	264 Vac, 60 Hz	95 μΑ
Input current:	120 Vac 230 Vac	1.05 A rms 0.51 A rms
Input fuse:		250 Vac F 3.15 A
Output		
Output power:	Natural convection	65 W max.
Total regulation: (line and load)		See table
Rise time:	At turn-on	1.0 s, max
Transient response:	Main output 25% step at 0.1 A/µs	5.0% max. dev., 1ms recovery to 1.0%
Temperature coefficient:		± 0.02%/°C
Overvoltage protection:	Main outputs	125%, ± 10%
Short circuit protection:	Cyclic operation	Yes





### **Special Features**

- 85 VAC to 264 VAC universal input range
- Harmonic current correction as standard
- Maximum component height 1.26 inches
- UL, CSA and VDE safety approvals
- Overvoltage and short circuit protection
- 5 x 3 x 1.26 inch (127.0 x 76.2 x 32mm) footprint
- Available RoHS compliant
- 2 year warranty

### Safety

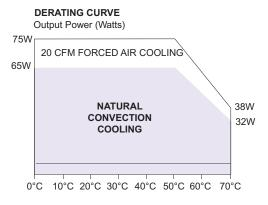
- VDE0705/EN60601-1/IEC1010 File No. 10401-3336-0156/32480 Licence No. 121949
- UL1950 File No. E147937
- CSA C22.2 No. 950 File No. LR41062C

All specifications are typical at nominal input, full load at 25° C unless otherwise stated.

Conducted emissions:			
	EN55022, FCC part 15	Level A	
Radiated emissions:	EN55022, FCC part 15	Level A	
ESD air:	EN61000-4-2, level 3	Perf. criteria 1	
ESD contact:	EN61000-4-2, level 4	Perf. criteria 1	
Surge:	EN61000-4-2, level 3	Perf. criteria 1	
Fast transients:	EN61000-4-4, level 3	Perf. criteria 1	
Radiated immunity:	EN61000-4-3, level 3	Perf. criteria 2	
Conducted immunity:	EN61000-4-6, level 3	Perf. criteria 2	
General Specifications			
Hold-up time:	120 Vac, 60 Hz	16 ms @ 65 W	
Efficiency:	120 Vac, 65 W	72% typical	
Isolation voltage:	Input/output	4000 Vac	
	Input/chassis	1500 Vac	
Switching frequency:	Fixed	100 kHz, ± 5 kHz	
Approvals and standards:	EN60601, UL2601, CSA 22.2 No. 125		
Weight:	283 g (10 oz)		
MTBF demonstrated:	MIL-HDBK-217F	150,000 hours	

# **Environmental Specifications**

Thermal performance:	Operating ambient (See derating curve)	0° C to +70 °C
	Non-operating -40 °C to +85 °C	
	0 °C to 50 °C, ambient, 65 W convection cooled	
	50 °C - 70 °C ambient, Derate to 50% load convection cooled	
	Peak (0 °C to 50 °C, 60 s)	See table
Relative humidity:	Non-condensing	5 to 95% RH
Altitude:	Operating	10,000 feet max.
	Non-operating	30,000 feet max.
Vibration (See Note 5):	5 - 500 Hz	2.4 G rms approx.
Shock	per MIL-STD-810E	516.4 Part IV



Rev.06.18.09\_104 NLP65 Medical 2 of 4

## **Ordering Information**

Output	Output Current			Ripple (4)	Total	Model Number (11, 12)
Voltage	Max <sup>(1)</sup>	Peak	Fan <sup>(10)</sup>	кірріе 🖓	Regulation <sup>(6)</sup>	Model Number (*****
+5 V	7 A	9.1 A	8 A	50 mV	±2.0%	NLP65-9908J
+12 V	2.5 A	3.3 A	3 A	150 mV	±5.0%	
-12 V	0.5 A	0.81 A	1 A	120 mV	±5.0%	
+5 V	7 A	9.1 A	8 A	50 mV	±2.0%	NLP65-9910J
+15 V	2.2 A	2.9 A	2.5 A	150 mV	±5.0%	
–15 V	0.65 A	0.85 A	0.8 A	150 mV	±5.0%	
+5 V	7 A	9.1 A	8 A	50 mV	±2.0%	NLP65-9920J
+24 V	2 A	2.6 A	2 A	240 mV	±5.0%	
+5 V	7 A	9.1 A	8 A	50 mV	±2.0%	NLP65-9929J
+12 V	2.5 A	3.3 A	3 A	150 mV	±5.0%	
+5 V	10 A	13 A	12 A	50 mV	±2.0%	NLP65-9905J
+12 V	5.4 A	7 A	6.5 A	120 mV	±2.0%	NLP65-9912J
+15 V	4.4 A	5.7 A	5.3 A	150 mV	±2.0%	NLP65-9915J
+24 V	2.7 A	3.5 A	3.5 A	240 mV	±2.0%	NLP65-9924J

#### Notes

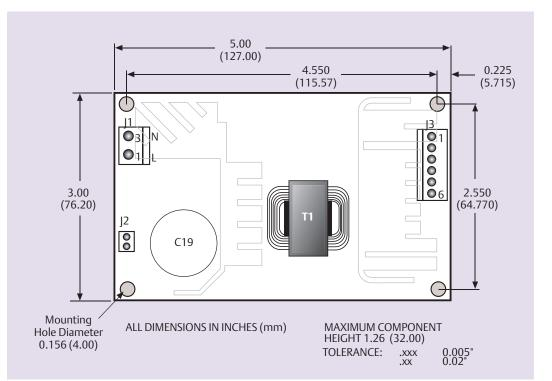
1 Natural convection cooling. Models NLP65-9929J, NLP65-9908J, NLP65-9910J must not exceed 62.5 Watts continuous output power with natural convection. Model NLP65-9920J not to exceed 65 Watts continuous output power with natural convection.

- 2 When the input voltage is less than 90 Vac the operating temperature range is 0 °C to +40 °C. The ripple and regulation specifications may not be met.
- 3 Peak output current lasting less than 60 seconds with duty cycle less than 5%. During peak loading, output voltage may exceed total regulation limits.
- 4 Figure is peak-to-peak for convection power rating. Output noise measurements are made across a 20 MHz bandwidth using a 6 inch twisted pair, terminated with a 10 μF electrolytic capacitor and a 0.1 μF ceramic capacitor.
- 5 Three orthogonal axes, random vibration 10 minutes for each axes, 2.4 G rms 5 Hz to 500 Hz.
- 6 To maintain stated regulation then:
- for single output units
- l ≥ 0.2 A I max.
- for multiple output units
- 0.25 ≤ I(Å)/I(B) ≤ 5, for I(A) ≥ 0.2 A I(A) max.
- 7 For optimum reliability, no part of the heatsink should exceed 120 °C, and no semiconductor case temperature should exceed 130 °C.
- 8 CAUTION: Allow a minimum of 1 second after disconnecting line power when making thermal measurements.
- 9 This product is only for inclusion by professional installers within other equipment and must not be operated as a stand alone product.

10 Maximum continuous output power for all multiple output models must not exceed 75 Watts with 20 CFM forced air cooling at 50 °C.

- 11 The 'J' suffix indicates that these parts are Pb-free (RoHS 6/6) compliant.
- 12 NOTICE: Some models do not support all options. Please contact your local Emerson Network Power representative or use the on-line model number search tool at http://www.PowerConversion.com to find a suitable alternative.

Rev.06.18.09\_104 NLP65 Medical 3 of 4



Pin Connections J1			Input and Output	Mating Connectors		
			Connectors		Emerson Netv	
Piı	n 1	AC Line	AC (J1)	Molex 26-60-4030 type	Molex 09-50-3031 or equivalent with Molex 08-50-0105 or equivalent crimp terminals	The global lead business-critic
Pii	n 2	No Pin	()		· ·	, business entre
Pii	n 3	AC Neutral	DC (J3)	Molex 26-60-4060	Molex 09-50-3061 with Molex 2478 phosphor bronze crimp terminals or equivalent.	AC Power
		J2				Connectivi
Pi	n 1	Safety Ground				DC Power
						Embedded

Output Pin Connections					
J3	SINGLE	DUAL	TRIPLE		
Pin 1	No Connection	V (B)	V (B)		
Pin 2	V (A)	V (A)	V (A)		
Pin 3	V (A)	V (A)	V (A)		
Pin 4	Return	Return	Return		
Pin 5	Return	Return	Return		
Pin 6	No Connection	No Pin	V (C)		

#### Americas

5810 Van Allen Way Carlsbad, CA 92008 USA Telephone: +1 760 930 4600 Facsimile: +1 760 930 0698

Rev.06.18.09\_104 NLP65 Medical

4 of 4

#### Europe (UK)

Waterfront Business Park Merry Hill, Dudley West Midlands, DY5 1LX United Kingdom Telephone: +44 (0) 1384 842 211 Facsimile: +44 (0) 1384 843 355

#### Asia (HK)

14/F, Lu Plaza 2 Wing Yip Street Kwun Tong, Kowloon Hong Kong Telephone: +852 2176 3333 Facsimile: +852 2176 3888


For global contact, visit:

#### www.PowerConversion.com techsupport.embeddedpower@ emerson.com

While every precaution has been taken to ensure accuracy and completeness in this literature, Emerson Network Power assumes no responsibility, and disclaims all liability for damages resulting from use of this information or for any errors or omissions.

#### Emerson Network Power.

The global leader in enabling business-critical continuity.



#### EmersonNetworkPower.com

Emerson Network Power and the Emerson Network Power logo are trademarks and service marks of Emerson Electric Co. ©2009 Emerson Electric Co.