SPECIFICATIONS FOR NICHIA **RED** LED

 $\mathsf{MODEL}: NSPRR70ASS$

NICHIA CORPORATION

1.SPECIFICATIONS

(1) Absolute Maximum Ratings

 $(Ta=25^{\circ}C)$

./			
Item	Symbol	Absolute Maximum Rating	Unit
Forward Current	IF	70	mA
Pulse Forward Current	IFP	200	mA
Reverse Voltage	VR	5	V
Power Dissipation	PD	203	mW
Operating Temperature	Topr	-30 ~ + 85	°C
Storage Temperature	Tstg	-40 ~ +100	°C
Soldering Temperature	Tsld	265°C for 5sec.	

IFP Conditions : Pulse Width ≤ 10 msec. and Duty $\leq 1/10$

(2) Initial Electrical/Optical Characteristics

 $(Ta=25^{\circ}C)$

y minut zitetiteti e piteti entitutettistes (14 ze						(
Item		Symbol	Condition	Тур.	Max.	Unit
Forward Voltage		VF	IF=50[mA]	(2.4)	2.9	V
Reverse Current		Ir	$V_R = 5[V]$	-	50	μΑ
Luminous Flux		φV	IF=50[mA]	(5.0)	- 1	lm
Chromaticity Coordinate *	X	-	IF=50[mA]	0.700	ı	-
	y	-	IF=50[mA]	0.299	-	-

^{*} Please refer to CIE 1931 chromaticity diagram.

(3) Ranking

 $(Ta=25^{\circ}C)$

(-	144411118					. (-	u =e e ,
	Item		Symbol	Condition	Min.	Max.	Unit
		Rank Rc	φV	IF=50[mA]	4.8	6.8	lm
	Luminous Flux	Rank Rb	φV	IF=50[mA]	3.4	4.8	lm
		Rank Ra	φV	IF=50[mA]	2.4	3.4	lm

^{*} Luminous Flux Measurement allowance is \pm 10%.

Color Rank

 $(IF=50mA,Ta=25^{\circ}C)$

	Rank R					
X	0.67	0.67	0.73	0.73		
У	0.27	0.33	0.33	0.27		

^{*} Color Coordinates Measurement allowance is ± 0.01 .

* One delivery will include up to one color rank and three luminous flux ranks of the products. The quantity-ratio of the ranks is decided by Nichia.

2.INITIAL OPTICAL/ELECTRICAL CHARACTERISTICS

Please refer to figure's page.

3.OUTLINE DIMENSIONS AND MATERIALS

Please refer to figure's page.

Material as follows; Resin(Mold): Epoxy Resin (over Silicone Resin + Diffused)

Leadframe : Ag plating Copper Alloy

4.PACKAGING

• The LEDs are packed in cardboard boxes after packaging in stick.

Please refer to figure's page.

The label on the packing unit shows; Part Number, Lot Number, Ranking, Quantity

- · In order to protect the LEDs from mechanical shock, we pack them in cardboard boxes for transportation.
- The LEDs may be damaged if the boxes are dropped or receive a strong impact against them, so precautions must be taken to prevent any damage.
- · The boxes are not water resistant and therefore must be kept away from water and moisture.
- · When the LEDs are transported, we recommend that you use the same packing method as Nichia.

5.LOT NUMBER

The first six digits number shows lot number.

The lot number is composed of the following characters;

 $\bigcirc \square \times \times \times \times - \triangle \blacksquare$

O - Year (5 for 2005, 6 for 2006)

 \square - Month (1 for Jan., 9 for Sep., A for Oct., B for Nov.)

×××× - Nichia's Product Number

 \triangle - Ranking by Color Coordinates

Ranking by Luminous Flux

6.RELIABILITY

(1) TEST ITEMS AND RESULTS

	Standard			Number of
Test Item	Test Method	Test Conditions	Note	Damaged
Resistance to	JEITA ED-4701	Tsld= 260 ± 5 °C, 5sec.	1 time	0/50
Soldering Heat	300 302	1.6mm from the base of the stopper		
		(Pre treatment 30°C,70%,168hrs.)		
Solderability	JEITA ED-4701	Tsld= $235 \pm 5^{\circ}$ C, 5sec.	1 time	0/50
	300 303	(using flux)	over 95%	
Thermal Shock	JEITA ED-4701	0°C ~ 100°C	100 cycles	0/50
	300 307	15sec. 15sec.		
Temperature Cycle	JEITA ED-4701	-40°C ~ 25°C ~ 100°C ~ 25°C	100 cycles	0/50
	100 105	30min. 5min. 30min. 5min.		
Moisture Resistance Cyclic	JEITA ED-4701	25°C ~ 65°C ~ -10°C	10 cycles	0/50
	200 203	90%RH 24hrs./1cycle		
Terminal Strength	JEITA ED-4701	Load 5N (0.5kgf)	No noticeable	0/50
(bending test)	400 401	$0^{\circ} \sim 90^{\circ} \sim 0^{\circ}$ bend 2 times	damage	
Terminal Strength	JEITA ED-4701	Load 10N (1kgf)	No noticeable	0/50
(pull test)	400 401	10 ± 1 sec.	damage	
High Temperature Storage	JEITA ED-4701	Ta=100°C	1000hrs.	0/50
	200 201			
Temperature Humidity	JEITA ED-4701	Ta=60°C, RH=90%	1000hrs.	0/50
Storage	100 103			
Low Temperature Storage	JEITA ED-4701	Ta=-40°C	1000hrs.	0/50
	200 202			
Steady State Operating Life		Ta=25°C, IF=70mA	1000hrs.	0/50
Condition 1				
Steady State Operating Life		Ta=35°C, IF=50mA	1000hrs.	0/50
Condition 2				
Steady State Operating Life		60°C, RH=90%, IF=50mA	500hrs.	0/50
of High Humidity Heat				
Steady State Operating Life		Ta=-30°C, IF=50mA	1000hrs.	0/50
of Low Temperature				

(2) CRITERIA FOR JUDGING DAMAGE

			Criteria for Judgement	
Item	Symbol	Test Conditions	Min.	Max.
Forward Voltage	VF	IF=50mA	-	U.S.L.*)× 1.1
Reverse Current	IR	V _R =5V	-	U.S.L.*)× 2.0
Luminous Flux	φV	IF=50mA	L.S.L.**)× 0.7	-

^{*)} U.S.L.: Upper Standard Level

^{**)} L.S.L.: Lower Standard Level

7.CAUTIONS

(1) Storage

· Storage Conditions

Before opening the package:

The LEDs should be kept at 30°C or less and 90%RH or less. The LEDs should be used within a year. When storing the LEDs, moisture proof packaging with absorbent material (silica gel) is recommended.

After opening the package:

The LEDs should be kept at 30°C or less and 70%RH or less. The LEDs should be soldered within 168 hours (7days) after opening the package. If unused LEDs remain, they should be stored in moisture proof packages, such as sealed containers with packages of moisture absorbent material (silica gel). It is also recommended to return the LEDs to the original moisture proof bag and to reseal the moisture proof bag again.

· If the moisture absorbent material (silica gel) has faded away or the LEDs have exceeded the storage time, baking treatment should be performed using the following conditions.

Baking treatment: more than 24 hours at 85°C

- · Nichia LED leadframes are silver plated copper alloy. The silver surface may be affected by environments which contain corrosive substances. Please avoid conditions which may cause the LED to corrode, tarnish or discolor. This corrosion or discoloration may cause difficulty during soldering operations. It is recommended that the LEDs be used as soon as possible.
- · Please avoid rapid transitions in ambient temperature, especially, in high humidity environments where condensation can occur.

(2) Static Electricity

- · Static electricity or surge voltage damages the LEDs.

 It is recommended that a wrist band or an anti-electrostatic glove be used when handling the LEDs.
- · All devices, equipment and machinery must be properly grounded. It is recommended that precautions be taken against surge voltage to the equipment that mounts the LEDs.

(3) Soldering Conditions

- · Nichia LEDs uses a copper alloy lead frame which provides a high thermal conductivity. Thermal stress such as soldering heat may reduce the reliability of the product; particular caution should be used to avoid damage prior to and during soldering. The recommended soldering conditions are listed in the following table.
- · Solder the LED no closer than 1.6mm from the base of the stopper.
- The mechanical stress by clinching will cause degradation of the reliability on the LEDs. It is important to minimize the mechanical stress on the LEDs. It should be confirmed beforehand that it will not cause any problem when using it.

· Recommended soldering conditions

	Dip Soldering		Hand Soldering
Pre-Heat	120°C Max.	Temperature	350°C Max.
Pre-Heat Time	60 seconds Max.	Soldering Time	3 seconds Max.
Solder Bath	260°C Max.	Position	No closer than 1.6 mm from the
Temperature			base of the stopper.
Dipping Time	5 seconds Max.		
Dipping Position	No lower than 1.6 mm from the		
	base of the stopper.		

- · Although the recommended soldering conditions are specified in the above table, dip or hand soldering at the lowest possible temperature is desirable for the LEDs.
- · A rapid-rate process is not recommended for cooling the LEDs down from the peak temperature.
- · Dip soldering should not be done more than one time.
- · Hand soldering should not be done more than one time.
- · Do not apply any stress to the lead particularly when heated.
- · The LEDs must not be repositioned after soldering.
- \cdot After soldering the LEDs, the epoxy bulb should be protected from mechanical shock or vibration until the LEDs return to room temperature.
- · Direct soldering onto a PC board should be avoided. Mechanical stress to the resin may be caused from warping of the PC board or from the clinching and cutting of the leadframes. When it is absolutely necessary, the LEDs may be mounted in this fashion but the User will assume responsibility for any problems. Direct soldering should only be done after testing has confirmed that no damage, such as wire bond failure or resin deterioration, will occur. Nichia's LEDs should not be soldered directly to double sided PC boards because the heat will deteriorate the epoxy resin.
- · When it is necessary to clamp the LEDs to prevent soldering failure, it is important to minimize the mechanical stress on the LEDs.
- · Cut the LED leadframes at room temperature. Cutting the leadframes at high temperatures may cause failure of the LEDs.

(4) Heat Generation

- Thermal design of the end product is of paramount importance. Please consider the heat generation of the LED when making the system design. The coefficient of temperature increase per input electric power is affected by the thermal resistance of the circuit board and density of LED placement on the board, as well as other components. It is necessary to avoid intense heat generation and operate within the maximum ratings given in this specification.
- · The operating current should be decided after considering the ambient maximum temperature of LEDs.

(5) Cleaning

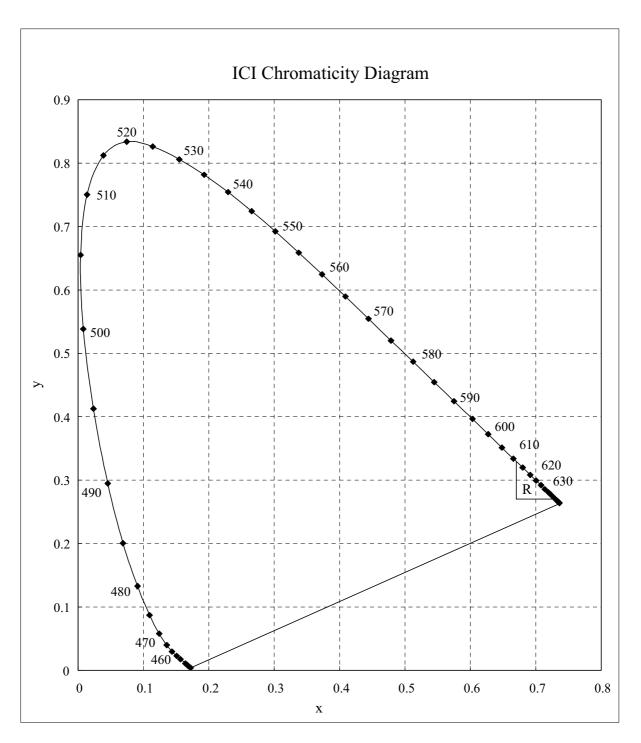
- · It is recommended that isopropyl alcohol be used as a solvent for cleaning the LEDs. When using other solvents, it should be confirmed beforehand whether the solvents will dissolve the resin or not. Freon solvents should not be used to clean the LEDs because of worldwide regulations.
- Do not clean the LEDs by the ultrasonic. When it is absolutely necessary, the influence of ultrasonic cleaning on the LEDs depends on factors such as ultrasonic power and the assembled condition. Before cleaning, a pre-test should be done to confirm whether any damage to the LEDs will occur.

(6) Safety Guideline for Human Eyes

· In 1993, the International Electric Committee (IEC) issued a standard concerning laser product safety (IEC 825-1). Since then, this standard has been applied for diffused light sources (LEDs) as well as lasers. In 1998 IEC 60825-1 Edition 1.1 evaluated the magnitude of the light source. In 2001 IEC 60825-1 Amendment 2 converted the laser class into 7 classes for end products. Components are excluded from this system. Products which contain visible LEDs are now classified as class 1. Products containing UV LEDs are class 1M. Products containing LEDs can be classified as class 2 in cases where viewing angles are narrow, optical manipulation intensifies the light, and/or the energy emitted is high. For these systems it is recommended to avoid long term exposure. It is also recommended to follow the IEC regulations regarding safety and labeling of products.

(7) Others

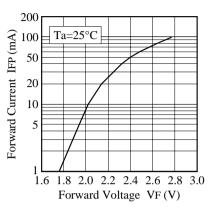
- · NSPRR70AS complies with RoHS Directive.
- · Care must be taken to ensure that the reverse voltage will not exceed the absolute maximum rating when using the LEDs with matrix drive.
- · Flashing lights have been known to cause discomfort in people; you can prevent this by taking precautions during use. Also, people should be cautious when using equipment that has had LEDs incorporated into it.
- The LEDs described in this brochure are intended to be used for ordinary electronic equipment (such as office equipment, communications equipment, measurement instruments and household appliances). Consult Nichia's sales staff in advance for information on the applications in which exceptional quality and reliability are required, particularly when the failure or malfunction of the LEDs may directly jeopardize life or health (such as for airplanes, aerospace, submersible repeaters, nuclear reactor control systems, automobiles, traffic control equipment, life support systems and safety devices).
- · User shall not reverse engineer by disassembling or analysis of the LEDs without having prior written consent from Nichia. When defective LEDs are found, the User shall inform Nichia directly before disassembling or analysis.
- · The formal specifications must be exchanged and signed by both parties before large volume purchase begins.
- · The appearance and specifications of the product may be modified for improvement without notice.



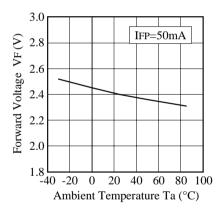
* Color Coordinates Measurement allowance is ± 0.01 .

\$

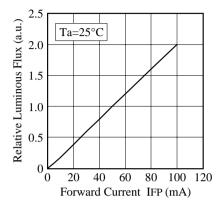
■ Forward Voltage vs. Forward Current



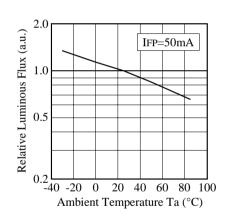
■ Ambient Temperature vs. Forward Voltage



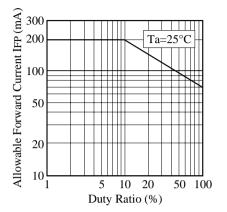
■ Forward Current vs. Relative Luminous Flux



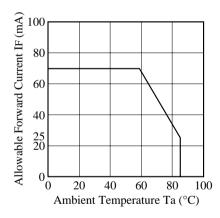
■ Ambient Temperature vs. Relative Luminous Flux



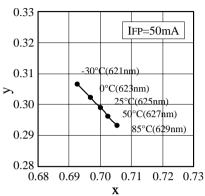
Duty Ratio vs.Allowable Forward Current



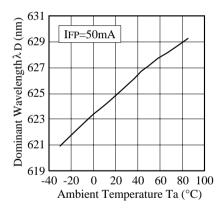
■ Ambient Temperature vs. Allowable Forward Current



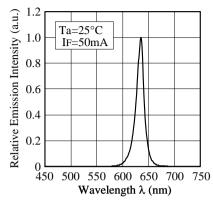
Model	NSPRR70AS	
Title	CHARACTERISTICS	
No.	060703653941	



■ Ambient Temperature vs. Dominant Wavelength

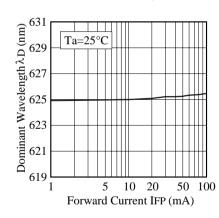


■ Spectrum

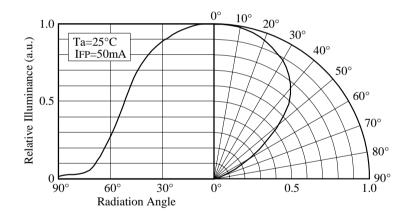


■ Forward Current vs.

Dominant Wavelength

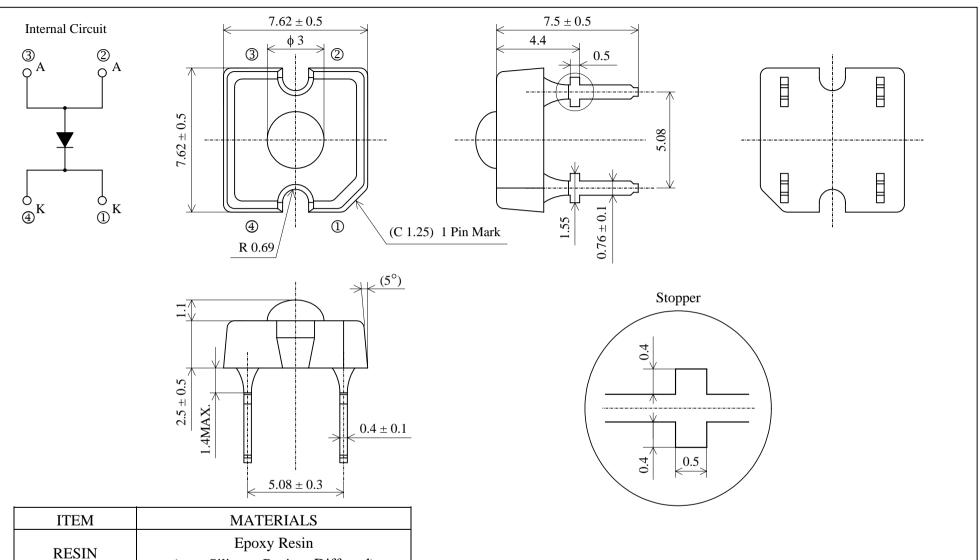


Directivity



NICHIA CORPORATION

	Model	NSPRR70AS	
1	Title	CHARACTERISTICS	
	No.	060703653951	



Remark:

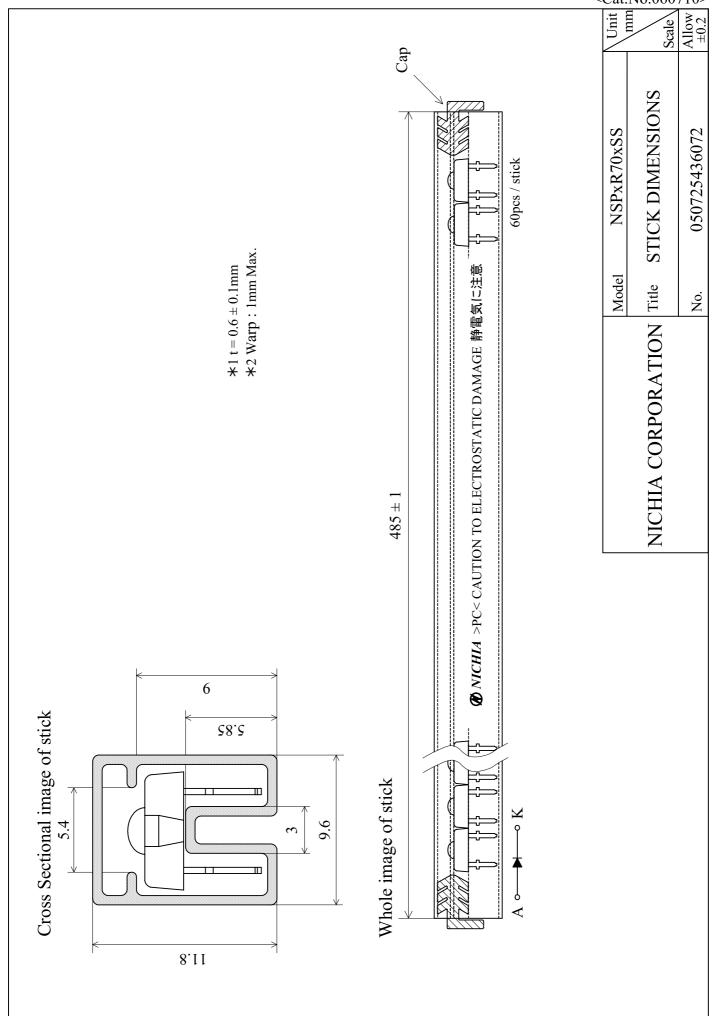
LEAD FRAME

Please note that the bare copper alloy showing at the cut end of the lead frame may be corroded under certain conditions. LEDs have some sharp edges and points, particularly lead frames. Please handle with care so as to avoid injuries.

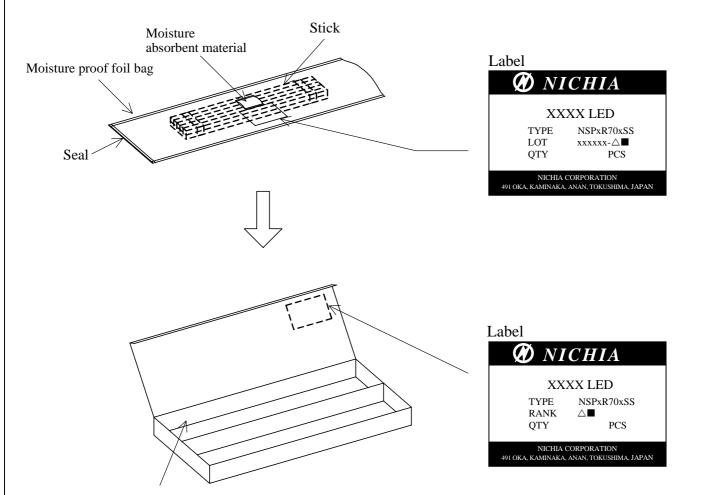
(over Silicone Resin + Diffused)

Ag Plating Copper Alloy

	Model	NSPRR70AS	Unit
NICHIA CORPORATION	Title	OUTLINE DIMENSIONS	5/1 Scale
	No.	060703653961	Allow +0.2



The stick and moisture absorbent material are put in the moisture proof foil bag and then heat sealed.



Empty space in the box is filled with cushion material.

Packing unit

	Stick/bag	Quantity/bag (pcs)
Moisture proof foil bag	10 stick Max.	600 MAX.

Cardboard box	Dimensions (mm)	Stick/box	Quantity/box (pcs)
Cardboard box M	$590 \times 277 \times 120 \times 4t$	100 stick MAX.	6,000 MAX.
Cardboard box 1/2L	613×298×268×7t	200 stick MAX.	12,000 MAX.
Cardboard box L	613×298×518×7t	400 stick MAX.	24,000 MAX.

	Model	NSPxR70xSS	
NICHIA CORPORATION	Title	PACKING	
	No.	060707436083	