

## 5x5mm SQUARE TOP LED LAMP

WP1553HDT

BRIGHT RED

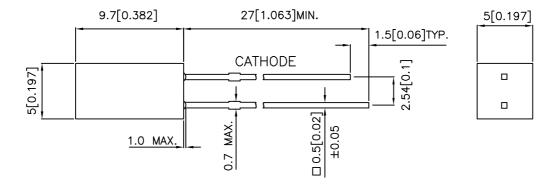
## **Features**

- LOW POWER CONSUMPTION.
- WIDE VIEWING ANGLE.
- •RELIABLE AND RUGGED.
- •EXCELLENT UNIFORMITY OF LIGHT OUTPUT.
- •IDEAL AS FLUSH MOUNTED PANEL INDICATORS.
- •LONG LIFE SOLID STATE RELIABILITY.
- •RoHS COMPLIANT.

## **Description**

The Bright Red source color devices are made with Gallium Phosphide Red Light Emitting Diode.

## **Package Dimensions**



## Notes

- 1. All dimensions are in millimeters (inches).
- 2. Tolerance is  $\pm 0.25(0.01")$  unless otherwise noted.
- 3. Lead spacing is measured where the leads emerge from the package.
- 4. Specifications are subject to change without notice.

 SPEC NO : DSAF2623
 REV NO: V.1
 DATE: APR/21/2005
 PAGE: 1 OF 3

 APPROVED: J. Lu
 CHECKED: Allen Liu
 DRAWN: S.H.CHEN
 ERP:1101002168-02

# Kingbright

## **Selection Guide**

Part No.	Dice	Lens Type	lv (m @ 10	,	Viewing Angle
			Min.	Тур.	201/2
WP1553HDT	BRIGHT RED (GaP)	RED DIFFUSED	0.4	1	110°

#### Note:

# Electrical / Optical Characteristics at T<sub>A</sub>=25°C

Symbol	Parameter	Device	Тур.	Max.	Units	Test Conditions
λpeak	Peak Wavelength	Bright Red	700		nm	IF=20mA
λD	Dominant Wavelength	Bright Red	660		nm	IF=20mA
Δλ1/2	Spectral Line Half-width	Bright Red	45		nm	IF=20mA
С	Capacitance	Bright Red	40		pF	VF=0V;f=1MHz
VF	Forward Voltage	Bright Red	2.25	2.5	V	IF=20mA
lR	Reverse Current	Bright Red		10	uA	VR = 5V

# Absolute Maximum Ratings at Ta=25°C

Parameter	Bright Red	Units			
Power dissipation	120	mW			
DC Forward Current	25	mA			
Peak Forward Current [1]	130	mA			
Reverse Voltage	5	V			
Operating / Storage Temperature	-40°C To +85°C				
Lead Solder Temperature [2]	260°C For 3 Seconds				
Lead Solder Temperature [3]	260°C For 5 Seconds				

## Notes:

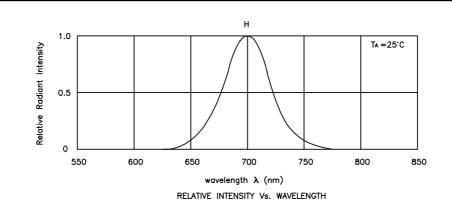
- 1. 1/10 Duty Cycle, 0.1ms Pulse Width.
- 2. 2mm below package base.
- 3. 5mm below package base.

 SPEC NO : DSAF2623
 REV NO: V.1
 DATE: APR/21/2005
 PAGE: 2 OF 3

 APPROVED: J. Lu
 CHECKED: Allen Liu
 DRAWN: S.H.CHEN
 ERP:1101002168-02

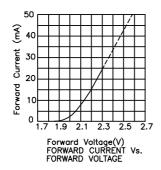
<sup>1.</sup>  $\theta$ 1/2 is the angle from optical centerline where the luminous intensity is 1/2 the optical centerline value.

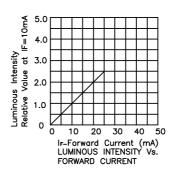
# Kingbright

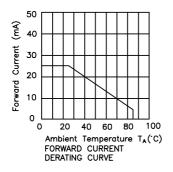


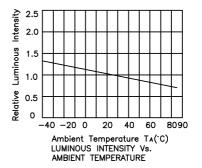
**Bright Red** 

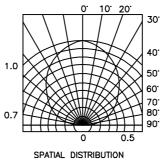
**WP1553HDT** 











## Remarks:

If special sorting is required (e.g. binning based on forward voltage, luminous intensity, or wavelength), the typical accuracy of the sorting process is as follows:

- 1. Wavelength: +/-1nm
- 2. Luminous Intensity: +/-15%
- 3. Forward Voltage: +/-0.1V

Note: Accuracy may depend on the sorting parameters.

SPEC NO: DSAF2623 REV NO: V.1 DATE: APR/21/2005 PAGE: 3 OF 3
APPROVED: J. Lu CHECKED: Allen Liu DRAWN: S.H.CHEN ERP:1101002168-02