

# Cree® SMD LED Model # LM2-THR1-F1-N1 Data Sheet

60-degree, 3.2 x 2.7 mm, power SMD LED in red color with water-transparent lens

## **Applications**

- Traffic Lights
- Backlighting (such as LCDs, switches, keys, displays, illuminated advertising)
- Interior and Exterior Automotive Lighting (such as dashboards, backup and brake lights)
- Substitution for Micro Incandescent Lamps
- Marker Lights (such as steps and exits)
- Signal and Symbol Luminaires

# Absolute Maximum Ratings $(T_A = 25^{\circ}C)$

Items	Symbol	Absolute Maximum Rating	Unit
Forward Current	$\mathbf{I}_{_{\mathbf{F}}}$	70	mA
Peak Forward Current Note 1	$I_{\sf FP}$	200	mA
Reverse Voltage	$V_R$	5	V
Power Dissipation	$P_{_{D}}$	225	mW
Operation Temperature	$T_{opr}$	-40 ~ +100	°C
Storage Temperature	$T_{stg}$	-40 ~ +100	°C
Junction Temperature	T,	110	°C
Junction/Ambient Note 2	R <sub>THJA</sub>	300	°C/W
Junction/Solder Point	R <sub>THJS</sub>	150	°C/W

#### Notes:

- 1. Pulse width  $\leq 0.1$  msec, duty  $\leq 1/10$ .
- 2. Rth test condition: mounted on PCB FR4 (pad size ≥16 mm²)

## Typical Electrical & Optical Characteristics ( $T_A = 25$ °C)

Characteristics	Symbol	Condition	Unit	Minimum	Typical	Maximum
Forward Voltage	$V_{_{\rm F}}$	I <sub>F</sub> = 50 mA	V		2.5	3.2
Reverse Current	$I_R$	$V_R = 5 V$	μΑ			10
Luminous Flux	$\Phi_{V}$	$I_F = 50 \text{ mA}$	mlm		2550	
Luminous Intensity	$I_{V}$	$I_F = 50 \text{ mA}$	mcd	1400	2200	
Dominant Wavelength	$\lambda_{_{D}}$	$I_F = 50 \text{ mA}$	nm	620	628	635
50% Power Angle	2θ1/2	$I_F = 50 \text{ mA}$	deg		60	

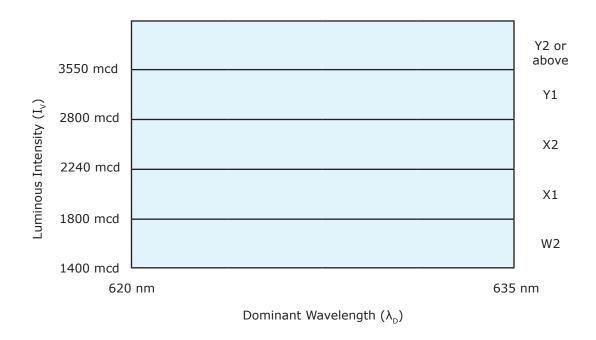


# Standard Bins for LM2-THR1-F1-N1 ( $I_F = 50 \text{ mA}$ )

Lamps are sorted to luminous intensity  $(I_{v})$  and dominant wavelength  $(\lambda_{n})$  bins shown.

Orders for LM2-THR1-F1-N1 may be filled with any or all bins contained as below.

All luminous intensity ( $I_v$ ) and dominant wavelength ( $\lambda_D$ ) values shown and specified are at  $I_F$  = 50 mA.

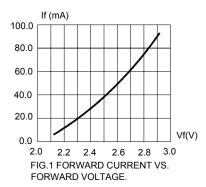


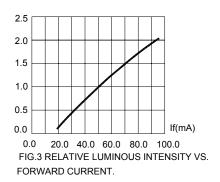
#### Important Notes:

- 1. All ranks will be included per delivery; rank ratio will be based on the dice distribution.
- Tolerance of measurement of luminous intensity is  $\pm 10\%$ .
- 3. Tolerance of measurement of the dominant wavelength is  $\pm 1$  nm.
- Tolerance of measurement of V<sub>F</sub> is ±0.05 V.
   Packaging methods are available for selection; please refer to the "Cree LED Lamp Packaging Standard" docu-
- 6. Please refer to the "Cree LED Lamp Reliability Test Standards" document for reliability test conditions.
- 7. Please refer to the "Cree LED Lamp Soldering & Handling" document for information about how to use this LED product safely.



## **Graphs**





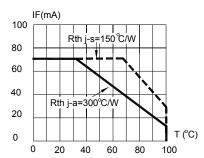


FIG.5 MAXIMUM FORWARD DC CURRENT VS TEMPERATURE. DERATING BASED ON Tjmax=110℃

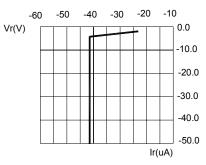


FIG.2 REVERSE CURRENT VS. REVERSE VOLTAGE.

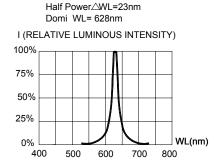


FIG.4 RELATIVE LUMINOUS INTENSITY VS. WAVELENGTH.

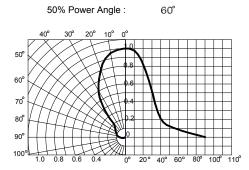
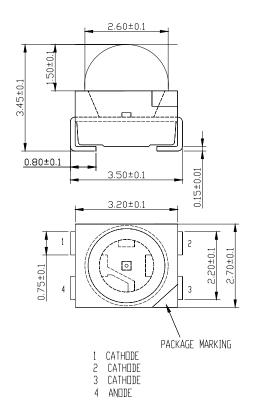


FIG.6 SPATIAL DISTRCBUTION.



## **Mechanical Dimensions**

All dimensions are in mm.



#### **Notes**

#### RoHS Compliance

The levels of environmentally sensitive, persistent biologically toxic (PBT), persistent organic pollutants (POP), or otherwise restricted materials in this product are below the maximum concentration values (also referred to as the threshold limits) permitted for such substances, or are used in an exempted application, in accordance with EU Directive 2002/95/EC on the restriction of the use of certain hazardous substances in electrical and electronic equipment (RoHS), as amended through April 21, 2006.

## Vision Advisory Claim

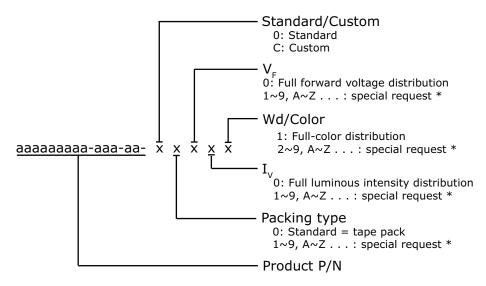
Users should be cautioned not to stare at the light of this LED product. The bright light can damage the eye.



## Kit Number System

Cree LED lamps are tested and sorted into performance bins. A bin is specified by ranges of color, forward voltage, and brightness. Sorted LEDs are packaged for shipping in various convenient options. Please refer to the "Cree LED Lamp Packaging Standard" document for more information about shipping and packaging options.

Cree LEDs are sold by order codes in combinations of bins called kits. Order codes are configured in the following manner:



<sup>\*</sup> Contact your Cree sales representative for ordering information.

## Standard Available Kits\*

Kit Number	Description		
LM2-THR1-F1-N1-00001	SMD 60 High Red 628nm, FULL RANK, Tape & Reel		

<sup>\*</sup> Please contact your Cree representative about the availability of non-standard kits.