

Features

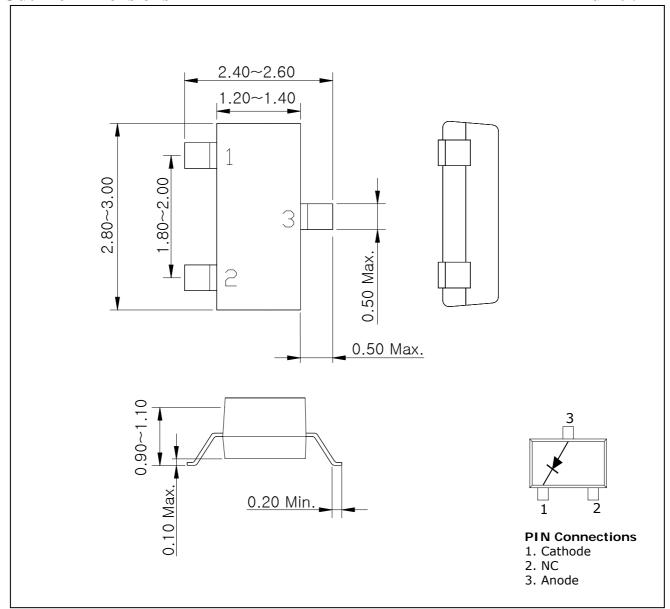
- Colorless transparency lens type
- Compact type
- Radiation size 2.9mm(L)×1.3mm(W) surface mount type
- High luminosity

Applications

- LCD backlighting
- Keypad backlighting
- Symbol backlighting
- Front panel indicator lamp

Outline Dimensions

unit: mm

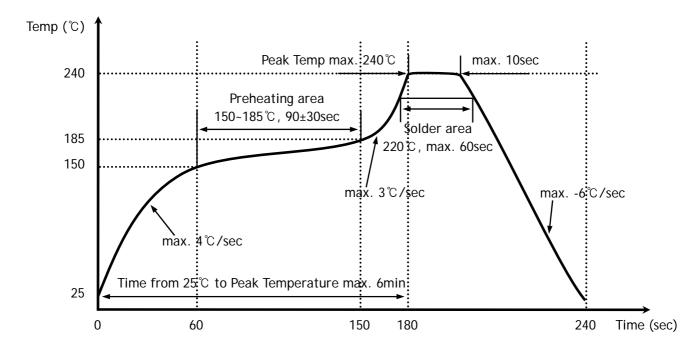


Absolute Maximum Ratings

 $(Ta=25^{\circ}C)$

Characteristic	Symbol	Rating	Unit	
Power dissipation	P_D	63	mW	
Forward current	I_{F}	25	mA	
* ¹ Peak forward current	${ m I}_{\sf FP}$	50	mA	
Reverse voltage	V_R	4	V	
Operating temperature range	T_{opr}	-25~+80	°C	
Storage temperature range	T_{stg}	-30~+100	°C	
*2Soldering temperature	T _{sol}	240°C for 10 seconds		

^{*1.} Duty ratio = 1/16, Pulse width = 0.1ms



Electrical / Optical Characteristics

 $(Ta=25^{\circ}C)$

Characteristic	Symbol	Test Condition	Min.	Typ.	Max.	Unit
Forward voltage	V_{F}	I _F = 20mA	-	1.9	2.5	V
Luminous intensity	I_{V}	I _F = 20mA	6	1	-	mcd
Peak wavelength	λ_{P}	I _F = 20mA	-	660	-	nm
Spectrum bandwidth	Δ_{λ}	I _F = 20mA	-	20	-	nm
Reverse current	I_{R}	V _R =4V	-	1	10	uA
* ³ Half angle	θ1/2 X	I _F = 20mA	-	±55	-	deg
	Υ Υ			±70		

^{*3.} θ 1/2 is the off-axis angle where the luminous intensity is 1/2 the peak intensity

^{*2.} Recommended reflow soldering temperature profile

Characteristic Diagrams

Fig. 1 I_F - V_F

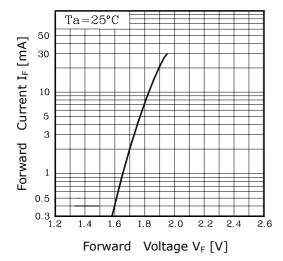


Fig. $3 I_F - Ta$

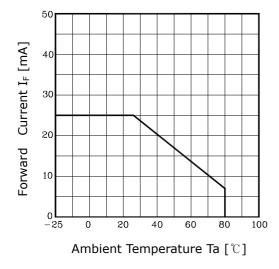


Fig. 2 I_V - I_F

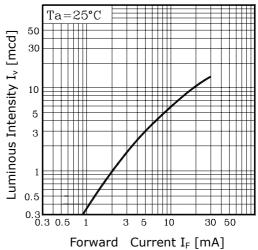


Fig.4 Spectrum Distribution

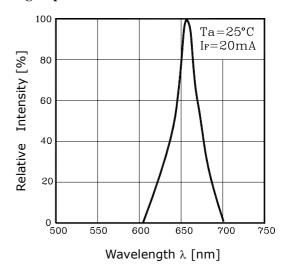


Fig. 5-1 Radiation Diagram(X)

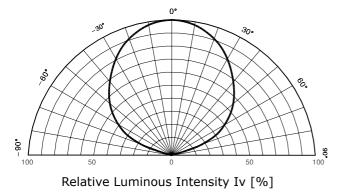
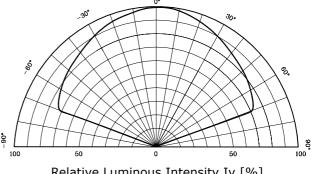


Fig. 5-2 Radiation Diagram(Y)



Relative Luminous Intensity Iv [%]

The AUK Corp. products are intended for the use as components in general electronic equipment (Office and communication equipment, measuring equipment, home appliance, etc.).

Please make sure that you consult with us before you use these AUK Corp. products in equipments which require high quality and / or reliability, and in equipments which could have major impact to the welfare of human life(atomic energy control, airplane, spaceship, transportation, combustion control, all types of safety device, etc.). AUK Corp. cannot accept liability to any damage which may occur in case these AUK Corp. products were used in the mentioned equipments without prior consultation with AUK Corp..

Specifications mentioned in this publication are subject to change without notice.