UNISONIC TECHNOLOGIES CO., LTD

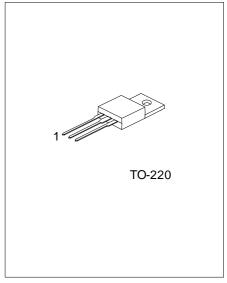
2SD313

NPN SILICON TRANSISTOR

NPN EPITAXIAL PLANAR TRANSISTOR

DESCRIPTION

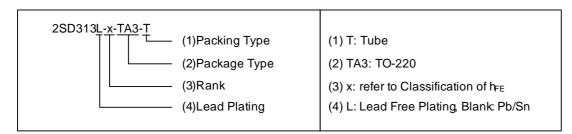
The UTC 2SD313 is designed for use in general purpose amplifier and switching applications.



*Pb-free plating product number:2SD313L

■ ORDERING INFORMATION

Order I	Doolsogo	Pin Assignment			Dooking		
Normal	Lead Free Plating	Package	1	2	3	Packing	
2SD313-x-TA3-T	2SD313L-x-TA3-T	TO-220	В	С	Е	Tube	



www.unisonic.com.tw 1 of 4 QW-R203-001,B

ABSOLUTE MAXIMUM RATINGS

PARAMETER	SYMBOL	RATINGS	UNIT
Collector-Base Voltage	V_{CBO}	60	V
Collector-Emitter Voltage	V_{CEO}	60	V
Emitter-Base Voltage	V_{EBO}	5	V
Collector Current	Ic	3	Α
Junction Temperature	TJ	+150	°C
Storage Temperature	T _{STG}	-55 ~ + 150	°C

Note: Absolute maximum ratings are those values beyond which the device could be permanently damaged. Absolute maximum ratings are stress ratings only and functional device operation is not implied.

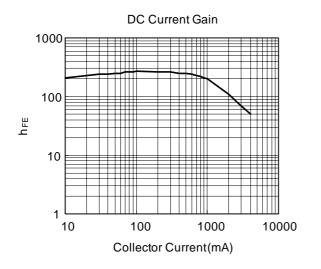
■ ELECTRICAL CHARACTERISTICS(Ta=25°C)

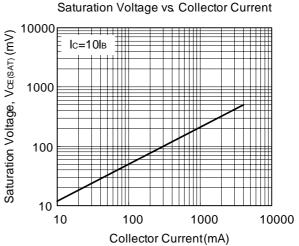
PARAMETER	SYMBOL	TEST CONDITIONS	MIN	TYP	MAX	UNIT
Collector-Base Breakdown Voltage	BV_CBO	I _C =1mA	60			V
Collector-Emitter Breakdown Voltage	BV _{CEO}	I _C =10mA	60			V
Emitter-Base Breakdown Voltage	BV_{EBO}	I _E =100uA	5			V
Collector Cut-Off Current	I _{CBO}	$V_{CB}=20V$, $I_{E}=0$			0.1	mA
Emitter Cut-Off Current	I _{EBO}	$V_{EB}=4V$, $I_{C}=0$			1.0	mA
Collector-Emitter Saturation Voltage	V _{CE(SAT)}	I _C =2A, I _B =0.2A			1.0	V
Base-Emitter On voltage	$V_{BE(ON)}$	V _{CE} =2V, I _C =1A			1.5	V
DC Current Gain	h	I _C =1A, V _{CE} =2V	40		320	
DC Current Gain		I _C =0.1A,V _{CE} =2V	40			

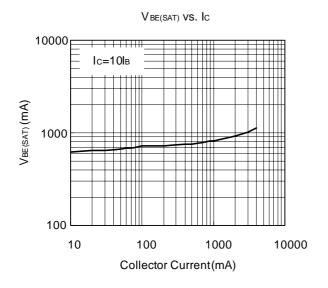
CLASSIFICATION ON h_{FE}

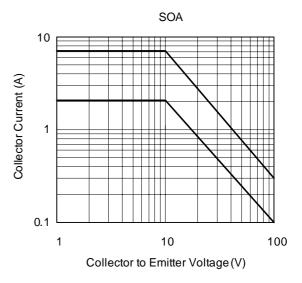
RANK	С	D	Е	F
RANGE	40-80	60-120	100-200	160-320

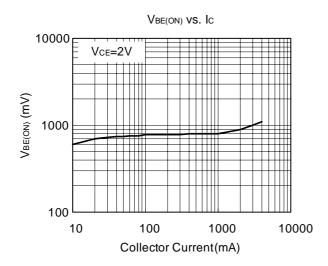
TYPICAL CHARACTERISTICS











UTC assumes no responsibility for equipment failures that result from using products at values that exceed, even momentarily, rated values (such as maximum ratings, operating condition ranges, or other parameters) listed in products specifications of any and all UTC products described or contained herein. UTC products are not designed for use in life support appliances, devices or systems where malfunction of these products can be reasonably expected to result in personal injury. Reproduction in whole or in part is prohibited without the prior written consent of the copyright owner. The information presented in this document does not form part of any quotation or contract, is believed to be accurate and reliable and may be changed without notice.

