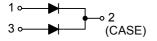
MBR1060C

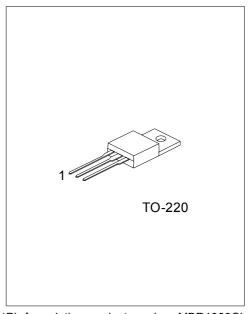
SCHOTTKY BARRIER RECTIFIER DIODES

■ FEATURES

- * Schottky Barrier Chip
- * Guard Ring Die Construction for Transient Protection
- * Low Power Loss, High Efficiency
- * High Surge Capability
- * High Current Capability and Low Forward Voltage Drop
- * For Use in Low Voltage, High Frequency Inverters, Free Wheeling, and Polarity Protection Applications

■ SYMBOL



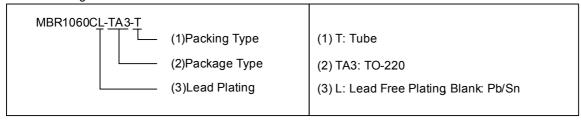


*Pb-free plating product number: MBR1060CL

ORDERING INFORMATION

Order Number		Dookogo	Pin Assignment			Dooking
Normal	Lead Free Plating	Package	1	2	3	Packing
MBR1060C-TA3-T	MBR1060CL-TA3-T	TO-220	Α	K	Α	Tube

Note: Pin Assignment: A: Anode K: Cathode



<u>www.unisonic.com.tw</u> 1 of 1

MBR1060C DIODE

■ ELECTRICAL CHARACTERISTICS RATINGS (Ta=25 , unless otherwise specified)

PARAMET	SYMBOL	RATINGS	UNIT	
Maximum Repetitive Peak Reverse Voltage		V_{RRM}	60	V
Maximum DC Blocking Voltage		V_R	60	V
Working Peak Reverse Voltage		V_{RWM}	60	V
Maximum PMS Reverse Voltage		V _{R(RMS)}	42	V
Average Forward Rectified Output Current (Note 1)(T _C =105)		l _{out}	10	А
Non-Repetitive Peak Forward Surge Current 8.3ms Single Half-Sine-Wave		I _{FSM}	125	А
Repetitive Peak Reverse Surge Cu	I _{RRM}	1.0	Α	
Forward Voltage Drop	I _F =5.0A, T _C =125		0.70	V
	I _F =5.0A, T _C =25	V_{FM}	0.80	V
	I _F =10A, T _C =25		0.95	V
Peak Reverse Current	T _C = 25		0.1	mA
at Rated DC Blocking Voltage	T _C =125	I _{RM}	15	mA
Typical Junction Capacitance (Note 2)		CJ	150	pF
Operating Temperature		TJ	-65 ~ +150	
Storage Temperature		T _{STG}	-65 ~ + 150	

Notes: 1. Thermal resistance junction to case mounted heat sink.

UTC assumes no responsibility for equipment failures that result from using products at values that exceed, even momentarily, rated values (such as maximum ratings, operating condition ranges, or other parameters) listed in products specifications of any and all UTC products described or contained herein. UTC products are not designed for use in life support appliances, devices or systems where malfunction of these products can be reasonably expected to result in personal injury. Reproduction in whole or in part is prohibited without the prior written consent of the copyright owner. The information presented in this document does not form part of any quotation or contract, is believed to be accurate and reliable and may be changed without notice.

^{2.} Measured at 1.0MHz and applied reverse voltage of 4.0V DC.