



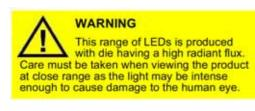
MEGA BRIGHT LED BTL-32BLC-XX-X

Product Features

- Ultra Bright Blue Color
- High Light Output
- 3mm Diameter Circular Package
- Water Clear Lens
- Highly Reliable
- IC Compatible
- Leads without Stand Off

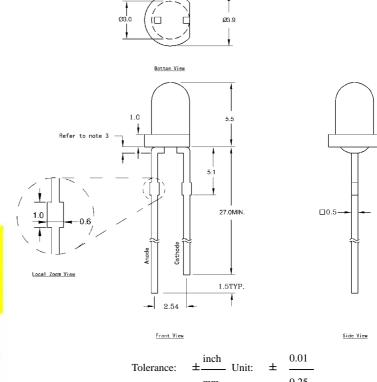
Applications

- Automotive
- Front Panel Indicator
- Special Lighting
- General Purpose LEDs



Note: Industry standard procedures regarding static must be observed when handling this product.

Package Dimension



Optical and Electrical Characteristics at Ta=25°C

Parameter	Symbol	Minimum	Typical	Maximum	Units	Conditions
Luminous Intensity	I _v	_	1200	_	mcd	I _F = 20mA (Note 1)
Viewing Angle	2θ ½	_	30	_	deg	I _F = 20mA
Dominant Wavelength	$\lambda_{ m D}$	460	465	475	nm	I _F = 20mA (Note 2)
DC Forward Voltage	V _F	2.8	3.5	4.0	V	I _F = 20mA
DC Reverse Current	I _R	0	_	10	μΑ	V _R =5V

Notes:

- Light intensity measures the light sensing response standard using chromatic meter. Refer to the CIE eye-response curve set by International Lighting committee. Tolerance of minimum and maximum intensity = ± 15%
- 2. Wavelength range can be selected from the bin selection table. Tolerance of minimum and maximum = ± 2nm
- 3. These products are sensitive to static electricity and care must be fully taken when handling products



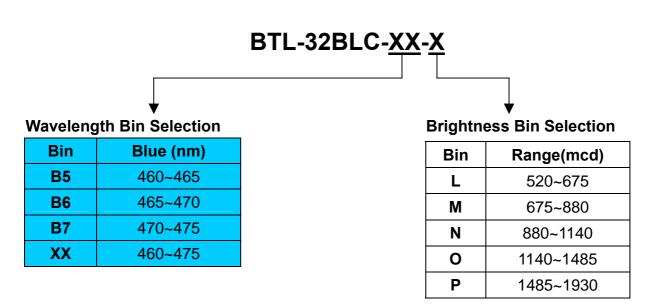


MEGA BRIGHT LED BTL-32BLC-XX-X

Absolute Maximum Ratings at T_a=25°C

Symbol	Parameter	Max.	Unit	
P _D	Power Rating	100	mW	
V_{R}	Reverse Voltage (I _R =10μA)	5	V	
I _F	Continuous Forward Current	30	mA	
I _{FP}	Peak Forward Current (0.1 duty cycle @ 1kHz)	100	mA	
T_{opr}	Operating Temperature Range	-35 ~ + 80	°C	
T _{stg}	Storage Temperature Range	-40 ~ + 100	°C	
Lead Soldering Temperature [1.6mm (0.063inch) from body]		260℃ - max 5 seconds		

Wavelength and Brightness Selection



Packaging Options

Standard: 1000 pc bulk pack

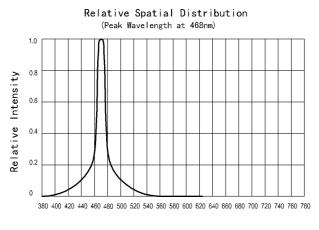
Optional: Tape and Reel (Please specify when order)



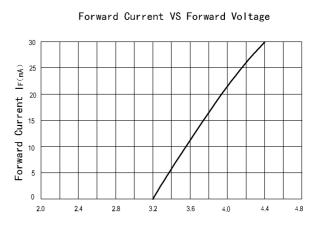


MEGA BRIGHT LED BTL-32BLC-XX-X

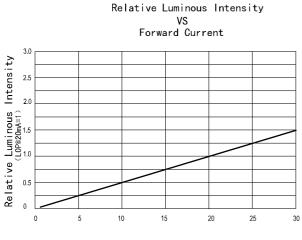
Typical Electro-Optical Characteristics Curves at T_a=25°C



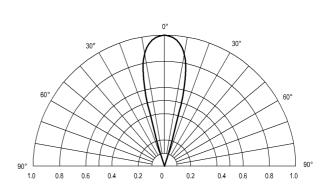
Wavelength $\lambda P(nm)$



Forward Voltage VF(V)



Forward Current IF(mA)



Spatial Distribution

Relative Brightness(LOP@MAX.=1)

BT-Rev. 1.0a Specifications are subject to change without notice. Copyright © 2003 Brilliance Technologies Co., Ltd. All rights reserved.