



# Very Low Phase Noise 300MHz ÷10/11

Supersedes February 1992 edition

DS3230 - 3.1 April 1994

The SP8401 is a very low phase noise variable modulus divider. Special circuit techniques have been used to reduce the phase noise considerably below that produced by standard dividers. The modulus control input is CMOS or TTL compatible.

The SP8401 is packaged in a 28 pin plastic SO package to be compatible with the SP8400 and SP8402 devices.

### **FEATURES**

- Very low Phase Noise (Typically -160dBc/Hz at 1kHz offset)
- Supply Voltage 5V

## **ABSOLUTE MAXIMUM RATINGS**

Supply Voltage 6.5V
Output Current 20mA
Storage Temperature Range -55°C to +125°C
Maximum Clock Input Voltage 2.5V p-p

#### 28 N/C N/C N/C ш 27 ш N/C N/C = Ь 3 26 N/C 25 D N/C GND = 24 🗖 N/C þ CLOCK INPUT . 23 N/C ъ CLOCK INPUT -22 N/C CLOCK INPUT . 21 OUTPUT **CLOCK INPUT** ш 20 \_ OUTPUT Ш GND 10 19 N/C v<sub>cc+5</sub>v □ 11 18 Н V<sub>CC</sub> +5V 12 17 ₽ N/C N/C = ⊞ N/C MODULUS CONTROL ъ N/C **MP28**

Fig.1 Pin connections - top view

## **ORDERING INFORMATION**

SP8401 KG MPES(Commercial Grade)

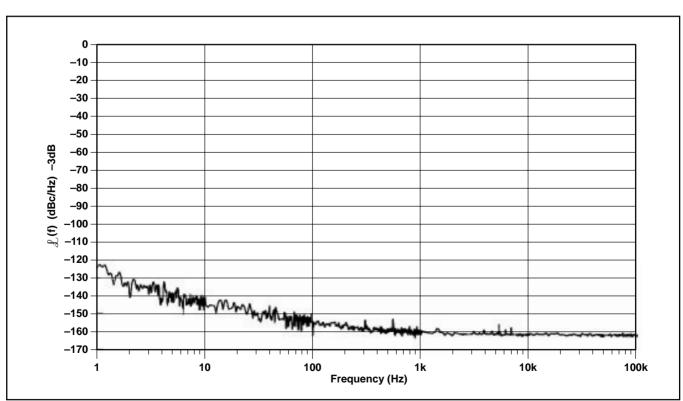


Fig.2 Typical single sideband phase noise measured at 300MHz

# **ELECTRICAL CHARACTERISTICS**

Guaranteed over: Supply voltage  $V_{CC}$  = +4.75V to +5.25V Temperature  $T_{amb}$  = -10°C to +75°C Tested at +4.75V and +5.25V at  $T_{amb}$  = +25°C

Characteristic	Pin	Value			Units	Conditions	
Characteristic	FIII	Min.	Тур.	Max.		Conditions	
Supply current	4, 11, 12, 18	50	57	64	mA	Output loaded with 300R See Fig.5	
Output voltage swing	20, 21	340	440		mV	p-p @ 330MHz input ÷ 11 mode	
						Output loaded with 300R	
Input sensitivity 50MHz to 300MHz	7, 8			140	mV	RMS Sine wave into 50 Ohms	
				(-4)	dBm	(dBm equivalent) See Fig.3	
Modulus Control Inputs							
Logic high voltage	14	2.2			V	÷ 10 mode	
Low low voltage	14			0.8		÷ 11 mode	
Input current	14			180	μΑ	Modulus control input voltage 5V	
Set up time t <sub>s</sub>	14		4		ns		
Release time t <sub>r</sub>	14		4		ns		

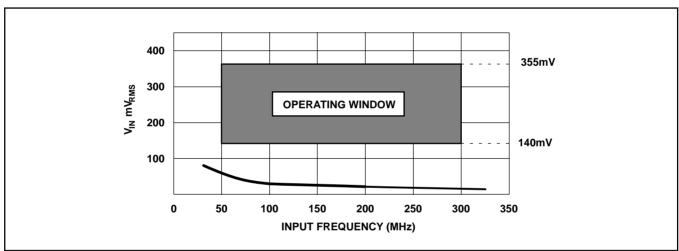


Fig.3 Typical input sensitivity

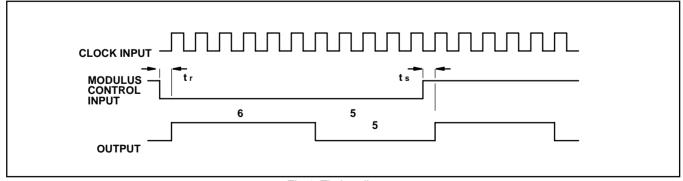


Fig.4 Timing diagram

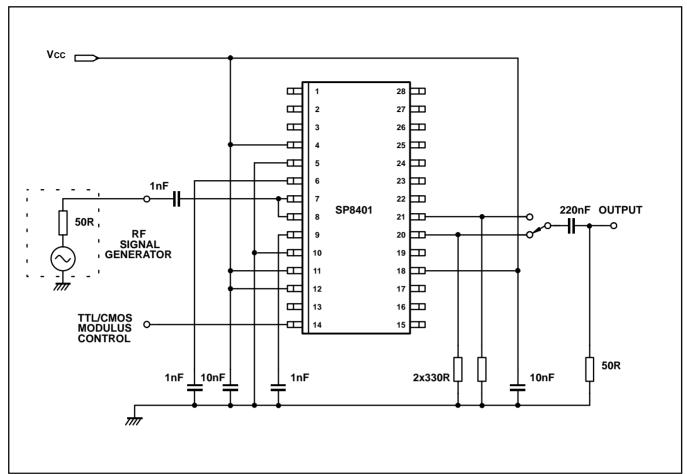
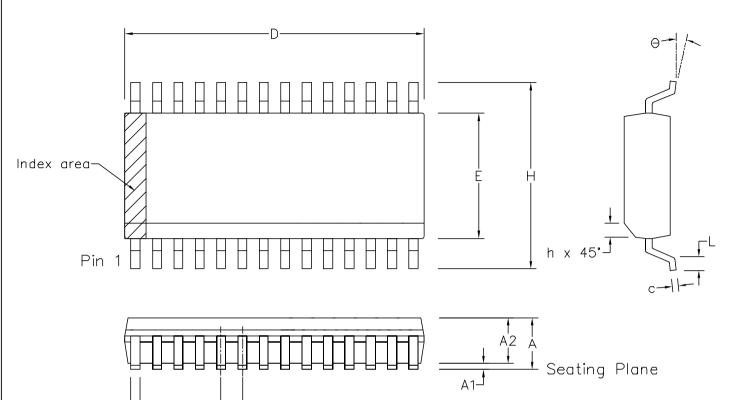


Fig.4 Test circuit



	Contri	ol Dimer	nsions	Altern. Dimensions				
Symbol		millimet			7 (1 ( ) ) 1	S		
- j	MIN	tiki lai a il		MAX		Nominal	MAX	
Α	2.35		2.65		0.093		0.104	
A1	0.10		0.30		0.004		0.012	
A2	2.25		2.35		0.089		0.092	
D	17.70		18.10		0.697		0.713	
Н	10.00		10.65		0.394		0.419	
Ε	7.40		7.60		0.291		0.299	
L	0.40		1.27		0.016		0.050	
е	1	.27 BS0	).		0,050 BSC.			
Ь	0.33		0.51		0.013		0.020	
С	0.23		0.32		0.009		0.013	
$\Theta$	0°		8°		0°		8"	
h	0.25		0.75		0.010		0.029	
	Pin features							
N	28							
Conforms to JEDEC MS-013AE Iss. C								

# Notes:

- 1. The chamfer on the body is optional. If it not present, a visual index feature, e.g. a dot, must be located within the cross—hatched area.
- 2. Controlling dimension are in millimeters.

- 3. Dimension D do not include mould flash, protusion or gate burrs. These shall not exceed 0.006" per side.
  4. Dimension E1 do not include inter—lead flash or protusion. These shall not exceed 0.010" per side.
  5. Dimension b does not include dambar protusion/intrusion. Allowable dambar protusion shall be 0.004" total in excess of b dimension.

				ORIGINATING SITE: SWINDON		
ISSUE	1	2				Title: Package Outline Drawing for 28 Ids SOIC(W)-0.300" Body Width (MP)
ACN	006746	201943			SEMICONDUCTOR	28 Ids SOIC(W)—0.300 Body Width (MP)
DATE	7APR95	27FEB97				Drawing Number
APPROVED						GPD0001/



http://www.mitelsemi.com

World Headquarters - Canada

Tel: +1 (613) 592 2122 Fax: +1 (613) 592 6909

Asia/Pacific

Tel: +65 333 6193 Fax: +65 333 6192 Europe, Middle East, and Africa (EMEA)

Tel: +44 (0) 1793 518528 Fax: +44 (0) 1793 518581

Information relating to products and services furnished herein by Mitel Corporation or its subsidiaries (collectively "Mitel") is believed to be reliable. However, Mitel assumes no liability for errors that may appear in this publication, or for liability otherwise arising from the application or use of any such information, product or service or for any infringement of patents or other intellectual property rights owned by third parties which may result from such application or use. Neither the supply of such information or purchase of product or service conveys any license, either express or implied, under patents or other intellectual property rights owned by Mitel or licensed from third parties by Mitel, whatsoever. Purchasers of products are also hereby notified that the use of product in certain ways or in combination with Mitel, or non-Mitel furnished goods or services may infringe patents or other intellectual property rights owned by Mitel.

This publication is issued to provide information only and (unless agreed by Mitel in writing) may not be used, applied or reproduced for any purpose nor form part of any order or contract nor to be regarded as a representation relating to the products or services concerned. The products, their specifications, services and other information appearing in this publication are subject to change by Mitel without notice. No warranty or guarantee express or implied is made regarding the capability, performance or suitability of any product or service. Information concerning possible methods of use is provided as a guide only and does not constitute any guarantee that such methods of use will be satisfactory in a specific piece of equipment. It is the user's responsibility to fully determine the performance and suitability of any equipment using such information and to ensure that any publication or data used is up to date and has not been superseded. Manufacturing does not necessarily include testing of all functions or parameters. These products are not suitable for use in any medical products whose failure to perform may result in significant injury or death to the user. All products and materials are sold and services provided subject to Mitel's conditions of sale which are available on request.

M Mitel (design) and ST-BUS are registered trademarks of MITEL Corporation Mitel Semiconductor is an ISO 9001 Registered Company Copyright 1999 MITEL Corporation All Rights Reserved Printed in CANADA

**North America** 

Tel: +1 (770) 486 0194

Fax: +1 (770) 631 8213